# **EANCOM® 2002 S3**

# **REQOTE**

# Request for quote message

# Edition 2016 Upd. 2021

Introduction	. 2
Message Structure Chart	. 3
Branching Diagram	. 5
Segments Description	12
Example(s)	34
	Introduction

EANCOM® 2002 S3 Part II The Messages

**REQOTE** Request for quote message

## 1. Introduction

#### **Status**

MESSAGE TYPE : REQOTE

REFERENCE DIRECTORY : D.01B

EANCOM® SUBSET VERSION : 004

#### **Definition**

A message which provides potential buyers with the ability to solicit price, delivery schedule, and other conditions from potential sellers of goods or services.

#### **Principles**

The following general principles apply to the EANCOM® Request for Quote message:

- A potential buyer may solicit offers for one or more goods items or services.
- A request for quote may refer to goods items or services related to one or more delivery schedules, calloffs, etc.
- A request for quote for cross border transactions may contain additional information for customs and/or statistical purposes.

© Copyright GS1 - 2 - Edition 2016 Upd. 2021

**REQOTE** Request for quote message

# 2. Message Structure Chart

EANCOM® 2002 S3 Edition 2016 Upd. 2021 Part II
REQOTE Request for quote message



UNA UNE		1 2	C M	1 1	<ul><li>Service string advice</li><li>Interchange header</li></ul>
Req	uest F	or Q	uote	Heading Sec	<u>etion</u>
UNF	ł	3	М	1	- Message header
BGN	1	4	M	1	- Beginning of message
DTM	1	5	M	35	- Date/time/period
FTX		6	С	99	- Free text
SG1			С	9999	- RFF-DTM
RFF		7	M	1	- Reference
LDTM	1	8	С	5	<ul> <li>Date/time/period</li> </ul>
SG4			С	5	- CUX-DTM
CUX	(	9	M	1	- Currencies
LDTM	1	10	С	5	<ul> <li>Date/time/period</li> </ul>
SG5			С	10	- PAT-DTM
PAT	Χ	11	M	1	<ul> <li>Payment terms basis</li> </ul>
LDTM	1	12	С	5	- Date/time/period
SG6	i		С	10	- TOD-LOC
TOD	)	13	M	1	- Terms of delivery or transport
LLOC	;	14	С	2	- Place/location identification
SG1	1		С	99	- NAD-SG12-SG14
NAD	)	15	M	1	<ul> <li>Name and address</li> </ul>
SG1	2		С	99	- RFF
LRFF		16	M	1	- Reference
SG1	4		С	5	- CTA-COM
CTA		17	М	1	<ul> <li>Contact information</li> </ul>
COV	/	18	С	5	<ul> <li>Communication contact</li> </ul>
SG1	5		С	10	- TDT

#### **Request For Quote Detail Section**

19 M

\_TDT

Nequest 1 of Quote Detail Section			<u>1011</u>
SG27	M	200000	- LIN-PIA-IMD-MEA-QTY-ALI-DTM-FTX-SG29-SG31-SG32-SG33-SG3
LIN	20 M	1	- Line item
PIA	21 C	25	- Additional product id
IMD	22 C	99	- Item description
MEA	23 C	5	- Measurements
QTY	24 C	99	- Quantity
ALI	25 C	5	- Additional information
DTM	26 C	35	- Date/time/period
FTX	27 C	99	- Free text
SG29	С	100	- MOA
MOA	28 M	1	- Monetary amount
SG31	С	99	- PRI
PRI	29 M	1	- Price details
SG32	С	9999	- RFF-DTM
RFF	30 M	1	- Reference
LDTM	31 C	5	- Date/time/period
SG33 +	+ C	999	- LOC-QTY-DTM
LOC +	+ 32 M	1	- Place/location identification
QTY +	+ 33 C	1	- Quantity
DTM -	+ 34 C	5	- Date/time/period
SG34	С	10	- TAX
LTAX	35 M	1	- Duty/tax/fee details
SG39	С	99	- PAC
PAC	36 M	1	- Package

- Details of transport

**REQOTE** Request for quote message

# 2. Message Structure Chart

EANCOM® 2002 S3 Edition 2016 Upd. 2021 Part II
REQOTE Request for quote message

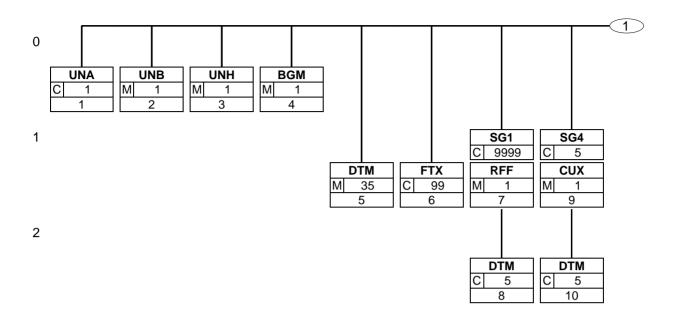


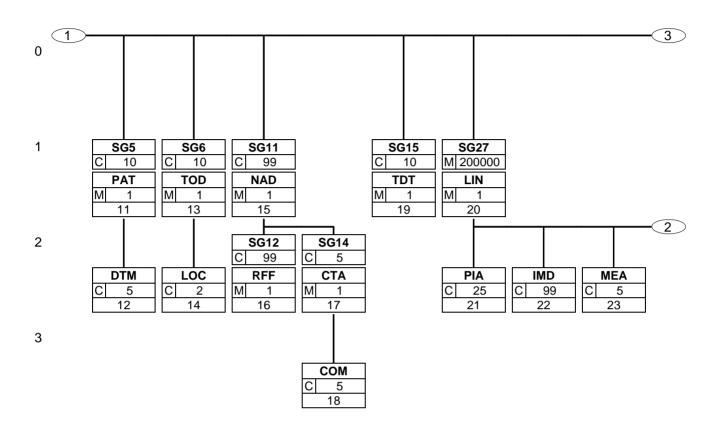
SG46	С	99	- ALC-SG47-SG48-SG49-SG50-SG51
ALC	37 M	1	<ul> <li>Allowance or charge</li> </ul>
SG47	С	1	- QTY-RNG
QTY	38 M	1	- Quantity
LRNG	39 C	1	- Range details
SG48	С	1	- PCD-RNG
PCD	40 M	1	<ul> <li>Percentage details</li> </ul>
LRNG	41 C	1	- Range details
SG49	С	2	- MOA-RNG
MOA	42 M	1	<ul> <li>Monetary amount</li> </ul>
LRNG	43 C	1	- Range details
SG50	С	1	- RTE-RNG
RTE	44 M	1	- Rate details
LRNG	45 C	1	- Range details
SG51	С	5	- TAX-MOA
TAX	46 M	1	<ul> <li>Duty/tax/fee details</li> </ul>
ШМОА	47 C	1	- Monetary amount
SG52	С	10	- TDT
LTDT	48 M	1	<ul> <li>Details of transport</li> </ul>
SG54	С	100	- SCC-SG55
SCC	49 M	1	<ul> <li>Scheduling conditions</li> </ul>
SG55	С	10	- QTY-DTM
QTY	50 M	1	- Quantity
ШDТМ	51 C	5	<ul> <li>Date/time/period</li> </ul>

# **Request For Quote Summary Section**

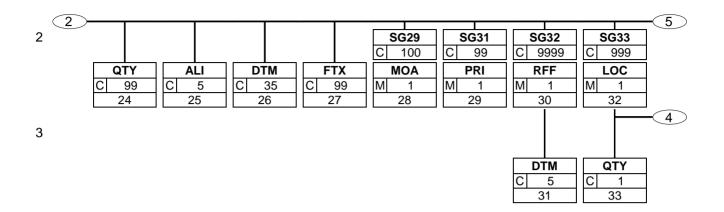
UNS	52 M	1	- Section control
MOA	53 C	15	<ul> <li>Monetary amount</li> </ul>
CNT	54 C	10	<ul> <li>Control total</li> </ul>
UNT	55 M	1	<ul> <li>Message trailer</li> </ul>
UNZ	56 M	1	- Interchange trailer

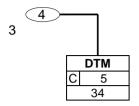
© Copyright GS1 - 4 - Edition 2016 Upd. 2021

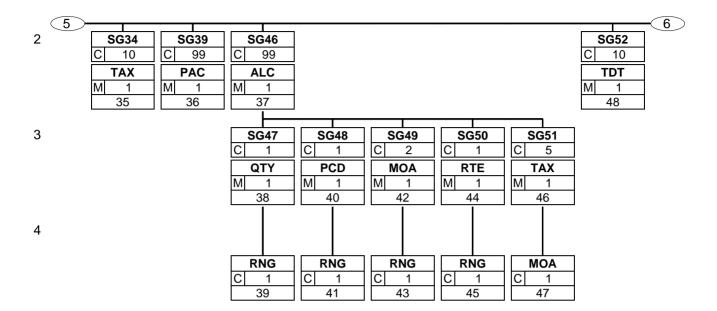


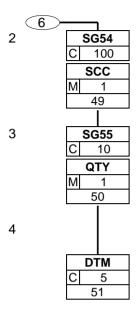


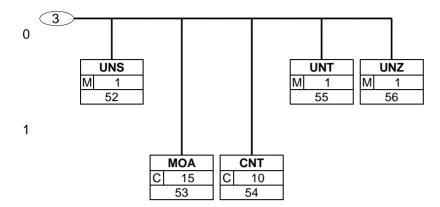
**REQOTE** Request for quote message











UNA - C 1 - Service string advice

The service string advice shall begin with the upper case characters UNA immediately followed by six characters in the order shown below. The same character shall not be used in more than one position of the UNA.

UNB - M 1 - Interchange header

This segment is used to envelope the interchange, as well as to identify both, the party to whom the interchange is sent and the party who has sent the interchange. The principle of the UNB segment is the same as a physical envelope which covers one or more letters or documents, and which details, both the address where delivery is to take place and the address from where the envelope has come.

#### **Request For Quote Heading Section**

UNH - M 1 - Message header

This message is used to head, identify and specify a message.

BGM - M 1 - Beginning of message

This segment is used to indicate the type and function of a message and to transmit the identifying number.

DTM - M 35 - Date/time/period

This segment is used to specify the date of the request for quote.

FTX - C 99 - Free text

This segment is used to provide any free text information related to the complete request for quote.

**SG1** - C 9999 - **RFF-DTM** 

A group of segments for giving references and where necessary, their dates, relating to the whole message, e.g. contract number, import/export license number, reservation number.

RFF - M 1 - Reference

This segment is used to provide or request references which relate to the complete request for quotes message, for example, contract numbers, price list numbers, etc. The references given at this point are valid for the whole document unless superseded by references at line level when the same qualifier is used.

DTM - C 5 - Date/time/period

This segment is used to specify dates relating to the references given in the previous RFF segment.

**SG4** - C 5 - **CUX-DTM** 

A group of segments specifying the currencies and related dates/times/period valid for the whole request for quotation.

CUX - M 1 - Currencies

This segment is used to specify the currency information relevant to the complete request for quote message.

DTM - C 5 - Date/time/period

This segment is used to specify dates related to the rate of exchange.

**SG5** - C 10 - **PAT-DTM** 

A group of segments specifying the terms of payment applicable for the whole order.

PAT - M 1 - Payment terms basis

This segment is used to request information regarding the payment terms which apply to the complete Request for Quote.

DTM - C 5 - Date/time/period

This segment is used to specify any dates associated with the payment terms.

<b>SG6</b> - C 10	- TOD-LOC
	A group of segments indicating the terms of delivery for the whole order.
TOD - M 1	- Terms of delivery or transport
	This segment is used to request information regarding the terms of delivery for the Request for Quote.
LOC - C 2	- Place/location identification
	This segment is used to specify the location to which the terms of delivery apply.
<b>SG11</b> - C 99	- NAD-SG12-SG14
NAD - M 1	A group of segments identifying the parties with associated information Name and address
	This segment is used to identify the trading partners involved in the Request for Quote process. Identification of the buyer and supplier of goods and services is mandatory in the Request for Quote using DE's 3035 and C082. Additionally, the delivery party may be specified if different from the buyer.
<b>SG12</b> - C 99	- RFF
RFF - M 1	A group of segments giving references only relevant to the specified party rather than the whole message.  - Reference
	This segment is used to specify references related to the party identified in the previous NAD segment.
<b>SG14</b> - C 5	- CTA-COM
CTA - M 1	A group of segments giving contact details of the specific person or department within the party identified in the NAD segment.  - Contact information
CIA - WI I	This segment is used to identify the contact department and/or person within the party specified in the NAD segment.
COM - C 5	- Communication contact
	This segment identifies the communications number, and type of communications, for the person or department identified in the previous CTA segment.
<b>SG15</b> - C 10	- TDT
	A group of segments identifying the mode and means of transport relating to the whole order.
TDT - M 1	- Details of transport
	This segment is used to request information on the means of transport which will be used to deliver the products for the entire message.

#### **Request For Quote Detail Section**

Request For Quote	Detail Section
<b>SG27</b> - M 200000	- LIN-PIA-IMD-MEA-QTY-ALI-DTM-FTX-SG29-SG31-SG32-SG33-SG34-SG39- SG46-SG52-SG54
LIN - M 1	A group of segments providing details of the individual requested items. There must be at least one occurrence of Segment group 27 within an request for quote. This Segment group may be repeated to give subline details.  - Line item
	This segment is used to identify the line item for which a request for quote is being made.
PIA - C 25	- Additional product id
	This segment is used to specify additional or substitutional item identification codes such as a buyer's or seller's item number.

© Copyright GS1 - 13 - Edition 2016 Upd. 2021

<u> </u>	
IMD - C 99	- Item description
	This segment is used to describe the current line item.
MEA - C 5	- Measurements
	This segment is used to indicate measurements or limitations of the current line item.
QTY - C 99	- Quantity
	This segment is used to indicate quantities related to the current line item.
ALI - C 5	- Additional information
	This segment is used to indicate special conditions or the country of origin of the current line item.
DTM - C 35	- Date/time/period
	This segment is used to request information on dates relating to the current line item such as availability dates, manufacturing dates, or lead times.
FTX - C 99	- Free text
	This segment is used to provide any free text information related to the current line item.
<b>SG29</b> - C 100	- MOA
	A group of segments to allow request of cost breakdown information such as tooling cost, material or overhead cost.
MOA - M 1	- Monetary amount
	This segment is used to indicate net amounts for the line item for which a quote is requested.
<b>SG31</b> - C 99	- PRI
	A group of segments identifying the relevant pricing information for the goods or services ordered.
PRI - M 1	- Price details
••••	This segment is used to specify pricing information relevant to the current line item.
<b>SG32</b> - C 9999	- RFF-DTM
RFF - M 1	A group of segments giving references and where necessary, their dates, relating to the line item.  - Reference
IXI - IVI I	This segment is used to provide or request references which are applicable to the
	current line item only.
DTM - C 5	- Date/time/period
	This segment is used to request information on dates and times associated with the previous RFF segment.
<b>SG33</b> - C 999	- LOC-QTY-DTM
	A group of segments specifying destination and quantity details for consignments involving multidestination deliveries.
LOC - M 1	- Place/location identification
	This segment is used to identify the location of delivery for a split delivery order.
QTY - C 1	- Quantity
	This segment is used to indicate the delivery quantity for the delivery location specified in the previous LOC segment. The total of all quantities specified in segment group 33 for the line, must equal the value for the total quantity detailed in the QTY segment at line level.
DTM - C 5	- Date/time/period
	This segment is used to indicate the date, time or period on which the split delivery will take place to the location identified in the LOC segment.

	10.00000
<b>SG34</b> - C 10	- TAX
TAX - M 1	A group of segments specifying tax related information Duty/tax/fee details
	This segment is used to request information on the type and rate of tax that is applicable for the current line item.
<b>SG39</b> - C 99	- PAC
PAC - M 1	A group of segments identifying the packaging for goods referenced in the line item Package
	This segment is used to request information on the type of packaging being used for the current line item.
<b>SG46</b> - C 99	- ALC-SG47-SG48-SG49-SG50-SG51
	A group of segments specifying allowances and charges for the line items.
ALC - M 1	- Allowance or charge
	This segment is used to request information on allowances or charges which are applicable to the current line item.
<b>SG47</b> - C 1	- QTY-RNG
	A group of segments specifying the quantity of the allowance or charge with its measure unit specifier. A range to which the allowance or charge applies may be specified e.g. An allowance of a free quantity of 20 pieces may be specified if the goods quantity is greater than 1000 pieces.
QTY - M 1	- Quantity
	This segment is used to specify quantity allowances or charges information for the current line item.
RNG - C 1	- Range details
	This segment is used to indicate ranges which must be satisfied before which the quantity allowance or charge becomes effective.
<b>SG48</b> - C 1	- PCD-RNG
	A group of segments specifying the percentage for the allowance or charge, e.g. The allowance/charge amount is calculated as 5% of the goods value or a price reduction of 5% may be specified if the goods quantity is within the range 5 tons to 10 tons.
PCD - M 1	- Percentage details
	This segment is used to specify percentage allowances or charges information for the current line item.
RNG - C 1	- Range details
	This segment is used to indicate ranges which must be satisfied before which the percentage allowance or charge becomes effective.
<b>SG49</b> - C 2	- MOA-RNG
MOA - M 1	A group of segments specifying a monetary amount for an allowance or charge. A range to which the allowance or charge applies can be specified, e.g. an allowance of EUR 5000 may be specified if goods value is greater than EUR 100000.  - Monetary amount
	This segment is used to specify monetary value allowances or charges information for the current line item.
RNG - C 1	- Range details
	This segment is used to indicate ranges which must be satisfied before which the monetary allowance or charge becomes effective.
<b>SG50</b> - C 1	- RTE-RNG

© Copyright GS1 - 15 - Edition 2016 Upd. 2021

A group of segments specifying the rate per unit and basis to which the allowance or charge applies, e.g. The allowance/charge amount is EUR 3 per 10 tons.

RTE - M 1	- Rate details
	This segment is used to specify rate allowances or charges for the line item being quoted.
RNG - C 1	- Range details
	This segment is used to indicate ranges which must be satisfied before which the rate allowance or charge becomes effective.
<b>SG51</b> - C 5	- TAX-MOA
TAX - M 1	A group of segments specifying tax related information for the allowance or charge Duty/tax/fee details
	This segment is used to indicate any taxes which may be applicable against the allowances and/or charges information specified in the ALC segment group.
MOA - C 1	- Monetary amount
	This segment is used to specify in monetary terms the amount of tax due for the allowances or charges for the current line item.
<b>SG52</b> - C 10	- TDT
	A group of segments identifying the mode and means of transport, relating to the line item, where this is different to or not specified within the heading section.
TDT - M 1	- Details of transport
	This segment is used to request information on the means of transport which will be used to deliver the current line item.
<b>SG54</b> - C 100	- SCC-SG55
	A group of segments specifying requested delivery schedules relating to quantities, frequencies, and dates, required for the line item, where this is different to or not specified within the heading section.
SCC - M 1	- Scheduling conditions
	This segment is used to request information on delivery schedules for the current line item.
<b>SG55</b> - C 10	- QTY-DTM
	A group of segments to specify the scheduled quantities, date/time details of the schedule and where required the reference of the schedule.
QTY - M 1	- Quantity
	This segment is used to request information on quantities for the current delivery schedule.
DTM - C 5	- Date/time/period
	This segment is used to indicate dates related to the quantities in the delivery schedule.
Request For Quote	Summary Section

#### Request For Quote Summary Section

UNS - M 1	- Section control
	This segment is used to separate the detail and summary sections of the request for quote message.
MOA - C 15	- Monetary amount
	This segment is used to indicate total monetary amounts applicable to the complete request for quote, e.g. total value allowance and charges, total taxable amount, etc.
CNT - C 10	- Control total
	This segment is used to provide message control totals.
UNT - M 1	- Message trailer
	This segment is a mandatory UN/EDIFACT segment. It must always be the last segment in the message.

**REQOTE** Request for quote message

# 4. Segments Description

UNZ - M 1 - Interchange trailer

This segment is used to provide the trailer of an interchange.

© Copyright GS1 - 17 - Edition 2016 Upd. 2021

The Messages

#### 5. Segments Layout

This section describes each segment used in the EANCOM® Request for quote message. The original EDIFACT segment layout is listed. The appropriate comments relevant to the EANCOM® subset are indicated.

#### Notes:

- The segments are presented in the seguence in which they appear in the message. The segment or segment 1. group tag is followed by the (M)andatory / (C)onditional indicator, the maximum number of occurrences and the segment description.
- Reading from left to right, in column one, the data element tags and descriptions are shown, followed by in 2. the second column the EDIFACT status (M or C), the field format, and the picture of the data elements. These first pieces of information constitute the original EDIFACT segment layout.

Following the EDIFACT information, EANCOM® specific information is provided in the third, fourth, and fifth columns. In the third column a status indicator for the use of (C)onditional EDIFACT data elements (see 2.1 through 2.3 below), in the fourth column the restricted indicator (see point 3 on the following page), and in the fifth column notes and code values used for specific data elements in the message.

- 2.1 (M)andatory data elements in EDIFACT segments retain their status in EANCOM®.
- 2.2 Additionally, there are five types of status for data elements with a (C)onditional EDIFACT status, whether for simple, component or composite data elements. These are listed below and can be identified when relevant by the following abbreviations:

-,		
- REQUIRED	R	Indicates that the entity is required and must be sent.
- ADVISED	Α	Indicates that the entity is advised or recommended.
- DEPENDENT	D	Indicates that the entity must be sent in certain conditions, as defined by the relevant explanatory note.

- OPTIONAL Indicates that the entity is optional and may be sent at the discretion of the user.
- NOT USED Indicates that the entity is not used and should be omitted. Ν
- If a composite is flagged as N, NOT USED, all data elements within that composite will have blank status 2.3 indicators assigned to them.
- 3. Status indicators detailed in the fourth column which directly relate to the code values detailed in the fifth column may have two values:
  - RESTRICTED A data element marked with an asterisk (\*) in the fourth column indicates that the listed codes in column five are the only codes available for use with this data element, in this segment, in this message.
    - OPEN All data elements where coded representation of data is possible and a restricted set of code values is not indicated are open (no asterisk in fourth column). The available codes are listed in the EANCOM® Data Elements and Code Sets Directory. Code values may be given as examples or there may be a note on the format or type of code to be used.
- Different colours are used for the code values in the segment details: restricted codes are in red and open codes in blue.

© Copyright GS1 Edition 2016 Upd. 2021 - 18 -

**REQOTE** Request for quote message

#### **5. Segments Layout**

Segment number: 1

UNA	- C	1 - Service string advice
Function:		

Function:

To define the characters selected for use as delimiters and indicators in the rest of the interchange that follows.

		EDIFACT	GS1	*	Description
UNA1	Component data element separator	M an1	M	*	Used as a separator between component data elements contained within a composite data element (default value: ":")
UNA2	Data element separator	M an1	M	*	Used to separate two simple or composite data elements (default value: "+")
UNA3	Decimal notation	M an1	M	*	Used to indicate the character used for decimal notation (default value:".")
UNA4	Release indicator	M an1	M	*	Used to restore any service character to its original specification (value: "?").
UNA5	Reserved for future use	M an1	M	*	(default value: space )
UNA6	Segment terminator	M an1	М	*	Used to indicate the end of segment data (default value: " ' ")

#### Segment Notes:

The service string advice shall begin with the upper case characters UNA immediately followed by six characters in the order shown below. The same character shall not be used in more than one position of the UNA.

This segment is used to inform the receiver of the interchange that a set of service string characters which are different to the default characters are being used.

When using the default set of service characters, the UNA segment need not be sent. If it is sent, it must immediately precede the UNB segment and contain the four service string characters (positions UNA1, UNA2, UNA4 and UNA6) selected by the interchange sender.

Regardless of whether or not all of the service string characters are being changed every data element within this segment must be filled, (i.e., if some default values are being used with user defined ones, both the default and user defined values must be specified).

When expressing the service string characters in the UNA segment, it is not necessary to include any element

The use of the UNA segment is required when using a character set other than level A. UNA:+.? '

© Copyright GS1 Edition 2016 Upd. 2021 - 19 -

## **5. Segments Layout**

Segment number: 2

UNB	- M	1 - Interchange header	
Function:			
To start, i	dentify and	specify an interchange.	

		EDIFACT	GS1	*	Description
S001	SYNTAX IDENTIFIER	М	М		See Part I chapter 5.2.7 and segment notes.
0001	Syntax identifier	M a4	M	*	UNOA = UN/ECE level A UNOB = UN/ECE level B UNOC = UN/ECE level C UNOD = UN/ECE level D UNOE = UN/ECE level E UNOF = UN/ECE level F
0002	Syntax version number	M n1	M	*	3 = Version 3
S002	INTERCHANGE SENDER	М	M		
0004	Sender identification	M an35	M		GLN (n13)
0007	Partner identification code qualifier	C an4	R	*	14 = GS1
8000	Address for reverse routing	C an14	0		
S003	INTERCHANGE RECIPIENT	М	M		
0010	Recipient identification	M an35	M		GLN (n13)
0007	Partner identification code qualifier	C an4	R	*	14 = GS1
0014	Routing address	C an14	0		
S004	DATE/TIME OF PREPARATION	M	M		
0017	Date of preparation	M n6	M		YYMMDD
0019	Time of preparation	M n4	M		ННММ
0020	Interchange control reference	M an14	M		Unique reference identifying the interchange. Created by the interchange sender.
S005	RECIPIENT'S REFERENCE, PASSWORD	С	0		
0022	Recipient's reference/ password	M an14	M		
0025	Recipient's reference/ password qualifier	C an2	0		
0026	Application reference	C an14	0		Message identification if the interchange contains only one type of message.
0029	Processing priority code	C a1	0		A = Highest priority
0031	Acknowledgement request	C n1	0		1 = Requested
0032	Communications agreement ID	C an35	0	*	EANCOM
0035	Test indicator	C n1	0		1 = Interchange is a test

# Segment Notes:

This segment is used to envelope the interchange, as well as to identify both, the party to whom the interchange is sent and the party who has sent the interchange. The principle of the UNB segment is the same as a physical envelope which covers one or more letters or documents, and which details, both the address where delivery is to take place and the address from where the envelope has come.

#### **5. Segments Layout**

#### Segment number: 2

due to syntax errors.

S001: The character encoding specified in basic code table of ISO/IEC 646 (7-bit coded character set for information interchange) shall be used for the interchange service string advice (if used) and up to and including the composite data element S001 'Syntax identifier' in the interchange header. The character repertoire used for the characters in an interchange shall be identified from the code value of data element 0001 in S001 'Syntax identifier' in the interchange header. The character repertoire identified does not apply to objects and/or encrypted data.

The default encoding technique for a particular repertoire shall be the encoding technique defined by its associated character set specification.

DE 0001: The recommended (default) character set for use in EANCOM® for international exchanges is character set A (UNOA). Should users wish to use character sets other than A, an agreement on which set to use should be reached on a bilateral basis before communications begin.

DE 0004, 0008, 0010, 0014, 0042 and 0046: Within EANCOM® the use of the Global Location Number (GLN) is recommended for the identification of the interchange sender and recipient.

DE 0008: Identification (e.g. a division) specified by the sender of the interchange, to be included if agreed, by the recipient in response interchanges, to facilitate internal routing.

DE 0042: Sub-level of sender internal identification, when further sub-level identification is required.

DE 0014: The address for routing, provided beforehand by the interchange recipient, is used by the interchange sender to inform the recipient of the internal address, within the latter's systems, to which the interchange should be routed. It is recommended that the GLN be used for this purpose.

DE 0007: Identification (e.g. a division) specified by the recipient of the interchange, to be included if agreed, by the sender in response interchanges, to facilitate internal routing.

DE 0046: Sub-level of recipient internal identification, when further sub-level identification is required.

DE S004: The date and time specified in this composite should be the date and time at which the interchange sender prepared the interchange. This date and time may not necessarily be the same as the date and time of contained messages.

DE 0020: The interchange control reference number is generated by the interchange sender and is used to identify uniquely each interchange. Should the interchange sender wish to re-use interchange control reference numbers, it is recommended that each number be preserved for at least a period of three months before being re-used. In order to guarantee uniqueness, the interchange control reference number should always be linked to the interchange sender's identification (DE 0004).

DE S005: The use of passwords must first be agreed bilaterally by the parties exchanging the interchange. DE 0026: This data element is used to identify the application, on the interchange recipient's system, to which the interchange is directed. This data element may only be used if the interchange contains only one type of message, (e.g. only invoices). The reference used in this data element is assigned by the interchange sender. DE 0031: This data element is used to indicate whether an acknowledgement to the interchange is required. The EANCOM® APERAK or CONTRL message should be used to provide acknowledgement of interchange receipt. In addition, the EANCOM® CONTRL message may be used to indicate when an interchange has been rejected

DE 0032: This data element is used to identify any underlying agreements which control the exchange of data. Within EANCOM®, the identity of such agreements must start with the letters 'EANCOM', the remaining characters within the data element being filled according to bilateral agreements.

UNB+UNOA:3+5412345678908:14+8798765432106:14+020102:1000+12345555+++++EANCOMREF 52'

© Copyright GS1 - 21 - Edition 2016 Upd. 2021

**REQOTE** Request for quote message

# **5. Segments Layout**

Segment number: 3

UNH	- M	1 - Message header
Function:		

To head, identify and specify a message.

		EDIFACT	GS1	*	Description
0062	Message reference number	M an14	M		Senders unique message reference. Sequence number of the messages in the interchange. DE 0062 in the UNT will be exactly the same. Sender generated.
S009	MESSAGE IDENTIFIER	М	M		
0065	Message type	M an6	M	*	REQOTE = Request for quote message
0052	Message version number	M an3	M	*	D = Draft version/UN/EDIFACT Directory
0054	Message release number	M an3	M	*	01B = Release 2001 - B
0051	Controlling agency	M an2	M	*	UN = UN/CEFACT
0057	Association assigned code	C an6	R	*	EAN004 = GS1 version control number (GS1 Permanent Code) Indicates that the message is the EANCOM version 004 of the UNSM Request for Quote.
0068	Common access reference	C an35	N		
S010	STATUS OF THE TRANSFER	С	N		
0070	Sequence of transfers	M n2			
0073	First and last transfer	C a1			

## Segment Notes:

This message is used to head, identify and specify a message.

DE's 0065, 0052, 0054, and 0051: Indicate that the message is a UNSM Request for Quote message based on the D.01B directory under the control of the United Nations.

### Example:

UNH+ME000001+REQOTE:D:01B:UN:EAN004'

© Copyright GS1 - 22 - Edition 2016 Upd. 2021

**REQOTE** Request for quote message

# **5. Segments Layout**

Segment number: 4

BGM	- M	1 - Beginning of message
Function:		
To indicate	e the type	and function of a message and to transmit the identifying number.

		EDIFACT	GS1	*	Description
C002	DOCUMENT/MESSAGE NAME	С	R		
1001	Document name code	C an3	R	*	311 = Request for quote
1131	Code list identification code	C an17	N		
3055	Code list responsible agency code	C an3	N		
1000	Document name	C an35	0		
C106	DOCUMENT/MESSAGE IDENTIFICATION	С	R		
1004	Document identifier	C an35	R		Request for quote number assigned by document sender. For global unique identification of documents Global Document Type Identifier (GDTI) is available.
1056	Version identifier	C an9	N		
1060	Revision identifier	C an6	N		
1225	Message function code	C an3	R	*	7 = Duplicate 9 = Original 31 = Copy 42 = Confirmation via specific means The message function, coded is a critical data element in this segment. It applies to all data indicated in the message. The following definitions apply for the restricted codes: 7 = Duplicate - A re-transmission involving the same parties, on the specific request of the receiver. 9 = Original - An original transmission of a request for quotation. 31 = Copy - A copy of a request for quotation for a third party for information purposes. 42 = Confirmation via specific means - A confirmation of a previous request for quotation sent by means other than EDI, e.g., fax.
4343	Response type code	C an3	D	*	AC = Acknowledge - with detail and change AI = Acknowledge only changes NA = No acknowledgement needed This DE is used if the request for quote issuer wishes to explicitly indicate whether an acknowledgement is required or not.

## Segment Notes:

This segment is used to indicate the type and function of a message and to transmit the identifying number. All other references other than the document number DE 1004 are in the RFF segment.

Example:

BGM+311+RQT709+7'

© Copyright GS1 - 23 - Edition 2016 Upd. 2021

**REQOTE** Request for quote message

# **5. Segments Layout**

Segment number: 5

DTM	- M	35 - Date/time/period
Function:		

To specify date, and/or time, or period.

		EDIFACT	GS1	*	Description
C507	DATE/TIME/PERIOD	М	M		
2005	Date or time or period function code qualifier	M an3	M	*	2 = Delivery date/time, requested 61 = Cancel if not delivered by this date 63 = Delivery date/time, latest 64 = Delivery date/time, earliest 99 = Quotation opening date 137 = Document/message date/time 175 = Advise before date/time 273 = Validity period
2380	Date or time or period value	C an35	R		
2379	Date or time or period format code	C an3	R		102 = CCYYMMDD 718 = CCYYMMDD-CCYYMMDD

#### Segment Notes:

This segment is used to specify the date of the request for quote.

DE 2005: Identification of the 'Document/message date/time' (code value 137) is mandatory in an EANCOM message.

Example:

DTM+137:20020101:102'

© Copyright GS1 - 24 -**Edition 2016 Upd. 2021**  **REQOTE** Request for quote message

#### **5. Segments Layout**

Segment number: 6

**FTX** - C 99 - Free text

Function:

To provide free form or coded text information.

		EDIFACT	GS1	*	Description
4451	Text subject code qualifier	M an3	M		PUR = Purchasing information QUT = Quotation instruction/information ZZZ = Mutually defined
4453	Free text function code	C an3	0	*	1 = Text for subsequent use
C107	TEXT REFERENCE	С	D		Reference to a standard text. This composite is only used when trading partners have agreed to use mutually defined code values.
4441	Free text value code	M an17	M		001 = standard text
1131	Code list identification code	C an17	0		
3055	Code list responsible agency code	C an3	D		91 = Assigned by supplier or supplier's agent 92 = Assigned by buyer or buyer's agent
C108	TEXT LITERAL	С	D		This composite is only used if coded text can not be used.
4440	Free text value	M an512	M		
4440	Free text value	C an512	0		
4440	Free text value	C an512	0		
4440	Free text value	C an512	0		
4440	Free text value	C an512	0		
3453	Language name code	C an3	D		ISO 639 two alpha code This data element is only used when non coded free text has been provided in data element C108.
4447	Free text format code	C an3	N		

### Segment Notes:

This segment is used to provide any free text information related to the complete request for quote. Use of this segment in free form is not recommended since it may inhibit automatic processing of the Request for Quote. Coded references to standard texts is an available functionality which enables automatic processing and reduces transmission and processing overheads. Standard texts should be mutually defined among trading partners and can be used to cover legal and other requirements.

Example:

FTX+ZZZ+1+001::91'

'Standard text 001 = This request for quote is valid for 20 days following date of message'

© Copyright GS1 - 25 -Edition 2016 Upd. 2021

**REQOTE** Request for quote message

## **5. Segments Layout**

Segment number: 7

SG1	- C	9999 - RFF-DTM	
RFF	- M	1 - Reference	

#### Function:

To specify a reference.

		EDIFACT	GS1	*	Description
C506	REFERENCE	М	M		
1153	Reference code qualifier	M an3	M		CR = Customer reference number CT = Contract number PL = Price list number PR = Price quote number
1154	Reference identifier	C an70	R		
1156	Document line identifier	C an6	N		
4000	Reference version identifier	C an35	N		
1060	Revision identifier	C an6	N		

## Segment Notes:

This segment is used to provide or request references which relate to the complete request for quotes message, for example, contract numbers, price list numbers, etc. The references given at this point are valid for the whole document unless superseded by references at line level when the same qualifier is used.

#### Example:

RFF+CT:439776' RFF+PL:JAN199456'

© Copyright GS1 - 26 - Edition 2016 Upd. 2021

**REQOTE** Request for quote message

# **5. Segments Layout**

Segment number: 8

SG1	- C	9999 - RFF-DTM
DTM	- C	5 - Date/time/period

## Function:

To specify date, and/or time, or period.

		EDIFACT	GS1	*	Description
C507	DATE/TIME/PERIOD	М	M		
2005	Date or time or period function code qualifier	M an3	M	*	171 = Reference date/time
2380	Date or time or period value	C an35	R		
2379	Date or time or period format code	C an3	R		102 = CCYYMMDD

## Segment Notes:

This segment is used to specify dates relating to the references given in the previous RFF segment.

Example:

DTM+171:20020101:102'

© Copyright GS1 - 27 - Edition 2016 Upd. 2021

**REQOTE** Request for quote message

#### 5. Segments Layout

Segment number: 9

SG4	- C	5 - CUX-DTM
CUX	- M	1 - Currencies

#### Function:

To specify currencies used in the transaction and relevant details for the rate of exchange.

		EDIFACT	GS1	*	Description
C504	CURRENCY DETAILS	С	R		
6347	Currency usage code qualifier	M an3	M	*	2 = Reference currency
6345	Currency identification code	C an3	R		ISO 4217 three alpha code
6343	Currency type code qualifier	C an3	R	*	12 = Quotation currency
6348	Currency rate value	C n4	N		
C504	CURRENCY DETAILS	С	D		The second occurrence of this composite is only used if a target currency is being specified.
6347	Currency usage code qualifier	M an3	M	*	3 = Target currency
6345	Currency identification code	C an3	R		ISO 4217 three alpha code
6343	Currency type code qualifier	C an3	R	*	4 = Invoicing currency 9 = Order currency 10 = Pricing currency 11 = Payment currency
6348	Currency rate value	C n4	0		
5402	Currency exchange rate	C n12	D		The rate of exchange is only used if a target currency has been identified in the second occurrence of C504.
6341	Exchange rate currency market identifier	C an3	N		

## Segment Notes:

This segment is used to specify the currency information relevant to the complete request for quote message. The CUX segment is mandatory for international exchanges.

When specifying Reference and Target Currencies for international trade, one occurrence of CUX is all that is required. The reference currency is identified in the first occurrence of composite C504, with the target currency specified in the second occurrence of C504. The rate of exchange between the two is specified in DE 5402.

The general rule for calculating the rate of exchange is as follows:

Reference Currency multiplied by Rate = Target Currency

Example:

CUX+2:EUR:12'

CUX+2:EUR:12+3:USD:11+0.90243'

© Copyright GS1 - 28 - Edition 2016 Upd. 2021

**REQOTE** Request for quote message

# **5. Segments Layout**

Segment number: 10

 SG4
 - C
 5 - CUX-DTM

 DTM
 - C
 5 - Date/time/period

Function:

To specify date, and/or time, or period.

		EDIFACT	GS1	*	Description
C507	DATE/TIME/PERIOD	М	M		
2005	Date or time or period function code qualifier	M an3	M	*	134 = Rate of exchange date/time
2380	Date or time or period value	C an35	R		
2379	Date or time or period format code	C an3	R		102 = CCYYMMDD 718 = CCYYMMDD-CCYYMMDD

#### Segment Notes:

This segment is used to specify dates related to the rate of exchange.

Example:

DTM+134:20020101:102'

© Copyright GS1 - 29 - Edition 2016 Upd. 2021

**REQOTE** Request for quote message

# **5. Segments Layout**

Segment number: 11

**SG5** - C 10 - PAT-DTM

PAT - M 1 - Payment terms basis

Function:

To specify the payment terms basis.

Notes:

1. This segment will be removed effective with directory D.02B.

		EDIFACT	GS1	*	Description
4279	Payment terms type code qualifier	M an3	М		1 = Basic 3 = Fixed date 7 = Extended 20 = Penalty terms 22 = Discount
C110	PAYMENT TERMS	С	N		
4277	Payment terms description identifier	M an17			
1131	Code list identification code	C an17			
3055	Code list responsible agency code	C an3			
4276	Payment terms description	C an35			
4276	Payment terms description	C an35			
C112	TERMS/TIME INFORMATION	С	0		
2475	Time reference code	M an3	M		5 = Date of invoice
2009	Terms time relation code	C an3	0		3 = After reference
2151	Period type code	C an3	0		D = Day M = Month WD = Working days Y = Year
2152	Period count quantity	C n3	0		

Segment Notes:

This segment is used to request information regarding the payment terms which apply to the complete Request for Quote.

Example:

PAT+1++5:3:D:30'

© Copyright GS1 - 30 - Edition 2016 Upd. 2021

**REQOTE** Request for quote message

# **5. Segments Layout**

Segment number: 12

SG5	- C	10 - PAT-DTM
DTM	- C	5 - Date/time/period

#### Function:

To specify date, and/or time, or period.

		EDIFACT	GS1	*	Description
C507	DATE/TIME/PERIOD	М	M		
2005	Date or time or period function code qualifier	M an3	M		12 = Terms discount due date/time 13 = Terms net due date
2380	Date or time or period value	C an35	R		
2379	Date or time or period format code	C an3	R		102 = CCYYMMDD 718 = CCYYMMDD-CCYYMMDD

#### Segment Notes:

This segment is used to specify any dates associated with the payment terms.

Example:

DTM+13:20020124:102'

Net due date for payment the 24th January 2002.

© Copyright GS1 - 31 - Edition 2016 Upd. 2021

**REQOTE** Request for quote message

# **5. Segments Layout**

Segment number: 13

**SG6** - C 10 - TOD-LOC

**TOD** - M 1 - Terms of delivery or transport

Function:

To specify terms of delivery or transport.

		EDIFACT	GS1	*	Description
4055	Delivery or transport terms function code	C an3	R		<ul><li>3 = Price and despatch condition</li><li>6 = Delivery condition</li></ul>
4215	Transport charges payment method code	C an3	0		
C100	TERMS OF DELIVERY OR TRANSPORT	С	0		
4053	Delivery or transport terms description code	C an3	0		INCOTERMS (See EANCOM Codes Set) If INCOTERMS are applicable, then DE 3055 has to contain code value "9" and DE 1131 must be used.
1131	Code list identification code	C an17	D		
3055	Code list responsible agency code	C an3	D		
4052	Delivery or transport terms description	C an70	0		
4052	Delivery or transport terms description	C an70	0		

Segment Notes:

This segment is used to request information regarding the terms of delivery for the Request for Quote.

Example:

TOD+3++CIF:2E:9'

© Copyright GS1 - 32 - Edition 2016 Upd. 2021

**REQOTE** Request for quote message

# **5. Segments Layout**

Segment number: 14

**SG6** - C 10 - TOD-LOC

LOC - C 2 - Place/location identification

Function:

To identify a place or a location and/or related locations.

		EDIFACT	GS1	*	Description
3227	Location function code qualifier	M an3	M		1 = Place of terms of delivery
C517	LOCATION IDENTIFICATION	С	Α		
3225	Location name code	C an25	Α		UN/LOCODE
1131	Code list identification code	C an17	0		
3055	Code list responsible agency code	C an3	D		3 = IATA (International Air Transport Association) DE 3055 must be used if DE 3225 is used and does not contain an UN/LOCODE.
3224	Location name	C an256	0		
C519	RELATED LOCATION ONE IDENTIFICATION	С	N		
3223	First related location name code	C an25			
1131	Code list identification code	C an17			
3055	Code list responsible agency code	C an3			
3222	First related location name	C an70			
C553	RELATED LOCATION TWO IDENTIFICATION	С	N		
3233	Second related location name code	C an25			
1131	Code list identification code	C an17			
3055	Code list responsible agency code	C an3			
3232	Second related location name	C an70			
5479	Relation code	C an3	N		

Segment Notes:

This segment is used to specify the location to which the terms of delivery apply.

Example:

LOC+1+ARBUE::6'

© Copyright GS1 - 33 - Edition 2016 Upd. 2021

**REQOTE** Request for quote message

# 5. Segments Layout

Segment number: 15

SG11	- C	99 - NAD-SG12-SG14
NAD	- M	1 - Name and address

## Function:

To specify the name/address and their related function, either by C082 only and/or unstructured by C058 or structured by C080 thru 3207.

structur	ed by C080 thru 3207.				
		EDIFACT	GS1	*	Description
3035	Party function code qualifier	M an3	M		BY = Buyer DP = Delivery party SR = Supplier's agent/representative SU = Supplier
C082	PARTY IDENTIFICATION DETAILS	С	Α		
3039	Party identifier	M an35	М		GLN - Format n13
1131	Code list identification code	C an17	N		
3055	Code list responsible agency code	C an3	R	*	9 = GS1
C058	NAME AND ADDRESS	С	0		This composite may only be used to fulfill the requirements of directive 2003/58/EC, article 4.
3124	Name and address description	M an35	M		
3124	Name and address description	C an35	0		
3124	Name and address description	C an35	0		
3124	Name and address description	C an35	0		
3124	Name and address description	C an35	0		
C080	PARTY NAME	С	D		
3036	Party name	M an35	M		Party Name in clear text.
3036	Party name	C an35	0		
3036	Party name	C an35	0		
3036	Party name	C an35	0		
3036	Party name	C an35	0		
3045	Party name format code	C an3	0		
C059	STREET	С	D		
3042	Street and number or post office box identifier	M an35	M		Building Name/Number and Street
3042	Street and number or post office box identifier	C an35	0		Name and/or P.O. Box.
3042	Street and number or post office box identifier	C an35	0		
3042	Street and number or post office box identifier	C an35	0		
3164	City name	C an35	D		City/Town name, clear text
C819	COUNTRY SUB-ENTITY DETAILS	С	D		
3229	Country sub-entity name code	C an9	0		
1131	Code list identification code	C an17	0		
3055	Code list responsible agency	C an3	0		

**REQOTE** Request for quote message

#### 5. Segments Layout

Segment number: 15

		EDIFACT	GS1	*	Description
	code				
3228	Country sub-entity name	C an70	0		County/State, clear text.
3251	Postal identification code	C an17	D		Postal Code
3207	Country name code	C an3	D		ISO 3166 two alpha code

# Segment Notes:

This segment is used to identify the trading partners involved in the Request for Quote process. Identification of the buyer and supplier of goods and services is mandatory in the Request for Quote using DE's 3035 and C082. Additionally, the delivery party may be specified if different from the buyer.

#### Example:

NAD+BY+5412345000013::9' NAD+SU+4012345000009::9' NAD+DP+5412345000020::9'

#### Dependency Notes:

The following composites and data elements are only used when a coded name and address can not be used. The affected composites and data elements are as follows:

C080 - C059 - 3164 - C819 - 3251 - 3207

© Copyright GS1 - 35 - Edition 2016 Upd. 2021

**REQOTE** Request for quote message

# **5. Segments Layout**

Segment number: 16

**SG11** - C 99 - NAD-SG12-SG14

**SG12** - C 99 - RFF

RFF - M 1 - Reference

Function:

To specify a reference.

		EDIFACT	GS1	*	Description
C506	REFERENCE	М	M		
1153	Reference code qualifier	M an3	M	*	FC = Fiscal number GN = Government reference number VA = VAT registration number YC1 = Additional party identification (GS1 Temporary Code)
1154	Reference identifier	C an70	R		
1156	Document line identifier	C an6	N		
4000	Reference version identifier	C an35	N		
1060	Revision identifier	C an6	N		

## Segment Notes:

This segment is used to specify references related to the party identified in the previous NAD segment.

Example:

RFF+VA:83564151'

© Copyright GS1 - 36 - Edition 2016 Upd. 2021

**REQOTE** Request for quote message

## 5. Segments Layout

Segment number: 17

SG11	- C	99 - NAD-SG12-SG14
SG14	- C	5 - CTA-COM
CTA	- M	1 - Contact information

#### Function:

To identify a person or a department to whom communication should be directed.

		EDIFACT	GS1	*	Description
3139	Contact function code	C an3	R		IC = Information contact OC = Order contact PD = Purchasing contact SR = Sales representative or department
C056	DEPARTMENT OR EMPLOYEE DETAILS	С	0		
3413	Department or employee name code	C an17	0		
3412	Department or employee name	C an35	0		

### Segment Notes:

This segment is used to identify the contact department and/or person within the party specified in the NAD segment.

The Global Location Number GLN - Format n13 - is particularly suitable for this purpose.

#### Example:

CTA+OC+:N SCHULTE'

© Copyright GS1 - 37 - Edition 2016 Upd. 2021

**REQOTE** Request for quote message

## 5. Segments Layout

Segment number: 18

SG11	- C	99 - NAD-SG12-SG14
SG14	- C	5 - CTA-COM
COM	- C	5 - Communication contact

#### Function:

To identify a communication number of a department or a person to whom communication should be directed.

		EDIFACT	GS1	*	Description
C076	COMMUNICATION CONTACT	М	M		
3148	Communication address identifier	M an512	M		
3155	Communication address code qualifier	M an3	M		AO = Uniform Resource Location (URL) EM = Electronic mail TE = Telephone

#### Segment Notes:

This segment identifies the communications number, and type of communications, for the person or department identified in the previous CTA segment.

### Example:

COM+0033154768212:FX'

© Copyright GS1 - 38 - Edition 2016 Upd. 2021

**REQOTE** Request for quote message

## **5. Segments Layout**

Segment number: 19

**SG15** - C 10 - TDT

TDT - M 1 - Details of transport

#### Function:

To specify the transport details such as mode of transport, means of transport, its conveyance reference number and the identification of the means of transport.

		EDIFACT	GS1	*	Description
8051	Transport stage code qualifier	M an3	M		20 = Main-carriage transport
8028	Means of transport journey identifier	C an17	0		
C220	MODE OF TRANSPORT	С	Α		
8067	Transport mode name code	C an3	0		
8066	Transport mode name	C an17	0		
C228	TRANSPORT MEANS	С	0		Composite C228 is only used when the type of transport must be specifically identified, that is, a generic description such as road transport is unsuitable.
8179	Transport means description code	C an8	D		23 = Rail bulk car 31 = Truck 35 = Truck/trailer with tilt
8178	Transport means description	C an17	D		
C040	CARRIER	С	0		
3127	Carrier identifier	C an17	Α		GLN - Format n13
1131	Code list identification code	C an17	0		
3055	Code list responsible agency code	C an3	D		9 = GS1
3128	Carrier name	C an35	0		
8101	Transit direction indicator code	C an3	0		BS = Buyer to supplier SB = Supplier to buyer
C401	EXCESS TRANSPORTATION INFORMATION	С	N		
8457	Excess transportation reason code	M an3			
8459	Excess transportation responsibility code	M an3			
7130	Customer shipment authorisation identifier	C an17			
C222	TRANSPORT IDENTIFICATION	С	0		
8213	Transport means identification name identifier	C an9	0		
1131	Code list identification code	C an17	0		
3055	Code list responsible agency code	C an3	D		DE 3055 must be used if DE 8213 is used.
8212	Transport means identification name	C an35	R		Vehicle license plate/aircraft number
8453	Transport means nationality code	C an3	0		ISO two alpha code

**REQOTE** Request for quote message

## **5. Segments Layout**

Segment number: 19

	EDIFACT	GS1	*	Description
8281 Transport means ov indicator code	nership C an3	N		

## Segment Notes:

This segment is used to request information on the means of transport which will be used to deliver the products for the entire message.

Example:

TDT+20++30+31'

© Copyright GS1 - 40 - Edition 2016 Upd. 2021

**REQOTE** Request for quote message

#### 5. Segments Layout

Segment number: 20

SG27 - M 200000 - LIN-PIA-IMD-MEA-QTY-ALI-DTM-FTX-SG29-SG31-SG32-SG33-SG34-SG39-

SG46-SG52-SG54

LIN - M 1 - Line item

Function:

To identify a line item and configuration.

		EDIFACT	GS1	*	Description
1082	Line item identifier	C an6	R		Application generated number of the count of the lines in the request for quote.
1229	Action request/notification description code	C an3	N		
C212	ITEM NUMBER IDENTIFICATION	С	D		This composite is only used for the identification of GS1 codes. If another coding structure is required, e. g., internal code, then this composite will not be used and the code will be detailed in the PIA segment.
7140	Item identifier	C an35	R		Format n14 GTIN- this is the number of the article for which the quote is being requested.
7143	Item type identification code	C an3	R	*	SRV = GS1 Global Trade Item Number
1131	Code list identification code	C an17	N		
3055	Code list responsible agency code	C an3	N		
C829	SUB-LINE INFORMATION	С	D		
5495	Sub-line indicator code	C an3	R	*	1 = Sub-line information
1082	Line item identifier	C an6	R		
1222	Configuration level number	C n2	N		
7083	Configuration operation code	C an3	N		

#### Segment Notes:

This segment is used to identify the line item for which a request for quote is being made.

If Global Trade Item Numbers are available it is mandatory to use GTIN within the LIN segment.

The detail section of the Request for Quote message is formed by a repeating group of segments always starting with the LIN segment.

#### Note on DE 1082:

Numbering rule: In Part I, section 4.10 there is the recommendation "Within EANCOM® it is recommended that the line numbers used in the first occurrence of data element 1082 in the LIN segment be sequential, starting at 1 for each new message."

#### Note on DE 7140:

Only the following significant digits are possible:

- 8 digits for GTIN 8 codes
- 12 digits for GTIN 12 codes
- 13 digits for GTIN 13 codes
- 14 digits for GTIN 14 codes

#### Dependency Note:

C829 is only used when sub-lines are required.

FOR A COMPLETE DESCRIPTION ON THE USAGE OF SUB-LINES PLEASE REFER TO PART I, SECTION 4.10.

Example:

**REQOTE** Request for quote message

# 5. Segments Layout

Segment number: 20

LIN+1++5412345111115:SRV'

© Copyright GS1 - 42 - Edition 2016 Upd. 2021

**REQOTE** Request for quote message

## **5. Segments Layout**

Segment number: 21

SG27 - M 200000 - LIN-PIA-IMD-MEA-QTY-ALI-DTM-FTX-SG29-SG31-SG32-SG33-SG34-SG39-

SG46-SG52-SG54

PIA - C 25 - Additional product id

Function:

To specify additional or substitutional item identification codes.

10 Spec	cify additional or substitutional ite	EDIFACT			Description
4347	Product identifier code qualifier	M an3	M	*	1 = Additional identification 2 = Identification for potential substitution 5 = Product identification Product Id function has the following restricted coded functions: 1 - Additional Identification - To provide an additional identity for the product identified in the LIN segment. The additional identification can consist of: A supplemental identification which provides more information complementary to the GTIN provided in the LIN segment, e.g., a batch number, promotional variant number, product group number, etc,. An alternative identification which may be used instead of the main GTIN provided in the LIN segment, e.g., a buyers article number, an HIBC code, etc,. 2 = Identification for potential substitution - To provide the GTIN of a product which can substitute the product identified by the GTIN provided in the LIN segment when the latter is temporarily unavailable, e.g., a similar or identical product coded with a different GS1 number (article coded in a different country), a different size unit of the same product, a similar product with for example a different brand name. 5 - Product Identification - To provide the primary product identification code when no GTIN has been provided in the LIN segment.
C212	ITEM NUMBER IDENTIFICATION	М	M		
7140	Item identifier	C an35	R		
7143	Item type identification code	C an3	R		AC = HIBC (Health Industry Bar Code) IB = ISBN (International Standard Book Number) IN = Buyer's item number SA = Supplier's article number SRV = GS1 Global Trade Item Number
1131	Code list identification code	C an17	0		
3055	Code list responsible agency code	C an3	D		9 = GS1 91 = Assigned by supplier or supplier's agent 92 = Assigned by buyer or buyer's agent
C212	ITEM NUMBER IDENTIFICATION	С	0		
7140	Item identifier	C an35	R		
7143	Item type identification code	C an3	R		
1131	Code list identification code	C an17	0		
3055	Code list responsible agency	C an3			

**REQOTE** Request for quote message

#### 5. Segments Layout

Segment number: 21

		EDIFACT	GS1	*	Description
	code		D		
C212	ITEM NUMBER IDENTIFICATION	С	0		
7140	Item identifier	C an35	R		
7143	Item type identification code	C an3	R		
1131	Code list identification code	C an17	0		
3055	Code list responsible agency code	C an3	D		
C212	ITEM NUMBER IDENTIFICATION	С	0		
7140	Item identifier	C an35	R		
7143	Item type identification code	C an3	R		
1131	Code list identification code	C an17	0		
3055	Code list responsible agency code	C an3	D		
C212	ITEM NUMBER IDENTIFICATION	С	0		
7140	Item identifier	C an35	R		
7143	Item type identification code	C an3	R		
1131	Code list identification code	C an17	0		
3055	Code list responsible agency code	C an3	D		

#### Segment Notes:

This segment is used to specify additional or substitutional item identification codes such as a buyer's or seller's item number.

## Examples:

#### PIA+1+AB7456:IN'

In this example the PIA segment is used to provide an additional identification to the GTIN provided in the LIN segment. The GTIN 5412345111115 provided in the LIN segment refers to the internal buyers item number AB7456.

#### PIA+2+4000862141662:SRV'

In this example the PIA segment is used to provide a GTIN identification for potential substitution. The product identified in the LIN segment by the GTIN 5412345111115 can be substituted by the product identified in the PIA segment by the GTIN 4000862141662 in case the former is not available.

#### PIA+5+2209953C001L:AC'

This example details the HIBC code 2209953C001L which is provided as the primary product code because no GTIN was provided in the LIN segment.

© Copyright GS1 - 44 - Edition 2016 Upd. 2021

**REQOTE** Request for quote message

#### 5. Segments Layout

Segment number: 22

SG27 - M 200000 - LIN-PIA-IMD-MEA-QTY-ALI-DTM-FTX-SG29-SG31-SG32-SG33-SG34-SG39-

SG46-SG52-SG54

IMD - C 99 - Item description

#### Function:

To describe an item in either an industry or free format.

		EDIFACT	GS1	*	Description
7077	Description format code	C an3	0	*	B = Code and text C = Code (from industry code list) F = Free-form S = Structured (from industry code list)
C272	ITEM CHARACTERISTIC	С	0		
7081	Item characteristic code	C an3	R		
1131	Code list identification code	C an17	0		
3055	Code list responsible agency code	C an3	D	*	9 = GS1 Must be used if DE7081 contains an GS1 Code.
C273	ITEM DESCRIPTION	С	Α		
7009	Item description code	C an17	0		CU = Consumer unit (GS1 Permanent Code) DU = Despatch unit (GS1 Permanent Code) TU = Traded unit (GS1 Permanent Code) VQ = Variable quantity product (GS1 Permanent Code)
1131	Code list identification code	C an17	0		
3055	Code list responsible agency code	C an3	D		9 = GS1 91 = Assigned by supplier or supplier's agent 92 = Assigned by buyer or buyer's agent
7008	Item description	C an256	0		
7008	Item description	C an256	0		
3453	Language name code	C an3	0		
7383	Surface or layer code	C an3	N		

#### Segment Notes:

This segment is used to describe the current line item.

It is recommended that this segment only be used for coded descriptions. Data element 7008 in clear text should only be used when no product code is available or when free-form descriptions are required by trading partners. If you wish to indicate that promotional details are marked on the package, then this should be indicated in DE 7233 in the PAC segment.

Example: IMD+C++TU::9'

IMD+F++:::CORN CRUNCHIES:CASE'

© Copyright GS1 - 45 - Edition 2016 Upd. 2021

**REQOTE** Request for quote message

### 5. Segments Layout

Segment number: 23

SG27 - M 200000 - LIN-PIA-IMD-MEA-QTY-ALI-DTM-FTX-SG29-SG31-SG32-SG33-SG34-SG39-

SG46-SG52-SG54

MEA - C 5 - Measurements

Function:

To specify physical measurements, including dimension tolerances, weights and counts.

		EDIFACT	GS1	*	Description
6311	Measurement purpose code qualifier	M an3	M		PD = Physical dimensions (product ordered) SO = Storage limitation TL = Transportation equipment limitations
C502	MEASUREMENT DETAILS	С	0		
6313	Measured attribute code	C an3	Α		AAA = Unit net weight HT = Height dimension LN = Length dimension WD = Width dimension
6321	Measurement significance code	C an3	0		3 = Approximately 4 = Equal to
6155	Non-discrete measurement name code	C an17	N		
6154	Non-discrete measurement name	C an70	N		
C174	VALUE/RANGE	С	0		
6411	Measurement unit code	M an3	M		
6314	Measurement value	C an18	0		
6162	Range minimum value	C n18	0		
6152	Range maximum value	C n18	0		
6432	Significant digits quantity	C n2	0		
7383	Surface or layer code	C an3	N		

#### Segment Notes:

This segment is used to indicate measurements or limitations of the current line item.

Example:

MEA+PD+HT+MMT:500' MEA+PD+LN+MMT:200' MEA+PD+WD+MMT:100'

Product with dimensions 500mm x 200mm x 100mm

© Copyright GS1 - 46 - Edition 2016 Upd. 2021

**REQOTE** Request for quote message

## **5. Segments Layout**

Segment number: 24

SG27 - M 200000 - LIN-PIA-IMD-MEA-QTY-ALI-DTM-FTX-SG29-SG31-SG32-SG33-SG34-SG39-

SG46-SG52-SG54

QTY - C 99 - Quantity

Function:

To specify a pertinent quantity.

		EDIFACT	GS1	*	Description
C186	QUANTITY DETAILS	М	M		
6063	Quantity type code qualifier	M an3	М		1 = Discrete quantity 52 = Quantity per pack 53 = Minimum order quantity 54 = Maximum order quantity
6060	Quantity	M an35	M		
6411	Measurement unit code	C an3	D		This DE is only used if the requested product is a variable quantity product.

Segment Notes:

This segment is used to indicate quantities related to the current line item.

Example:

QTY+53:50'

© Copyright GS1 - 47 - Edition 2016 Upd. 2021

**REQOTE** Request for quote message

## 5. Segments Layout

Segment number: 25

SG27 - M 200000 - LIN-PIA-IMD-MEA-QTY-ALI-DTM-FTX-SG29-SG31-SG32-SG33-SG34-SG39-

SG46-SG52-SG54

**ALI** - C 5 - Additional information

Function:

To indicate that special conditions due to the origin, customs preference, fiscal or commercial factors are applicable.

		EDIFACT	GS1	*	Description
3239	Country of origin name code	C an3	0		Use ISO 3166 two alpha country code.
9213	Duty regime type code	C an3	0		1 = Origin subject to EC/EFTA preference     2 = Origin subject to other preference     agreement
4183	Special condition code	C an3	0		6 = Subject to bonus
4183	Special condition code	C an3	0		
4183	Special condition code	C an3	0		
4183	Special condition code	C an3	0		
4183	Special condition code	C an3	0		

#### Segment Notes:

This segment is used to indicate special conditions or the country of origin of the current line item.

Example:

ALI+HK'

© Copyright GS1 - 48 - Edition 2016 Upd. 2021

**REQOTE** Request for quote message

### **5. Segments Layout**

Segment number: 26

SG27 - M 200000 - LIN-PIA-IMD-MEA-QTY-ALI-DTM-FTX-SG29-SG31-SG32-SG33-SG34-SG39-

SG46-SG52-SG54

**DTM** - C 35 - Date/time/period

Function:

To specify date, and/or time, or period.

		EDIFACT	GS1	*	Description
C507	DATE/TIME/PERIOD	М	M		
2005	Date or time or period function code qualifier	M an3	М		44 = Availability 94 = Production/manufacture date 169 = Lead time
2380	Date or time or period value	C an35	0		
2379	Date or time or period format code	C an3	0		102 = CCYYMMDD 203 = CCYYMMDDHHMM 718 = CCYYMMDD-CCYYMMDD

#### Segment Notes:

This segment is used to request information on dates relating to the current line item such as availability dates, manufacturing dates, or lead times.

Example:

DTM+44:20020201:102'

© Copyright GS1 - 49 - Edition 2016 Upd. 2021

**REQOTE** Request for quote message

#### 5. Segments Layout

Segment number: 27

SG27 - M 200000 - LIN-PIA-IMD-MEA-QTY-ALI-DTM-FTX-SG29-SG31-SG32-SG33-SG34-SG39-

SG46-SG52-SG54

FTX - C 99 - Free text

Function:

To provide free form or coded text information.

		EDIFACT	GS1	*	Description
4451	Text subject code qualifier	M an3	M		PUR = Purchasing information QUT = Quotation instruction/information ZZZ = Mutually defined
4453	Free text function code	C an3	0	*	1 = Text for subsequent use
C107	TEXT REFERENCE	С	D		References to a standard text. This composite is only used when trading partners have agreed to use mutually defined code values.
4441	Free text value code	M an17	M		001 =Standard text
1131	Code list identification code	C an17	0		
3055	Code list responsible agency code	C an3	D		<ul><li>91 = Assigned by supplier or supplier's agent</li><li>92 = Assigned by buyer or buyer's agent</li></ul>
C108	TEXT LITERAL	С	D		This composite is only used if coded text can not be used.
4440	Free text value	M an512	М		
4440	Free text value	C an512	0		
4440	Free text value	C an512	0		
4440	Free text value	C an512	0		
4440	Free text value	C an512	0		
3453	Language name code	C an3	D		ISO 639 two alpha code This data element is only used when non coded free text has been provided in data element C108.
4447	Free text format code	C an3	N		

#### Segment Notes:

This segment is used to provide any free text information related to the current line item.

Use of this segment in free form is not recommended since it may inhibit automatic processing of the Request for Quote. Coded references to standard texts is an available functionality which enables automatic processing and reduces transmission and processing overheads. Standard texts should be mutually defined among trading partners and can be used to cover legal and other requirements.

#### Example:

FTX+ZZZ+1+066::91'

'Standard text 066 = Please refer to latest contract and price catalogues for further information.'

© Copyright GS1 - 50 - Edition 2016 Upd. 2021

**REQOTE** Request for quote message

## **5. Segments Layout**

Segment number: 28

SG27 - M 200000 - LIN-PIA-IMD-MEA-QTY-ALI-DTM-FTX-SG29-SG31-SG32-SG33-SG34-SG39-

SG46-SG52-SG54

**SG29** - C 100 - MOA

MOA - M 1 - Monetary amount

Function:

To specify a monetary amount.

		EDIFACT	GS1	*	Description
C516	MONETARY AMOUNT	М	M		
5025	Monetary amount type code qualifier	M an3	М		203 = Line item amount
5004	Monetary amount	C n35	R		
6345	Currency identification code	C an3	N		
6343	Currency type code qualifier	C an3	N		
4405	Status description code	C an3	N		

#### Segment Notes:

This segment is used to indicate net amounts for the line item for which a quote is requested.

Example:

MOA+203:1253.42'

© Copyright GS1 - 51 - Edition 2016 Upd. 2021

**REQOTE** Request for quote message

#### 5. Segments Layout

Segment number: 29

SG27	- M	200000 - LIN-PIA-IMD-MEA-QTY-ALI-DTM-FTX-SG29-SG31-SG32-SG33-SG34-SG39- SG46-SG52-SG54
SG31	- C	99 - PRI
PRI	- M	1 - Price details

#### Function:

To specify price information.

		EDIFACT	GS1	*	Description
C509	PRICE INFORMATION	С	R		
5125	Price code qualifier	M an3	M		AAA = Calculation net  AAA - The price stated is the net price including all allowances and charges and excluding taxes.  Allowances and charges may be stated for information purposes only.  AAB = Calculation gross  AAB - The price stated is the gross price excluding all allowances, charges and taxes. Allowances and charges must be stated for net calculation purposes.  AAE = Information price, excluding allowances or charges, including taxes  AAF = Information price, excluding allowances or charges and taxes
5118	Price amount	C n15	0		
5375	Price type code	C an3	0		CA = Catalogue CT = Contract
5387	Price specification code	C an3	0		AAE = Not subject to fluctuation DPR = Discount price PRP = Promotional price RTP = Retail price SRP = Suggested retail price
5284	Unit price basis value	C n9	D		
6411	Measurement unit code	C an3	D		
5213	Sub-line item price change operation code	C an3	N		

#### Segment Notes:

This segment is used to specify pricing information relevant to the current line item.

#### Example:

For all the following examples the invoicing currency has already been identified as Pounds Sterling.

#### PRI+AAA:14.58:CT:DPR'

Net price of 14.58 (excluding tax) to be used for calculation purposes. This price includes all allowances and charges. The price is a contract and discount price.

#### PRI+AAB:25:CT'

Gross calculation price of 25 (excluding tax) which does not include any allowances or charges. The price is a contract price.

#### PRI+AAE:2.56:CA:SRP'

Price of 2.56 is a suggested retail price from the catalogue which does not include any allowances or charges but includes taxes.

#### PRI+AAF:4.20:CA:RTP'

**REQOTE** Request for quote message

### **5. Segments Layout**

Segment number: 29

Price of 4.20 is a retail price from the catalogue which does not include allowances, charges or taxes.

#### Dependency Notes:

Data elements 5284 and 6411 are used when a product is a variable quantity product, e.g. price per 200 kilos, or when the unit of measure for purchasing, delivery, and invoicing are different for a product, e.g. sugar is not a variable quantity product but ordered and delivered in packs, and invoiced in kilos or tonnes.

© Copyright GS1 - 53 - Edition 2016 Upd. 2021

**REQOTE** Request for quote message

## **5. Segments Layout**

Segment number: 30

SG27 - M 200000 - LIN-PIA-IMD-MEA-QTY-ALI-DTM-FTX-SG29-SG31-SG32-SG33-SG34-SG39-

SG46-SG52-SG54

**SG32** - C 9999 - RFF-DTM **RFF** - M 1 - Reference

Function:

To specify a reference.

		EDIFACT	GS1	*	Description
C506	REFERENCE	М	M		
1153	Reference code qualifier	M an3	M		CR = Customer reference number CT = Contract number PL = Price list number PR = Price quote number
1154	Reference identifier	C an70	R		
1156	Document line identifier	C an6	N		
4000	Reference version identifier	C an35	N		
1060	Revision identifier	C an6	N		

### Segment Notes:

This segment is used to provide or request references which are applicable to the current line item only.

Example:

RFF+PL:DEC199321'

© Copyright GS1 - 54 - Edition 2016 Upd. 2021

**REQOTE** Request for quote message

## **5. Segments Layout**

Segment number: 31

SG27 - M 200000 - LIN-PIA-IMD-MEA-QTY-ALI-DTM-FTX-SG29-SG31-SG32-SG33-SG34-SG39-SG46-SG52-SG54

**SG32** - C 9999 - RFF-DTM

**DTM** - C 5 - Date/time/period

Function:

To specify date, and/or time, or period.

		EDIFACT	GS1	*	Description
C507	DATE/TIME/PERIOD	М	M		
2005	Date or time or period function code qualifier	M an3	М	*	171 = Reference date/time
2380	Date or time or period value	C an35	R		
2379	Date or time or period format code	C an3	R		102 = CCYYMMDD

### Segment Notes:

This segment is used to request information on dates and times associated with the previous RFF segment.

Example:

DTM+171:20021215:102'

© Copyright GS1 - 55 - Edition 2016 Upd. 2021

**REQOTE** Request for quote message

## **5. Segments Layout**

Segment number: 32

 SG27
 - M
 200000 - LIN-PIA-IMD-MEA-QTY-ALI-DTM-FTX-SG29-SG31-SG32-SG33-SG34-SG39-SG46-SG52-SG54

 SG33
 - C
 999 - LOC-QTY-DTM

 LOC
 - M
 1 - Place/location identification

Function:

To identify a place or a location and/or related locations.

		EDIFACT	GS1	*	Description
3227	Location function code qualifier	M an3	M	*	7 = Place of delivery
C517	LOCATION IDENTIFICATION	С	Α		
3225	Location name code	C an25	R		GLN - Format n13
1131	Code list identification code	C an17	0		
3055	Code list responsible agency code	C an3	D		DE 3055 must be used if DE 3225 is used and does not contain an UN/LOCODE.  9 = GS1
3224	Location name	C an256	0		
C519	RELATED LOCATION ONE IDENTIFICATION	С	0		
3223	First related location name code	C an25	R		GLN - Format n13
1131	Code list identification code	C an17	0		
3055	Code list responsible agency code	C an3	D		DE 3055 must be used if DE 3223 is used and does not contain an UN/LOCODE.  9 = GS1
3222	First related location name	C an70	0		
C553	RELATED LOCATION TWO IDENTIFICATION	С	0		
3233	Second related location name code	C an25	R		GLN - Format n13
1131	Code list identification code	C an17	0		
3055	Code list responsible agency code	C an3	D		DE 3055 must be used if DE 3233 is used and does not contain an UN/LOCODE.  9 = GS1
3232	Second related location name	C an70	0		
5479	Relation code	C an3	N		

### Segment Notes:

This segment is used to identify the location of delivery for a split delivery order.

Example:

LOC+7+4012345500004::9'

**REQOTE** Request for quote message

### **5. Segments Layout**

Segment number: 33

SG27	- M	200000 - LIN-PIA-IMD-MEA-QTY-ALI-DTM-FTX-SG29-SG31-SG32-SG33-SG34-SG39-SG46-SG52-SG54
SG33	- C	999 - LOC-QTY-DTM
QTY	- C	1 - Quantity

#### Function:

To specify a pertinent quantity.

		EDIFACT	GS1	*	Description
C186	QUANTITY DETAILS	М	M		
6063	Quantity type code qualifier	M an3	M	*	11 = Split quantity
6060	Quantity	M an35	M		
6411	Measurement unit code	C an3	D		

#### Segment Notes:

This segment is used to indicate the delivery quantity for the delivery location specified in the previous LOC segment. The total of all quantities specified in segment group 33 for the line, must equal the value for the total quantity detailed in the QTY segment at line level.

# Example:

QTY+11:14'

© Copyright GS1 - 57 - Edition 2016 Upd. 2021

**REQOTE** Request for quote message

## **5. Segments Layout**

Segment number: 34

SG27	- M	200000 - LIN-PIA-IMD-MEA-QTY-ALI-DTM-FTX-SG29-SG31-SG32-SG33-SG34-SG39- SG46-SG52-SG54
SG33	- C	999 - LOC-QTY-DTM
DTM	- C	5 - Date/time/period

#### Function:

To specify date, and/or time, or period.

		EDIFACT	GS1	*	Description
C507	DATE/TIME/PERIOD	М	M		
2005	Date or time or period function code qualifier	M an3	M	*	2 = Delivery date/time, requested 10 = Shipment date/time, requested 11 = Despatch date and/or time 61 = Cancel if not delivered by this date 63 = Delivery date/time, latest 64 = Delivery date/time, earliest 69 = Delivery date/time, promised for 71 = Delivery date/time, requested for (after and including) 74 = Delivery date/time, requested for (prior to and including) 200 = Pick-up/collection date/time of cargo 364 = Minimum shelf life remaining at time of despatch period X14 = Requested for delivery week commencing (GS1 Temporary Code)
2380	Date or time or period value	C an35	R		
2379	Date or time or period format code	C an3	R		

### Segment Notes:

This segment is used to indicate the date, time or period on which the split delivery will take place to the location identified in the LOC segment.

### Example:

DTM+2:20021215:102'

© Copyright GS1 - 58 - Edition 2016 Upd. 2021

**REQOTE** Request for quote message

### **5. Segments Layout**

Segment number: 35

200000 - LIN-PIA-IMD-MEA-QTY-ALI-DTM-FTX-SG29-SG31-SG32-SG33-SG34-SG39-**SG27** - M SG46-SG52-SG54 - C **SG34** 10 - TAX

- M TAX 1 - Duty/tax/fee details

Function:

To specify relevant duty/tax/fee information.

		EDIFACT	GS1	*	Description
5283	Duty or tax or fee function code qualifier	M an3	M		7 = Tax
C241	DUTY/TAX/FEE TYPE	С	D		
5153	Duty or tax or fee type name code	C an3	0		GST = Goods and services tax IMP = Import tax VAT = Value added tax
1131	Code list identification code	C an17	0		
3055	Code list responsible agency code	C an3	D		
5152	Duty or tax or fee type name	C an35	0		
C533	DUTY/TAX/FEE ACCOUNT DETAIL	С	0		
5289	Duty or tax or fee account code	M an6	M		
1131	Code list identification code	C an17	0		
3055	Code list responsible agency code	C an3	D		
5286	Duty or tax or fee assessment basis value	C an15	0		
C243	DUTY/TAX/FEE DETAIL	С	0		
5279	Duty or tax or fee rate code	C an7	0		
1131	Code list identification code	C an17	0		
3055	Code list responsible agency code	C an3	D		
5278	Duty or tax or fee rate	C an17	0		
5273	Duty or tax or fee rate basis code	C an12	0		
1131	Code list identification code	C an17	0		
3055	Code list responsible agency code	C an3	D		
5305	Duty or tax or fee category code	C an3	D		A = Mixed tax rate E = Exempt from tax S = Standard rate
3446	Party tax identifier	C an20	0		
1227	Calculation sequence code	C an3	N		

Segment Notes:

This segment is used to request information on the type and rate of tax that is applicable for the current line item.

Example:

REQOTE Request for quote message

## **5. Segments Layout**

Segment number: 35

TAX+7+VAT+++:::21+S'

Dependency Notes: DE C241 and 5305: Tax types and categories will differ from country to country. They are to be defined in national

guidelines.

© Copyright GS1 Edition 2016 Upd. 2021 - 60 -

**REQOTE** Request for quote message

## **5. Segments Layout**

Segment number: 36

SG27 - M 200000 - LIN-PIA-IMD-MEA-QTY-ALI-DTM-FTX-SG29-SG31-SG32-SG33-SG34-SG39-SG39 - C 99 - PAC
PAC - M 1 - Package

Function:

To describe the number and type of packages/physical units.

		EDIFACT	GS1	*	Description
7224	Package quantity	C n8	0		
C531	PACKAGING DETAILS	С	С		
7075	Packaging level code	C an3	N		
7233	Packaging related description code	C an3	0		50 = Package barcoded EAN-13 or EAN-8 51 = Package barcoded ITF-14 52 = Package barcoded UCC or EAN-128
7073	Packaging terms and conditions code	C an3	0		<ul><li>1 = Packaging cost paid by supplier</li><li>2 = Packaging cost paid by recipient</li></ul>
C202	PACKAGE TYPE	С	0		
7065	Package type description code	C an17	Α		
1131	Code list identification code	C an17	0		
3055	Code list responsible agency code	C an3	D		
7064	Type of packages	C an35	0		
C402	PACKAGE TYPE IDENTIFICATION	С	N		
7077	Description format code	M an3			
7064	Type of packages	M an35			
7143	Item type identification code	C an3			
7064	Type of packages	C an35			
7143	Item type identification code	C an3			
C532	RETURNABLE PACKAGE DETAILS	С	D		Composite C532 is only used where the packaging being described is returnable. This composite identifies who is responsible for the payment of its return.
8395	Returnable package freight payment responsibility code	C an3	0		1 = Paid by customer 3 = Paid by supplier
8393	Returnable package load contents code	C an3	N		

Segment Notes:

This segment is used to request information on the type of packaging being used for the current line item.

Example: PAC+1++CS'

© Copyright GS1 - 61 - Edition 2016 Upd. 2021

**REQOTE** Request for quote message

## **5. Segments Layout**

Segment number: 37

SG27	- M	200000 - LIN-PIA-IMD-MEA-QTY-ALI-DTM-FTX-SG29-SG31-SG32-SG33-SG34-SG39- SG46-SG52-SG54
SG46	- C	99 - ALC-SG47-SG48-SG49-SG50-SG51
ALC	- M	1 - Allowance or charge

#### Function:

To identify allowance or charge details.

5463       Allowance or charge code qualifier       M an3       M       A = Allowance C = Charge         C552       ALLOWANCE/CHARGE INFORMATION       C       O       If code '69' is used in DE 5189, the agreement number must be specified in DE 1230.         5189       Allowance or charge identifier       C an3       D       If code '69' is used in DE 5189, the agreement number must be specified in DE 1230.         4471       Settlement means code       C an3       O       69 = Charge for a customer specific finish identification code         4471       Settlement means code       C an3       D       1 = First step of calculation 2 = Second step of calculation 3 = Second step of calculation 2 = Second step of calculation 3 = Second 2 = Second step of calculation 3 = Second step of calculation 2 = Second step of calculation 3 = Second 2 = Second step of calculation 3 = Second 2 = Second 3 = Second 2 = Second			EDIFACT	GS1	*	Description
INFORMATION  1230 Allowance or charge identifier  C an35 D If code '69' is used in DE 5189, the agreement number must be specified in DE 1230.  5189 Allowance or charge identification code  C an3 O 69 = Charge for a customer specific finish identification code  C an3 D 1 = First step of calculation 2 = Second step of calculation 2 = Second step of calculation The calculation sequence indicator is used when multiple allowances and/or charges are applicable. If various allowances and/or charges are applicable to the same base price, then the calculation sequence indicator will always be equal to one. If the various allowances and/or charges are applicable to the same base price, then the calculation sequence indicator will always be equal to one. If the various allowances and/or charges are applicable to the same base price, then the calculation sequence indicator will always be equal to one. If the various allowances and/or charges are applicable to the same base price, then the calculation sequence indicator will always be equal to one. If the various allowances and/or charges into to be applied against a fluxed price then the calculation sequence indicator must be included.  C214 SPECIAL SERVICES IDENTIFICATION  7161 Special service description code  C an3 R AJ = Adjustments CAC = Cash discount QD = Quantity discount  1131 Code list identification code  C an3 D  7160 Special service description C an35 O	5463		M an3	M		
number must be specified in DE 1230.  5189 Allowance or charge identification code  4471 Settlement means code  C an3  D  1 = First step of calculation 2 = Second step of calculation 2 = Second step of calculation 3 = Second step of calculation 4 = Second step of calculation 4 = Second step of calculation 4 = Second step of calculation 5 = Second step of calculation 6 = C = Second step of calculation 7 = Calculation sequence indicator is used when multiple allowances and/or charges are applicable. If various allowances and/or charges are applicable to the same base price, then the calculation sequence indicator will always be equal to one. If the various allowances and/or charges are applicable to the same base price, then the calculation sequence indicator will always be equal to one. If the various allowances and/or charges are applicable to the same base price, then the calculation sequence indicator will always be equal to one. If the various allowances and/or charges in step of calculation is used when multiple allowances and/or charges are applicable. If various allowances and/or charges are applicable to the same base price, then the calculation is indicated using this data element. If the allowance or charges into to be applied against a fixed price then the calculation sequence indicator must be included.  C214 SPECIAL SERVICES   C   O    T161 Special service description   C an3   R   AJ = Adjustments   CAC = Cash discount   QD = Quantity discount   QD = QD	C552		С	0		
identification code  4471 Settlement means code  C an3 O  1 = First step of calculation 2 = Second step of calculation 2 = Second step of calculation The calculation sequence indicator is used when multiple allowances and/or charges are applicable. If various allowances and/or charges quantities, percentages, or, values are applicable to the same base price, then the calculation sequence indicator will always be equal to one. If the various allowances and/or charges are applicable to the same base price, then the calculation sequence indicator will always be equal to one. If the various allowances and/or charges are applicable to the same base price, then the calculation sequence indicator will always be equal to one. If the various allowances and/or charges are applicable to the same base price, then the calculation sequence indicator of other allowances and/or charges in not to be applied against a fixed price then the calculation sequence indicator must be included.  C214 SPECIAL SERVICES IDENTIFICATION  T161 Special service description code  C an3 R  AJ = Adjustments  CAC = Cash discount  QD = Quantity discount  1131 Code list identification code  C an3 D  T160 Special service description  C an3 D  T160 Special service description  C an35 O	1230	Allowance or charge identifier	C an35	D		
1227 Calculation sequence code	5189	Allowance or charge identification code	C an3	0		69 = Charge for a customer specific finish
2 = Second step of calculation etc, etc, etc, 9 = Ninth step of calculation The calculation sequence indicator is used when multiple allowances and/or charges are applicable. If various allowances and/or charges quantities, percentages, or, values are applicable to the same base price, then the calculation sequence indicator will always be equal to one. If the various allowances and/or charges are applicable to the same base price, then the calculation sequence indicator will always be equal to one. If the various allowances and/or charges are applicable to the same base price, then the calculation sequence indicator will always be equal to one. If the various allowances and/or charges are applicable to the same base price, then the calculation sequence indicator of the calculation is indicated using this data element. If the allowance or charge is not to be applied against a fixed price then the calculation sequence indicator must be included.  C214 SPECIAL SERVICES IDENTIFICATION  7161 Special service description code  C an3  R  AJ = Adjustments CAC = Cash discount QD = Quantity discount QD = Quantity discount QD = Quantity discount CAC = Cash discount QD = Quantity discount QD = Quantity discount QD = Quantity discount	4471	Settlement means code	C an3	0		
IDENTIFICATION  7161 Special service description code  C an3 R  AJ = Adjustments CAC = Cash discount QD = Quantity discount QD = Quantity discount  C an17 O  3055 Code list responsible agency code  C an3 D  The special service description C an35 O	1227	Calculation sequence code	C an3	D		2 = Second step of calculation etc, etc, etc, 9 = Ninth step of calculation The calculation sequence indicator is used when multiple allowances and/or charges are applicable. If various allowances and/or charges quantities, percentages, or, values are applicable to the same base price, then the calculation sequence indicator will always be equal to one. If the various allowances and/or charges are applied against a fluctuating price (constantly changing because of the application of other allowances and/or charges) then the sequence of the calculation is indicated using this data element. If the allowance or charge is not to be applied against a fixed price then the calculation sequence indicator
code  CAC = Cash discount QD = Quantity discount  1131 Code list identification code  C an17 O  3055 Code list responsible agency code  C an3 D  T160 Special service description  C an35 O	C214		С	0		
3055 Code list responsible agency code  C an3  D  7160 Special service description  C an35  O	7161		C an3	R		CAC = Cash discount
code 7160 Special service description C an35 O	1131	Code list identification code	C an17	0		
· · · · · · · · · · · · · · · · · · ·	3055		C an3	D		
7160 Special service description C an35 O	7160	Special service description	C an35	0		
	7160	Special service description	C an35	0		

## Segment Notes:

This segment is used to request information on allowances or charges which are applicable to the current line item.

Example:

ALC+A+++1'

© Copyright GS1 - 62 - Edition 2016 Upd. 2021

**REQOTE** Request for quote message

## **5. Segments Layout**

Segment number: 38

SG27	- M	200000 - LIN-PIA-IMD-MEA-QTY-ALI-DTM-FTX-SG29-SG31-SG32-SG33-SG34-SG39-SG46-SG52-SG54
SG46	- C	99 - ALC-SG47-SG48-SG49-SG50-SG51
SG47	- C	1 - QTY-RNG
QTY	- M	1 - Quantity

### Function:

To specify a pertinent quantity.

		EDIFACT	GS1	*	Description
C186	QUANTITY DETAILS	М	M		
6063	Quantity type code qualifier	M an3	M		1 = Discrete quantity
6060	Quantity	M an35	M		
6411	Measurement unit code	C an3	D		This DE is only used if the product being requested is of variable quantity.

## Segment Notes:

This segment is used to specify quantity allowances or charges information for the current line item.

# Example:

QTY+1:40'

© Copyright GS1 - 63 - Edition 2016 Upd. 2021

**REQOTE** Request for quote message

## **5. Segments Layout**

Segment number: 39

SG27	- M	200000 - LIN-PIA-IMD-MEA-QTY-ALI-DTM-FTX-SG29-SG31-SG32-SG33-SG34-SG39- SG46-SG52-SG54
SG46	- C	99 - ALC-SG47-SG48-SG49-SG50-SG51
SG47	- C	1 - QTY-RNG
RNG	- C	1 - Range details

### Function:

To identify a range.

		EDIFACT	GS1	*	Description
6167	Range type code qualifier	M an3	M		4 = Quantity range
C280	RANGE	С	R		
6411	Measurement unit code	M an3	M		
6162	Range minimum value	C n18	Α		
6152	Range maximum value	C n18	0		

### Segment Notes:

This segment is used to indicate ranges which must be satisfied before which the quantity allowance or charge becomes effective.

#### Example:

RNG+4+PCE:250:350'

© Copyright GS1 - 64 - Edition 2016 Upd. 2021

**REQOTE** Request for quote message

## **5. Segments Layout**

Segment number: 40

SG27	- M	200000 - LIN-PIA-IMD-MEA-QTY-ALI-DTM-FTX-SG29-SG31-SG32-SG33-SG34-SG39-SG46-SG52-SG54
SG46	- C	99 - ALC-SG47-SG48-SG49-SG50-SG51
SG48	- C	1 - PCD-RNG
PCD	- M	1 - Percentage details

### Function:

To specify percentage information.

		EDIFACT	GS1	*	Description
C501	PERCENTAGE DETAILS	М	M		
5245	Percentage type code qualifier	M an3	M		3 = Allowance or charge
5482	Percentage	C n10	R		
5249	Percentage basis identification code	C an3	0		
1131	Code list identification code	C an17	0		
3055	Code list responsible agency code	C an3	D		
4405	Status description code	C an3	N		

### Segment Notes:

This segment is used to specify percentage allowances or charges information for the current line item.

Example:

PCD+3:18.5'

© Copyright GS1 - 65 - Edition 2016 Upd. 2021

**REQOTE** Request for quote message

## **5. Segments Layout**

Segment number: 41

SG27	- M	200000 - LIN-PIA-IMD-MEA-QTY-ALI-DTM-FTX-SG29-SG31-SG32-SG33-SG34-SG39-SG46-SG52-SG54
SG46	- C	99 - ALC-SG47-SG48-SG49-SG50-SG51
SG48	- C	1 - PCD-RNG
RNG	- C	1 - Range details

### Function:

To identify a range.

		EDIFACT	GS1	*	Description
6167	Range type code qualifier	M an3	M		1 = Allowance range 2 = Charge range
C280	RANGE	С	R		
6411	Measurement unit code	Man3	M		
6162	Range minimum value	C n18	Α		
6152	Range maximum value	C n18	0		

### Segment Notes:

This segment is used to indicate ranges which must be satisfied before which the percentage allowance or charge becomes effective.

Example:

RNG+1+PCE:50'

© Copyright GS1 - 66 - Edition 2016 Upd. 2021

**REQOTE** Request for quote message

## **5. Segments Layout**

Segment number: 42

SG27	- M	200000 - LIN-PIA-IMD-MEA-QTY-ALI-DTM-FTX-SG29-SG31-SG32-SG33-SG34-SG39-SG46-SG52-SG54
SG46	- C	99 - ALC-SG47-SG48-SG49-SG50-SG51
SG49	- C	2 - MOA-RNG
MOA	- M	1 - Monetary amount

### Function:

To specify a monetary amount.

		EDIFACT	GS1	*	Description
C516	MONETARY AMOUNT	М	M		
5025	Monetary amount type code qualifier	M an3	M		8 = Allowance or charge amount
5004	Monetary amount	C n35	R		
6345	Currency identification code	C an3	N		
6343	Currency type code qualifier	C an3	N		
4405	Status description code	C an3	N		

### Segment Notes:

This segment is used to specify monetary value allowances or charges information for the current line item.

# Example:

MOA+8:5000'

© Copyright GS1 - 67 - Edition 2016 Upd. 2021

**REQOTE** Request for quote message

## **5. Segments Layout**

Segment number: 43

SG27	- M	200000 - LIN-PIA-IMD-MEA-QTY-ALI-DTM-FTX-SG29-SG31-SG32-SG33-SG34-SG39-SG46-SG52-SG54
SG46	- C	99 - ALC-SG47-SG48-SG49-SG50-SG51
SG49	- C	2 - MOA-RNG
RNG	- C	1 - Range details

### Function:

To identify a range.

		EDIFACT	GS1	*	Description
6167	Range type code qualifier	M an3	M		3 = Monetary range
C280	RANGE	С	R		
6411	Measurement unit code	Man3	M		
6162	Range minimum value	C n18	Α		
6152	Range maximum value	C n18	0		

### Segment Notes:

This segment is used to indicate ranges which must be satisfied before which the monetary allowance or charge becomes effective.

Example:

RNG+3+PCE:1500:2000'

© Copyright GS1 - 68 - Edition 2016 Upd. 2021

**REQOTE** Request for quote message

# 5. Segments Layout

Segment number: 44

SG27	- M	200000 - LIN-PIA-IMD-MEA-QTY-ALI-DTM-FTX-SG29-SG31-SG32-SG33-SG34-SG39- SG46-SG52-SG54
SG46	- C	99 - ALC-SG47-SG48-SG49-SG50-SG51
SG50	- C	1 - RTE-RNG
RTE	- M	1 - Rate details

### Function:

To specify rate information.

		EDIFACT	GS1	*	Description
C128	RATE DETAILS	М	M		
5419	Rate type code qualifier	M an3	M		1 = Allowance rate 2 = Charge rate
5420	Unit price basis rate	M n15	M		
5284	Unit price basis value	C n9	Α		
6411	Measurement unit code	C an3	0		
4405	Status description code	C an3	N		

### Segment Notes:

This segment is used to specify rate allowances or charges for the line item being quoted.

Example: RTE+2:10.75'

© Copyright GS1 - 69 - Edition 2016 Upd. 2021

**REQOTE** Request for quote message

## **5. Segments Layout**

Segment number: 45

SG27	- M	200000 - LIN-PIA-IMD-MEA-QTY-ALI-DTM-FTX-SG29-SG31-SG32-SG33-SG34-SG39-SG46-SG52-SG54
SG46	- C	99 - ALC-SG47-SG48-SG49-SG50-SG51
SG50	- C	1 - RTE-RNG
RNG	- C	1 - Range details

### Function:

To identify a range.

		EDIFACT	GS1	*	Description
6167	Range type code qualifier	M an3	M		1 = Allowance range 2 = Charge range
C280	RANGE	С	R		
6411	Measurement unit code	Man3	M		
6162	Range minimum value	C n18	Α		
6152	Range maximum value	C n18	0		

### Segment Notes:

This segment is used to indicate ranges which must be satisfied before which the rate allowance or charge becomes effective.

Example:

RNG+1+PCE:500:1000'

© Copyright GS1 - 70 - Edition 2016 Upd. 2021

# 5. Segments Layout

Segment number: 46

SG27	- M	200000 - LIN-PIA-IMD-MEA-QTY-ALI-DTM-FTX-SG29-SG31-SG32-SG33-SG34-SG39- SG46-SG52-SG54
SG46	- C	99 - ALC-SG47-SG48-SG49-SG50-SG51
SG51	- C	5 - TAX-MOA
TAX	- M	1 - Duty/tax/fee details

### Function:

To specify relevant duty/tax/fee information.

		EDIFACT	GS1	*	Description
5283	Duty or tax or fee function code qualifier	M an3	М		7 = Tax
C241	DUTY/TAX/FEE TYPE	С	D		
5153	Duty or tax or fee type name code	C an3	0		GST = Goods and services tax IMP = Import tax VAT = Value added tax
1131	Code list identification code	C an17	0		
3055	Code list responsible agency code	C an3	D		
5152	Duty or tax or fee type name	C an35	0		
C533	DUTY/TAX/FEE ACCOUNT DETAIL	С	0		
5289	Duty or tax or fee account code	M an6	M		
1131	Code list identification code	C an17	0		
3055	Code list responsible agency code	C an3	D		
5286	Duty or tax or fee assessment basis value	C an15	0		
C243	DUTY/TAX/FEE DETAIL	С	Α		
5279	Duty or tax or fee rate code	C an7	0		
1131	Code list identification code	C an17	0		
3055	Code list responsible agency code	C an3	D		
5278	Duty or tax or fee rate	C an17	R		
5273	Duty or tax or fee rate basis code	C an12	0		
1131	Code list identification code	C an17	0		
3055	Code list responsible agency code	C an3	D		
5305	Duty or tax or fee category code	C an3	D		A = Mixed tax rate E = Exempt from tax S = Standard rate
3446	Party tax identifier	C an20	0		
1227	Calculation sequence code	C an3	N		

# Segment Notes:

This segment is used to indicate any taxes which may be applicable against the allowances and/or charges information specified in the ALC segment group.

**REQOTE** Request for quote message

## **5. Segments Layout**

Segment number: 46

Example:

TAX+7+GST+++:::15+S'

Dependency Notes:

DE C241 and 5305: Tax types and categories will differ from country to country. They are to be defined in national

guidelines.

© Copyright GS1 - 72 - Edition 2016 Upd. 2021

**REQOTE** Request for quote message

# **5. Segments Layout**

Segment number: 47

SG27	- M	200000 - LIN-PIA-IMD-MEA-QTY-ALI-DTM-FTX-SG29-SG31-SG32-SG33-SG34-SG39-SG46-SG52-SG54
SG46	- C	99 - ALC-SG47-SG48-SG49-SG50-SG51
SG51	- C	5 - TAX-MOA
MOA	- C	1 - Monetary amount

### Function:

To specify a monetary amount.

		EDIFACT	GS1	*	Description
C516	MONETARY AMOUNT	М	M		
5025	Monetary amount type code qualifier	M an3	M		124 = Tax amount 125 = Taxable amount
5004	Monetary amount	C n35	R		
6345	Currency identification code	C an3	N		
6343	Currency type code qualifier	C an3	N		
4405	Status description code	C an3	N		

### Segment Notes:

This segment is used to specify in monetary terms the amount of tax due for the allowances or charges for the current line item.

### Example:

MOA+124:21.80'

© Copyright GS1 - 73 - Edition 2016 Upd. 2021

**REQOTE** Request for quote message

# **5. Segments Layout**

Segment number: 48

SG27	- M	200000 - LIN-PIA-IMD-MEA-QTY-ALI-DTM-FTX-SG29-SG31-SG32-SG33-SG34-SG39-SG46-SG52-SG54
SG52	- C	10 - TDT
TDT	- M	1 - Details of transport

#### Function:

To specify the transport details such as mode of transport, means of transport, its conveyance reference number and the identification of the means of transport.

and the	identification of the means of tra	'	004	*	Description
		EDIFACT		^	Description
8051	1 0 1	M an3	M		20 = Main-carriage transport
8028	Means of transport journey identifier	C an17	0		Reference number covering the transport.
C220	MODE OF TRANSPORT	С	Α		
8067	Transport mode name code	C an3	R		
8066	Transport mode name	C an17	N		
C228	TRANSPORT MEANS	С	D		Composite C228 is only used when the type of transport must be specifically identified, that is, a generic description such as road transport is unsuitable.
8179	Transport means description code	C an8	0		23 = Rail bulk car 31 = Truck 32 = Road tanker
8178	Transport means description	C an17	0		
C040	CARRIER	С	0		
3127	Carrier identifier	C an17	Α		GLN - Format n13
1131	Code list identification code	C an17	0		
3055	Code list responsible agency code	C an3	D		9 = GS1
3128	Carrier name	C an35	0		
8101	Transit direction indicator code	C an3	0		BS = Buyer to supplier SB = Supplier to buyer
C401	EXCESS TRANSPORTATION INFORMATION	С	N		
8457	Excess transportation reason code	M an3			
8459	Excess transportation responsibility code	M an3			
7130	Customer shipment authorisation identifier	C an17			
C222	TRANSPORT IDENTIFICATION	С	0		
8213	Transport means identification name identifier	C an9	0		
1131	Code list identification code	C an17	0		
3055	Code list responsible agency code	C an3	D		DE 3055 must be used if DE 8213 is used.
8212	Transport means identification name	C an35	R		Vehicle license plate/Aircraft number

**REQOTE** Request for quote message

# **5. Segments Layout**

Segment number: 48

		EDIFACT	GS1	*	Description
8453	Transport means nationality code	C an3	0		ISO 3166 two alpha code
8281	Transport means ownership indicator code	C an3	N		

### Segment Notes:

This segment is used to request information on the means of transport which will be used to deliver the current line item.

Example:

TDT+20++30+31'

© Copyright GS1 - 75 - Edition 2016 Upd. 2021

**REQOTE** Request for quote message

### **5. Segments Layout**

Segment number: 49

200000 - LIN-PIA-IMD-MEA-QTY-ALI-DTM-FTX-SG29-SG31-SG32-SG33-SG34-SG39-**SG27** - M SG46-SG52-SG54 100 - SCC-SG55 **SG54** 

- C

1 - Scheduling conditions SCC - M

Function:

To specify scheduling conditions.

		EDIFACT	GS1	*	Description
4017	Delivery plan commitment level code	M an3	М		1 = Firm 10 = Immediate 12 = Planning
4493	Delivery instruction code	C an3	0		
C329	PATTERN DESCRIPTION	С	0		
2013	Frequency code	C an3	0		M = Monthly (calendar months) Q = Quarterly (calendar quarters) S = Semi-annually (calendar year) W = Weekly Y = Daily
2015	Despatch pattern code	C an3	0		13 = Monday 14 = Tuesday 15 = Wednesday 16 = Thursday 17 = Friday 18 = Saturday
2017	Despatch pattern timing code	C an3	0		D = A.M. E = P.M.

#### Segment Notes:

This segment is used to request information on delivery schedules for the current line item.

Example:

SCC+1++W:14:D'

Firm schedule every Tuesday morning.

© Copyright GS1 - 76 -**Edition 2016 Upd. 2021** 

**REQOTE** Request for quote message

# **5. Segments Layout**

Segment number: 50

SG27	- M	200000 - LIN-PIA-IMD-MEA-QTY-ALI-DTM-FTX-SG29-SG31-SG32-SG33-SG34-SG39-SG46-SG52-SG54
SG54	- C	100 - SCC-SG55
SG55	- C	10 - QTY-DTM
QTY	- M	1 - Quantity

### Function:

To specify a pertinent quantity.

		EDIFACT	GS1	*	Description
C186	QUANTITY DETAILS	М	M		
6063	Quantity type code qualifier	M an3	M		40 = Normal delivery 113 = Quantity to be delivered
6060	Quantity	M an35	M		
6411	Measurement unit code	C an3	D		This DE is only used if the product to be delivered is of variable quantity.

# Segment Notes:

This segment is used to request information on quantities for the current delivery schedule.

Example:

QTY+113:400'

© Copyright GS1 - 77 - Edition 2016 Upd. 2021

**REQOTE** Request for quote message

# **5. Segments Layout**

Segment number: 51

SG27	- M	200000 - LIN-PIA-IMD-MEA-QTY-ALI-DTM-FTX-SG29-SG31-SG32-SG33-SG34-SG39-SG46-SG52-SG54
SG54	- C	100 - SCC-SG55
SG55	- C	10 - QTY-DTM
DTM	- C	5 - Date/time/period

### Function:

To specify date, and/or time, or period.

		EDIFACT	GS1	*	Description
C507	DATE/TIME/PERIOD	М	M		
2005	Date or time or period function code qualifier	M an3	М		<ul> <li>63 = Delivery date/time, latest</li> <li>64 = Delivery date/time, earliest</li> <li>69 = Delivery date/time, promised for</li> </ul>
2380	Date or time or period value	C an35	R		
2379	Date or time or period format code	C an3	R		102 = CCYYMMDD 203 = CCYYMMDDHHMM 718 = CCYYMMDD-CCYYMMDD

# Segment Notes:

This segment is used to indicate dates related to the quantities in the delivery schedule.

#### Example:

DTM+64:20020110:102' DTM+63:20020112:102'

The earliest delivery will be made is the 10th of January 2002 the latest is the 12th of January 2002.

© Copyright GS1 - 78 - Edition 2016 Upd. 2021

**REQOTE** Request for quote message

### **5. Segments Layout**

Segment number: 52

UNS	- M	1 - Section control	
Francticus.			

Function:

To separate header, detail and summary sections of a message.

Notes:

1. To be used by message designers when required to avoid ambiguities. Mandatory only if specified for the type of message concerned.

		EDIFACT	GS1	*	Description
0081	Section identification	M a1	M	*	S = Detail/summary section separation

Segment Notes:

This segment is used to separate the detail and summary sections of the request for quote message.

Example: UNS+S'

© Copyright GS1 - 79 - Edition 2016 Upd. 2021

**REQOTE** Request for quote message

# **5. Segments Layout**

Segment number: 53

MOA	- C	15 - Monetary amount
Function:		

Function:

To specify a monetary amount.

		EDIFACT	GS1	*	Description
C516	MONETARY AMOUNT	М	M		
5025	Monetary amount type code qualifier	M an3	M		79 = Total line items amount 86 = Message total monetary amount 176 = Message total duty/tax/fee amount 259 = Total charges 260 = Total allowances
5004	Monetary amount	C n35	R		
6345	Currency identification code	C an3	N		
6343	Currency type code qualifier	C an3	N		
4405	Status description code	C an3	N		

### Segment Notes:

This segment is used to indicate total monetary amounts applicable to the complete request for quote, e.g. total value allowance and charges, total taxable amount, etc.

Example:

MOA+176:1240'

© Copyright GS1 **Edition 2016 Upd. 2021** - 80 -

**REQOTE** Request for quote message

# 5. Segments Layout

Segment number: 54

CNT	- C	10 - Control total
Function:		

To provide control total.

		EDIFACT	GS1	*	Description
C270	CONTROL	М	M		
6069	Control total type code qualifier	M an3	М	*	<ul><li>1 = Total value of the quantity segments at line level in a message</li><li>2 = Number of line items in message</li></ul>
6066	Control total value	M n18	M		
6411	Measurement unit code	C an3	0		

Segment Notes:

This segment is used to provide message control totals.

Example: CNT+2:45'

© Copyright GS1 - 81 - Edition 2016 Upd. 2021

**REQOTE** Request for quote message

# **5. Segments Layout**

Segment number: 55

UNT	- M	1 - Message trailer	
Function:			

To end and check the completeness of a message.

	· · · · · · · · · · · · · · · · · · ·					
		EDIFACT	GS1	*	Description	
0074	Number of segments in the message	M n6	M		The total number of segments in the message is detailed in here.	
0062	Message reference number	M an14	M		The message reference numbered detailed here should equal the one specified in the UNH segment.	

Segment Notes:

This segment is a mandatory UN/EDIFACT segment. It must always be the last segment in the message.

Example:

UNT+66+ME000001'

© Copyright GS1 - 82 - Edition 2016 Upd. 2021

**REQOTE** Request for quote message

# 5. Segments Layout

Segment number: 56

UNZ	- M	1 - Interchang	e trailer			
Funct	ion:					
To er	To end and check the completeness of an interchange.					
			EDIFACT	GS1	*	Description

		EDIFACT	GS1	*	Description	
003	6 Interchange control count	M n6	M		Number of messages or functional groups within an interchange.	
002	Interchange control reference	M an14	M		Identical to DE 0020 in UNB segment.	

#### Segment Notes:

This segment is used to provide the trailer of an interchange.

UNZ+5+12345555'

DE 0036: If functional groups are used, this is the number of functional groups within the interchange. If functional groups are not used, this is the number of messages within the interchange.

© Copyright GS1 - 83 - Edition 2016 Upd. 2021

EANCOM® 2002 S3 Part II The Messages

REQOTE Request for quote message

#### 6. Examples

The following is an example of a simple Request for Quote message for one line item between a supplier identified with GLN 4012345000009 and a buyer identified with GLN 5412345000013. The buyer identifies the contact who will handle any queries regarding the request as being N Schulte.

The quotation is dated the 1st January 2002 with a reference number RQT709. The buyer requests information on the terms of delivery and the basic payment terms.

The product is identified by GTIN 4012345111118. The buyer requests information on the products dimensions, its calculation gross price for 50 units of the product, its rate of tax, and any allowances available for it. Information is also requested on the main carriage transport which will be used to deliver the product.

UNH+ME000001+REQOTE:D:01B:UN:EAN004'	Message header
BGM+311+RQT709+9'	Request for quote number RQT709
DTM+137:20020101:102'	Message date 1st of January 2002
PAT+1'	Requests information on the basic payment terms
TOD+6++CIF:2E:9'	Requests information on the terms of delivery related to delivery condition
NAD+BY+5412345000013::9'	Buyer is identified using GLN 5412345000013
CTA+IC+:N SCHULTE'	Information contact person within the buyer's organization is NSchulte
COM+0033154768212:FX'	Specification of fax number for information contact
NAD+SU+4012345000009::9'	Supplier is identified using GLN 4012345000009
LIN+1++4012345111118:SRV'	Product for which a quotation is requested is identified by GTIN 4012345111118
MEA+PD'	Requests information related to the product's physical dimensions
QTY+1:50'	Requests a quotation for the supply of 50 units
PRI+AAA'	Requests the net calculation price for the product
TAX+7'	Requests the tax rate for the product
ALC+A'	Requests the allowances data for the product
UNS+S'	Message detail/summary section separation
CNT+2:1'	Count of number of LIN segments in the message
UNT+18+ME000001'	Total number of segments in the message equals 18

#### Note:

The EDI interchange will include the UNB..UNZ segments and, if applicable, the UNG..UNE segments (see part I, section 5.7).

© Copyright GS1 - 84 - Edition 2016 Upd. 2021