EANCOM® 2002 S4

APERAK

Application error and acknowledgement message

Edition 2016 Upd. 2021

2. Message Structure Chart 3. Branching Diagram 4. Segments Description 5. Segments Layout
4. Segments Description
4. Segments Description
E. Cogmonto Lovout
5. Segments Layout
6. Example(s)

1. Introduction

Status

MESSAGE TYPE : APERAK

REFERENCE DIRECTORY : D.01B

EANCOM® SUBSET VERSION : 004

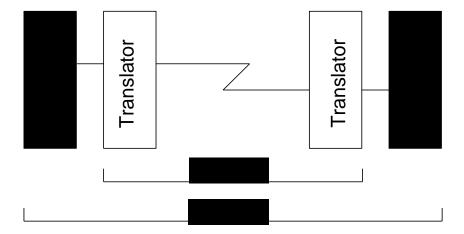
Definition

A message from the party who received an original message, to the party who issued the original message, to acknowledge to the message issuer the receipt of the original message by the recipient's application and to acknowledge errors made during the processing within the application.

Principles

A message which is first processed at translator level to detect syntax errors and to acknowledge its receipt (CONTRL) is then transmitted to the receiving application to be processed. Upon reaching this state the receiving application may issue an acknowledgement confirming receipt of the message by the application.

The picture below shows the difference between the CONTRL message and APERAK:



The APERAK message should be generated by the application software NOT by an EDI-translator software.

The APERAK message must NOT be used to acknowledge the receipt of an interchange.

Parties as stated in the message which is being acknowledged, must be mentioned in the APERAK. Such parties are not the sender and the receiver identified at the interchange level.


Within one APERAK message it is NOT possible to acknowledge the receipt of more than one message.

Example with an INVOIC message:

© Copyright GS1 - 2 - Edition 2016 Upd. 2021

The Messages

1. Introduction



© Copyright GS1 - 3 - Edition 2016 Upd. 2021

RFF

_FTX

13 M

14 C

1

9

2. Message Structure Chart

UNA UNB	1 2	C M	1 1	Service string adviceInterchange header
<u>Applicat</u>	ion er	ror a	nd ackno	wledgement message Heading Section
UNH	3	М	1	- Message header
BGM	4	M	1	 Beginning of message
DTM	5	С	9	- Date/time/period
SG1		С	99	- DOC-DTM
DOC	6	M	1	 Document/message details
DTM	7	R	99	- Date/time/period
SG2		С	9	- RFF-DTM
RFF	8	M	1	- Reference
DTM	9	С	9	 Date/time/period
SG3		С	9	- NAD
LNAD	10	M	1	 Name and address
<u>Applicat</u>	ion er	ror a	nd ackno	wledgement message Detail Section
SG4		С	99999	- ERC-FTX-SG5
ERC	11	M	1	- Application error information
FTX	12	C	1	- Free text
SG5	+	C	9	- RFF-FTX

Application error and acknowledgement message Summary Section

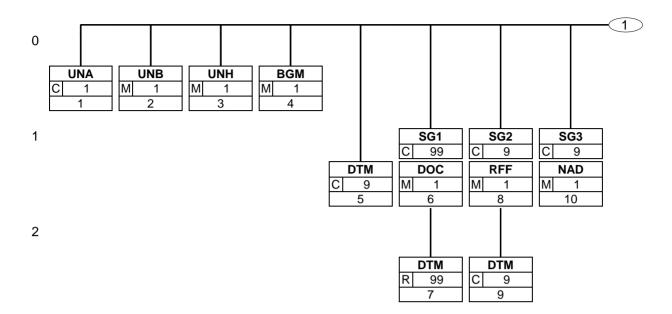
- Reference

- Free text

UNT 15 M 1 - Message trailer UNZ 16 M 1 - Interchange trailer

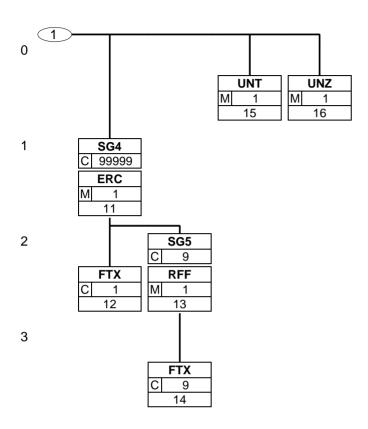
© Copyright GS1 - 4 - Edition 2014

3. Branching Diagram



© Copyright GS1 - 5 - Edition 2014

3. Branching Diagram



© Copyright GS1 - 6 - Edition 2014

4. Segments Description

UNA - C 1 - Service string advice

This segment is used to inform the receiver of the interchange that a set of service string characters which are different to the default characters are being used.

UNB - M 1 - Interchange header

This segment is used to envelope the interchange, as well as to identify both, the party to whom the interchange is sent and the party who has sent the interchange. The principle of the UNB segment is the same as a physical envelope which covers one or more letters or documents, and which details, both the address where delivery is to take place and the address from where the envelope has come.

Application error and acknowledgement message Heading Section

UNH - M 1 - Message header

This segment is used to head, identify and specify a message.

BGM - M 1 - Beginning of message

This segment is used to indicate the type and function of a message and to transmit the identifying number.

DTM - C 9 - Date/time/period

This segment is used to specify the date of the message.

SG1 - C 99 - **DOC-DTM**

A segment group to provide information on the document being acknowledged.

DOC - M 1 - Document/message details

To identify documents and details directly related to it.

DTM - R 99 - Date/time/period

To specify date, and/or time, or period.

SG2 - C 9 - **RFF-DTM**

A group of segments to specify the document/message to which the current message relates, and related date and time.

RFF - M 1 - Reference

This segment is used to specify reference numbers related to the message which is being acknowledged.

DTM - C 9 - Date/time/period

This segment is used to specify dates or periods relating to the previous RFF segment.

SG3 - C 9 - **NAD**

A group of segments to specify the identifications of message sender and message receiver.

NAD - M 1 - Name and address

This segment is used to identify the parties who exchanged the message which is being acknowlegded.

Application error and acknowledgement message Detail Section

SG4 - C 99999 - ERC-FTX-SG5

A group of segments to identify the application error(s) within a specified received message and to give specific details related to the error type or to precise the type of acknowledgement.

ERC - M 1 - Application error information

This segment is used to identify the type of application error in the previously sent message.

4. Segments Description

FTX - C 1 - Free text

This segment is used to provide free text information related to the application error.

- RFF-FTX SG5 - C 9

> A group of segments to specify the functional entity reference (e.g. goods item level, equipment level) relating to the specified error; further details can be added to

identify the error more precisely.

RFF - M 1 - Reference

This segment is used to specify reference numbers related to the message which is

being acknowledged.

FTX - C 9 - Free text

This segment is used to provide free text information related to the application error.

Application error and acknowledgement message Summary Section

UNT - M 1 - Message trailer

This segment is a mandatory UN/EDIFACT segment. It must always be the last

segment in the message.

UNZ - M 1 - Interchange trailer

This segment is used to provide the trailer of an interchange.

EANCOM® 2002 S4 Part II The Messages

APERAK Application error and acknowledgement message

5. Segments Layout

- NOT USED

This section describes each segment used in the EANCOM® Application error and acknowledgement message. The original EDIFACT segment layout is listed. The appropriate comments relevant to the EANCOM® subset are indicated.

Notes:

- 1. The segments are presented in the sequence in which they appear in the message. The segment or segment group tag is followed by the (M)andatory / (C)onditional indicator, the maximum number of occurrences and the segment description.
- 2. Reading from left to right, in column one, the data element tags and descriptions are shown, followed by in the second column the EDIFACT status (M or C), the field format, and the picture of the data elements. These first pieces of information constitute the original EDIFACT segment layout.

Following the EDIFACT information, EANCOM® specific information is provided in the third, fourth, and fifth columns. In the third column a status indicator for the use of (C)onditional EDIFACT data elements (see 2.1 through 2.3 below), in the fourth column the restricted indicator (see point 3 on the following page), and in the fifth column notes and code values used for specific data elements in the message.

- 2.1 (M)andatory data elements in EDIFACT segments retain their status in EANCOM®.
- 2.2 Additionally, there are five types of status for data elements with a (C)onditional EDIFACT status, whether for simple, component or composite data elements. These are listed below and can be identified when relevant by the following abbreviations:

- REQUIRED	R	Indicates that the entity is required and must be sent.
- ADVISED	Α	Indicates that the entity is advised or recommended.
- DEPENDENT	D	Indicates that the entity must be sent in certain conditions, as defined by the relevant explanatory note.
- OPTIONAL	0	Indicates that the entity is optional and may be sent at the discretion of the user.

2.3 If a composite is flagged as **N, NOT USED**, all data elements within that composite will have blank status indicators assigned to them.

Indicates that the entity is not used and should be omitted.

- 3. Status indicators detailed in the fourth column which directly relate to the code values detailed in the fifth **column** may have two values:
 - RESTRICTED * A data element marked with an asterisk (*) in the fourth column indicates that the listed codes in column five are the only codes available for use with this data element, in this segment, in this message.
 - OPEN

 All data elements where coded representation of data is possible and a restricted set of code values is not indicated are open (no asterisk in fourth column). The available codes are listed in the EANCOM® Data Elements and Code Sets Directory. Code values may be given as examples or there may be a note on the format or type of code to be used.
- 4. Different colours are used for the code values in the segment details: restricted codes are in red and open codes in blue.

© Copyright GS1 - 9 - Edition 2016 Upd. 2021

5. Segments Layout

Segment number: 1

l	UNA	- C	1 - Service string advice	

Function:

The service string advice shall begin with the upper case characters UNA immediately followed by six characters in the order shown below. The space character shall not be used in positions 010, 020, 040, 050 or 060. The same character shall not be used in more than one position of the UNA.

		EDIFACT	GS1	*	Description
UNA1	Component data element separator	M an1	M	*	Used as a separator between component data elements contained within a composite data element (default value: ":")
UNA2	Data element separator	M an1	M	*	Used to separate two simple or composite data elements (default value: "+")
UNA3	Decimal mark	M an1	M	*	Used to indicate the character used for decimal notation (default value:".")
UNA4	Release character	M an1	M	*	Used to restore any service character to its original specification (value: "?").
UNA5	Repetition separator	M an1	M	*	Used to indicate the character used for repetition separation (value: " * ").
UNA6	Segment terminator	M an1	M	*	Used to indicate the end of segment data (default value: " ' ")

Segment Notes:

This segment is used to inform the receiver of the interchange that a set of service string characters which are different to the default characters are being used.

When using the default set of service characters, the UNA segment need not be sent. If it is sent, it must immediately precede the UNB segment and contain the four service string characters (positions UNA1, UNA2, UNA4 and UNA6) selected by the interchange sender.

Regardless of whether or not all of the service string characters are being changed every data element within this segment must be filled, (i.e., if some default values are being used with user defined ones, both the default and user defined values must be specified).

When expressing the service string characters in the UNA segment, it is not necessary to include any element separators.

The use of the UNA segment is required when using a character set other than level A. UNA:+.?*

© Copyright GS1 - 10 - Edition 2014

5. Segments Layout

Segment number: 2

UNB	- M	1 - Interchange header	
Function:			

To identify an interchange.

Notes:

- 1. S001/0002, shall be '4' to indicate this version of the syntax.
- 2. The combination of the values carried in data elements S002, S003 and 0020 shall be used to identify uniquely the interchange, for the purpose of acknowledgement.

ano into	rchange, for the purpose of acki	EDIFACT		*	Description
S001	SYNTAX IDENTIFIER	M	M		See Part I chapter 5.2.7 and segment notes.
0001	Syntax identifier	M a4	M	*	UNOA = UN/ECE level A UNOB = UN/ECE level B UNOC = UN/ECE level C UNOD = UN/ECE level D UNOE = UN/ECE level E UNOF = UN/ECE level F UNOG = UN/ECE level F UNOG = UN/ECE level G UNOH = UN/ECE level H UNOI = UN/ECE level I UNOJ = UN/ECE level J UNOK = UN/ECE level K UNOW = UN/ECE level W UNOX = UN/ECE level X UNOY = UN/ECE level Y
0002	Syntax version number	M an1	M	*	4 = Version 4
0080	Service code list directory version number	C an6	N		
0133	Character encoding, coded	C an3	N		
S002	INTERCHANGE SENDER	М	M		
0004	Interchange sender identification	M an35	M		GLN (n13)
0007	Identification code qualifier	C an4	R	*	14 = GS1
8000	Interchange sender internal identification	C an35	0		
0042	Interchange sender internal sub-identification	C an35	N		
S003	INTERCHANGE RECIPIENT	М	M		
0010	Interchange recipient identification	M an35	М		GLN (n13)
0007	Identification code qualifier	C an4	R	*	14 = GS1
0014	Interchange recipient internal identification	C an35	0		
0046	Interchange recipient internal sub-identification	C an35	N		
S004	DATE AND TIME OF PREPARATION	М	M		
0017	Date	M n8	M		CCYYMMDD
0019	Time	M n4	M		ННММ
0020	Interchange control reference	M an14	M		Unique reference identifying the interchange. Created

5. Segments Layout

Segment number: 2

		EDIFACT	GS1	*	Description
					by the interchange sender.
S005	RECIPIENT REFERENCE/ PASSWORD DETAILS	С	0		
0022	Recipient reference/password	M an14	M		
0025	Recipient reference/password qualifier	C an2	0		
0026	Application reference	C an14	0		Message identification if the interchange contains only one type of message.
0029	Processing priority code	C a1	0		A = Highest priority
0031	Acknowledgement request	C n1	0		1 = Requested
0032	Interchange agreement identifier	C an35	0	*	EANCOM
0035	Test indicator	C n1	0		1 = Interchange is a test

Segment Notes:

This segment is used to envelope the interchange, as well as to identify both, the party to whom the interchange is sent and the party who has sent the interchange. The principle of the UNB segment is the same as a physical envelope which covers one or more letters or documents, and which details, both the address where delivery is to take place and the address from where the envelope has come.

S001: The character encoding specified in basic code table of ISO/IEC 646 (7-bit coded character set for information interchange) shall be used for the interchange service string advice (if used) and up to and including the composite data element S001 'Syntax identifier' in the interchange header. The character repertoire used for the characters in an interchange shall be identified from the code value of data element 0001 in S001 'Syntax identifier' in the interchange header. The character repertoire identified does not apply to objects and/or encrypted data.

The default encoding technique for a particular repertoire shall be the encoding technique defined by its associated character set specification.

DE 0001: The recommended (default) character set for use in EANCOM® for international exchanges is character set A (UNOA). Should users wish to use character sets other than A, an agreement on which set to use should be reached on a bilateral basis before communications begin.

DE 0004, 0008, 0010 and 0014: Within EANCOM® the use of the Global Location Number (GLN) is recommended for the identification of the interchange sender and recipient.

DE 0008: Identification (e.g. a division) specified by the sender of the interchange, to be included if agreed, by the recipient in response interchanges, to facilitate internal routing.

DE 0014: The address for routing, provided beforehand by the interchange recipient, is used by the interchange sender to inform the recipient of the internal address, within the latter's systems, to which the interchange should be routed. It is recommended that the GLN be used for this purpose.

DE 0007: Identification (e.g. a division) specified by the recipient of the interchange, to be included if agreed, by the sender in response interchanges, to facilitate internal routing.

DE S004: The date and time specified in this composite should be the date and time at which the interchange sender prepared the interchange. This date and time may not necessarily be the same as the date and time of contained messages.

DE 0020: The interchange control reference number is generated by the interchange sender and is used to identify uniquely each interchange. Should the interchange sender wish to re-use interchange control reference numbers, it is recommended that each number be preserved for at least a period of three months before being re-used. In order to guarantee uniqueness, the interchange control reference number should always be linked to the interchange sender's identification (DE 0004).

DE S005: The use of passwords must first be agreed bilaterally by the parties exchanging the interchange. DE 0026: This data element is used to identify the application, on the interchange recipient's system, to which the interchange is directed. This data element may only be used if the interchange contains only one type of message, (e.g. only invoices). The reference used in this data element is assigned by the interchange sender. DE 0031: This data element is used to indicate whether an acknowledgement to the interchange is required. The EANCOM® APERAK or CONTRL message should be used to provide acknowledgement of interchange receipt. In addition, the EANCOM® CONTRL message may be used to indicate when an interchange has been rejected

© Copyright GS1 - 12 - Edition 2014

EANCOM® 2002 S4 Part II

APERAK Application error and acknowledgement message

5. Segments Layout

Segment number: 2

due to syntax errors.

DE 0032: This data element is used to identify any underlying agreements which control the exchange of data. Within EANCOM®, the identity of such agreements must start with the letters 'EANCOM', the remaining characters within the data element being filled according to bilateral agreements.

UNB+UNOC:4+5412345678908:14+8798765432106:14+20020102:1000+12345555+++++EANCOMREF 52'

© Copyright GS1 - 13 - Edition 2014

5. Segments Layout

Segment number: 3

UNH	- M	1 - Message header	

Function:

To head, identify and specify a message.

Notes:

- 1. Data element S009/0057 is retained for upward compatibility. The use of S016 and/or S017 is encouraged in preference.
- 2. The combination of the values carried in data elements 0062 and S009 shall be used to identify uniquely the message within its group (if used) or if not used, within its interchange, for the purpose of acknowledgement.

		EDIFACT	GS1	*	Description
0062	Message reference number	M an14	M		Senders unique message reference. Sequence number of messages in the interchange. DE 0062 in UNT will have the same value. Generated by the sender.
S009	MESSAGE IDENTIFIER	М	M		
0065	Message type	M an6	М	*	APERAK = Application error and acknowledgement message
0052	Message version number	M an3	M	*	D = Draft version/UN/EDIFACT Directory
0054	Message release number	Man3	M	*	01B = Release 2001 - B
0051	Controlling agency, coded	M an3	M	*	UN = UN/CEFACT
0057	Association assigned code	C an6	R	*	EAN004 = GS1 version control number (GS1 Permanent Code) Indicates that the message is the EANCOM version 004 of the Application Error and Acknowledgement message.
0110	Code list directory version number	C an6	0		This data element can be used to identify the codelist agreed by the interchange partners, e.g. EAN001 = EANCOM 2002 S4 codelist released on 01.12.2002 by GS1.
0113	Message type sub-function identification	C an6	N		
0068	Common access reference	C an35	N		
S010	STATUS OF THE TRANSFER	С	N		
0070	Sequence of transfers	M n2			
0073	First and last transfer	C a1			
S016	MESSAGE SUBSET IDENTIFICATION	С	N		
0115	Message subset identification	M an14			
0116	Message subset version number	C an3			
0118	Message subset release number	C an3			
0051	Controlling agency, coded	C an3			
S017	MESSAGE IMPLEMENTATION GUIDELINE IDENTIFICATION	С	N		
0121	Message implementation guideline identification	M an14			
0122	Message implementation	C an3			

© Copyright GS1 - 14 - Edition 2014

5. Segments Layout

Segment number: 3

		EDIFACT	GS1	*	Description
	guideline version number				
0124	Message implementation guideline release number	C an3			
0051	Controlling agency, coded	C an3			
S018	SCENARIO IDENTIFICATION	С	N		
0127	Scenario identification	M an14			
0128	Scenario version number	C an3			
0130	Scenario release number	C an3			
0051	Controlling agency, coded	C an3			

Segment Notes:

This segment is used to head, identify and specify a message.

DE's 0065, 0052, 0054 and 0051: Indicate that the message is a UNSM Application Error and Acknowledgement message based on the D.01B directory under the control of the United Nations.

Example:

UNH+ME000001+APERAK:D:01B:UN:EAN003'

© Copyright GS1 - 15 - Edition 2014

5. Segments Layout

Segment number: 4

BGM	- M	1 - Beginning of message	
Function:			

To indicate the type and function of a message and to transmit the identifying number.

		EDIFACT	GS1	*	Description		
C002	DOCUMENT/MESSAGE NAME	С	R				
1001	Document name code	C an3	R	*	305 = Application error and acknowledgement		
1131	Code list identification code	C an17	N				
3055	Code list responsible agency code	C an3	N				
1000	Document name	C an35	N				
C106	DOCUMENT/MESSAGE IDENTIFICATION	С	R				
1004	Document identifier	C an35	R		Number of the APERAK message assigned by document sender. This number has been given by the sender of this APERAK message it is NOT the number of the message which is being acknowledged. For global unique identification of documents Global Document Type Identifier (GDTI) is available.		
1056	Version identifier	C an9	N				
1060	Revision identifier	C an6	N				
1225	Message function code	C an3	R	*	6 = Confirmation 9 = Original 23 = Transaction on hold 27 = Not accepted		
4343	Response type code	C an3	N				
	· · · · · · · · · · · · · · · · · · ·						

Segment Notes:

This segment is used to indicate the type and function of a message and to transmit the identifying number.

Example:

BGM+305+100001+6'

© Copyright GS1 - 16 - Edition 2014

5. Segments Layout

Segment number: 5

DTM	- C	9 - Date/time/period	
Eupotion:			

Function:

To specify date, and/or time, or period.

		EDIFACT	GS1	*	Description
C507	DATE/TIME/PERIOD	М	M		
2005	Date or time or period function code qualifier	M an3	M	*	137 = Document/message date/time
2380	Date or time or period value	C an35	R		
2379	Date or time or period format code	C an3	R		102 = CCYYMMDD 203 = CCYYMMDDHHMM

Segment Notes:

This segment is used to specify the date of the message.

DE 2005: Identification of the 'Document/message date/time' (code value 137) is mandatory in an EANCOM message.

Example:

DTM+137:200208301200:203'

The Application Error and Acknowledgement message was created at 12 o'clock on the 30th of August 2002.

© Copyright GS1 - 17 - Edition 2014

EANCOM® 2002 S4 Part II

APERAK Application error and acknowledgement message

5. Segments Layout

Segment number: 6

SG1 - C 99 - DOC-DTM

DOC - M 1 - Document/message details

Function:

To identify documents and details directly related to it.

		EDIFACT	GS1	*	Description
C002	DOCUMENT/MESSAGE NAME	М	R		
1001	Document name code	C an3	R		220 = Order 351 = Despatch advice 261 = Self billed credit note 380 = Commercial invoice 381 = Credit note - goods and services 389 = Self-billed invoice
1131	Code list identification code	C an17	N		
3055	Code list responsible agency code	C an3	0		
1000	Document name	C an35	N		
C503	DOCUMENT/MESSAGE DETAILS	С	R		
1004	Document identifier	C an35	R		
1373	Document status code	C an3	0		1 = Accepted 3 = Conditionally accepted 8 = Rejected 10 = Document currently valid 39 = On hold
1366	Document source description	C an70	N		
3453	Language name code	C an3	N		
1056	Version identifier	C an9	N		
1060	Revision identifier	C an6	N		
3153	Communication medium type code	C an3	N		
1220	Document copies required quantity	C n2	N		
1218	Document originals required quantity	C n2	N		

Segment Notes:

To identify documents and details directly related to it.

Example:

DOC+380+4726354:1'

The referenced document is an invoice with the number 4726354. It has been accepted.

DOC+380+9226354:8'

The referenced document is an invoice with the number 9226354. It has been rejected.

5. Segments Layout

Segment number: 7

SG1	- C	99 - DOC-DTM
DTM	- R	99 - Date/time/period

Function:

To specify date, and/or time, or period.

		EDIFACT	GS1	*	Description
C507	DATE/TIME/PERIOD	М	R		
2005	Date or time or period function code qualifier	M an3	R	*	137 = Document/message date/time
2380	Date or time or period value	C an35	R		
2379	Date or time or period format code	C an3	R		102 = CCYYMMDD

Segment Notes:

To specify date, and/or time, or period.

© Copyright GS1 - 19 - Edition 2014

5. Segments Layout

Segment number: 8

SG2	- C	9 - RFF-DTM
RFF	- M	1 - Reference

Function:

To specify a reference.

		EDIFACT	GS1	*	Description
C506	REFERENCE	М	M		
1153	Reference code qualifier	M an3	М		AAN = Delivery schedule number APQ = Commercial account summary reference number AGG = Dispute number IV = Invoice number ON = Order number (buyer)
1154	Reference identifier	C an70	R		This number is the same number as in the BGM segment (DE 1004) of the message which is being aknowledged.
1156	Document line identifier	C an6	N		
4000	Reference version identifier	C an35	N		
1060	Revision identifier	C an6	N		

Segment Notes:

This segment is used to specify reference numbers related to the message which is being acknowledged.

Example:

RFF+ON:100001'

The message being acknowledged is an order.

5. Segments Layout

Segment number: 9

SG2	- C	9 - RFF-DTM
DTM	- C	9 - Date/time/period

Function:

To specify date, and/or time, or period.

		EDIFACT	GS1	*	Description
C507	DATE/TIME/PERIOD	М	M		
2005	Date or time or period function code qualifier	M an3	M	*	171 = Reference date/time
2380	Date or time or period value	C an35	R		The date/time indicated here is the same as the date/time in the DTM segment under BGM used with qualifier 137 of the message which is being acknowledged.
2379	Date or time or period format code	C an3	R		102 = CCYYMMDD 203 = CCYYMMDDHHMM

Segment Notes:

This segment is used to specify dates or periods relating to the previous RFF segment.

Example:

DTM+171:200208251000:203'

© Copyright GS1 - 21 - Edition 2014

5. Segments Layout

Segment number: 10

SG3 - C 9 - NAD

NAD - M 1 - Name and address

Function:

To specify the name/address and their related function, either by C082 only and/or unstructured by C058 or structured by C080 thru 3207.

51. dotal	ed by C080 thru 3207.	EDIFACT	GS1	*	Description
3035	Party function code qualifier	M an3	М		BY = Buyer SU = Supplier
C082	PARTY IDENTIFICATION DETAILS	С	Α		СС СМРРИО
3039	Party identifier	M an35	М		For identification of parties it is recommended to use GLN - Format n13.
1131	Code list identification code	C an17	N		
3055	Code list responsible agency code	C an3	R	*	9 = GS1
C058	NAME AND ADDRESS	С	0		This composite may only be used to fulfill the requirements of directive 2003/58/EC, article 4.
3124	Name and address description	M an35	M		
3124	Name and address description	C an35	0		
3124	Name and address description	C an35	0		
3124	Name and address description	C an35	0		
3124	Name and address description	C an35	0		
C080	PARTY NAME	С	D		
3036	Party name	M an35	M		Party Name in clear text.
3036	Party name	C an35	0		
3036	Party name	C an35	0		
3036	Party name	C an35	0		
3036	Party name	C an35	0		
3045	Party name format code	C an3	0		
C059	STREET	С	D		
3042	Street and number or post office box identifier	M an35	М		Building Name/Number and Street
3042	Street and number or post office box identifier	C an35	0		Name and/or P.O. Box.
3042	Street and number or post office box identifier	C an35	0		
3042	Street and number or post office box identifier	C an35	0		
3164	City name	C an35	D		City/Town name, clear text
C819	COUNTRY SUB-ENTITY DETAILS	С	D		
3229	Country sub-entity name code	C an9	0		
1131	Code list identification code	C an17	0		
3055	Code list responsible agency code	C an3	0		

5. Segments Layout

Segment number: 10

		EDIFACT	GS1	*	Description
3228	Country sub-entity name	C an70	0		County/State, clear text.
3251	Postal identification code	C an17	D		Postal Code
3207	Country name code	C an3	D		ISO 3166 two alpha code

Segment Notes:

This segment is used to identify the parties who exchanged the message which is being acknowlegded.

Example:

NAD+BY+5412345000013::9' NAD+SU+4012345500004::9'

Dependency Notes:

The following composites and data elements are only used when a coded name and address can not be used.

The affected composites and data elements are as follows:

C080 - C059 - 3164 - C819 - 3251 - 3207

© Copyright GS1 - 23 - Edition 2014

5. Segments Layout

Segment number: 11

SG4 - C 99999 - ERC-FTX-SG5

ERC - M 1 - Application error information

Function:

To identify the type of application error within a message.

		EDIFACT	GS1	*	Description
C901	APPLICATION ERROR DETAIL	М	M		Should it not be possible to provide a user code in this data element and a free form characteristic description is used in data element 9321, then it is recommended that the code value 'ZZZ' be put in data element 1131.
9321	Application error code	M an8	M		
1131	Code list identification code	C an17	0		ZZZ = Mutually defined
3055	Code list responsible agency code	C an3	D		91 = Assigned by supplier or supplier's agent 92 = Assigned by buyer or buyer's agent

Segment Notes:

This segment is used to identify the type of application error in the previously sent message.

Example:

ERC+NODAT::91'

The receiver did not get any dates in the application.

© Copyright GS1 - 24 - Edition 2014

5. Segments Layout

Segment number: 12

SG4 - C 99999 - ERC-FTX-SG5

FTX - C 1 - Free text

Function:

To provide free form or coded text information.

		EDIFACT	GS1	*	Description
4451	Text subject code qualifier	M an3	M		AAO = Error description (free text)
4453	Free text function code	C an3	0		1 = Text for subsequent use3 = Text for immediate use
C107	TEXT REFERENCE	С	D		This composite is only used when trading partners have agreed to use mutually defined code values.
4441	Free text value code	M an17	М		
1131	Code list identification code	C an17	0		
3055	Code list responsible agency code	C an3	D		86 = Assigned by party originating the message
C108	TEXT LITERAL	С	D		This composite is only used if coded text can not be used.
4440	Free text value	M an512	M		
4440	Free text value	C an512	0		
4440	Free text value	C an512	0		
4440	Free text value	C an512	0		
4440	Free text value	C an512	0		
3453	Language name code	C an3	D		This data element is only used when non coded free text has been provided in data element C108.
4447	Free text format code	C an3	N		

Segment Notes:

This segment is used to provide free text information related to the application error.

Example:

FTX+AAO+1+001::ZZZ'

© Copyright GS1 - 25 - Edition 2014

5. Segments Layout

Segment number: 13

 SG4
 - C
 99999 - ERC-FTX-SG5

 SG5
 - C
 9 - RFF-FTX

 RFF
 - M
 1 - Reference

Function:

To specify a reference.

		EDIFACT	GS1	*	Description
C506	REFERENCE	М	M		
1153	Reference code qualifier	M an3	M		AAN = Delivery schedule number AGG = Dispute number APQ = Commercial account summary reference number IV = Invoice number ON = Order number (buyer)
1154	Reference identifier	C an70	R		This number is the same number as in the BGM segment (DE 1004) of the message which is being acknowledged.
1156	Document line identifier	C an6	0		This number is the same number as in the LIN segment (DE 1082) of the message which is being aknowledged.
4000	Reference version identifier	C an35	N		
1060	Revision identifier	C an6	N		

Segment Notes:

This segment is used to specify reference numbers related to the message which is being acknowledged.

Example:

RFF+ON:652744:23'

The line being acknowlegded is line 23 of the order with number 652744.

5. Segments Layout

Segment number: 14

SG4	- C	99999 - ERC-FTX-SG5
SG5	- C	9 - RFF-FTX
FTX	- C	9 - Free text

Function:

To provide free form or coded text information.

		EDIFACT	GS1	*	Description
4451	Text subject code qualifier	M an3	M		AAO = Error description (free text)
4453	Free text function code	C an3	N		
C107	TEXT REFERENCE	С	N		
4441	Free text value code	M an17			
1131	Code list identification code	C an17			
3055	Code list responsible agency code	C an3			
C108	TEXT LITERAL	С	R		
4440	Free text value	M an512	M		
4440	Free text value	C an512	0		
4440	Free text value	C an512	0		
4440	Free text value	C an512	0		
4440	Free text value	C an512	0		
3453	Language name code	C an3	N		
4447	Free text format code	C an3	N		

Segment Notes:

This segment is used to provide free text information related to the application error.

Example:

FTX+AAO+++THE IDENTIFICATION NUMBER IS WRONG'

© Copyright GS1 - 27 - Edition 2014

5. Segments Layout

Segment number: 15

UNT - M 1 - Message trailer

Function:

To end and check the completeness of a message.

Notes:

1. 0062, the value shall be identical to the value in 0062 in the corresponding UNH segment.

		EDIFACT	GS1	*	Description
0074	Number of segments in a message	M n10	M		The total number of segments in the message is specified here.
0062	Message reference number	M an14	M		The message reference numbered detailed here should equal the one specified in the UNH segment.

Segment Notes:

This segment is a mandatory UN/EDIFACT segment. It must always be the last segment in the message.

Example:

UNT+11+ME000001'

© Copyright GS1 - 28 - Edition 2014

5. Segments Layout

Segment number: 16

UNZ	- M	1 - Interchange trailer	
F ation.			

Function:

To end and check the completeness of an interchange.

Notes:

1. 0020, the value shall be identical to the value in 0020 in the corresponding UNB segment.

		EDIFACT	GS1	*	Description
0036	Interchange control count	M n6	M		Number of messages or functional groups within an interchange.
0020	Interchange control reference	M an14	M		Identical to DE 0020 in UNB segment.

Segment Notes:

This segment is used to provide the trailer of an interchange.

DE 0036: If functional groups are used, this is the number of functional groups within the interchange. If functional groups are not used, this is the number of messages within the interchange.

UNZ+5+12345555'

© Copyright GS1 - 29 - Edition 2014

EANCOM® 2002 S4 Part II The Messages

APERAK Application error and acknowledgement message

6. Examples

Example 1

The following is an example of an APERAK message being sent to acknowledge the order number 652. The ORDERS message was sent on the 25th of August. The parties who exchanged the ORDERS message are the buyer with GLN 5412345000013 and the supplier with GLN 4012345500004.

UNH+ME00001+APERAK:D:01B:UN:EAN003'	Message header
BGM+305+10012+6'	Application Error and Acknowledgement number is 10012.
DTM+137:2002808301200:203'	The Application Error and Acknowledgement message was created at 12:00 on the 30th of August 2002.
RFF+ON:652'	The message being acknowledged is order number 652.
DTM+171+20020825:102'	The message being acknowledged was sent on the 25th of August 2002.
NAD+BY+5412345000013::9'	Buyer identified in the ORDERS message.
NAD+SU+4012345500004::9'	Supplier identified in the ORDERS message.
UNT+8+ME00001'	Total number of segments in the message

Example 2

The following is an example of an APERAK message being sent to report an error encountered in invoice number 2744. The INVOIC message was sent at 11:00 on the 23rd of August. The parties who exchanged the INVOIC message are the buyer with GLN 5412345000013 and the supplier with GLN 4012345500004.

equals 8.

UNH+MD00001+APERAK:D:01B:UN:EAN003'	Message header
BGM+305+10015+27'	Application Error and Acknowledgement number is 10015.
DTM+137:200208231200:203'	The Application Error and Acknowledgement message was created at 12:00 on the 23rd of August 2002.
RFF+IV:2744'	The message being acknowledged is invoice number 2744.
DTM+171+200208231100:203'	The message being acknowledged was sent at 11:00 on the 23rd of August 2002.
NAD+BY+5412345000013::9'	Buyer identified in the INVOIC message.
NAD+SU+4012345500004::9'	Supplier identified in the INVOIC message.
ERC+186::92'	The buyer reports a duplicate invoice number using the bilaterally agreed code 186.
UNT+9+ME00001'	Total number of segments in the message equals 9.

Note:

EANCOM® 2002 S4 Part II The Messages

APERAK Application error and acknowledgement message

6. Examples

The EDI interchange will include the UNB..UNZ segments and, if applicable, the UNG..UNE segments. (See part 1 section 5.7).

© Copyright GS1 - 31 - Edition 2016 Upd. 2021