# EANCOM<sup>®</sup> 2002 S4

# ORDRSP

## Purchase order response message

## Edition 2016 Upd. 2021

1. Introduction	2
2. Message Structure Chart	
3. Branching Diagram	
4. Segments Description	
5. Segments Layout	
6. Example(s)	

#### 1. Introduction

#### Status

MESSAGE TYPE	: ORDRSP
REFERENCE DIRECTORY	: D.01B
EANCOM® SUBSET VERSION	: 009

#### Definition

A message from a supplier to a buyer, responding to a Purchase Order message or a Purchase Order Change Request message.

#### **Principles**

A supplier may respond for one or more goods items or services.

The response may be:

- an acknowledgement of receipt and understanding of data content of the Purchase Order,
- a confirmation of acceptance of the Purchase Order,
- a proposal of amendment to the Purchase Order,
- a notification of non-acceptance for all or part of the Purchase Order.

A Purchase Order Response may refer to goods items or services related to one or more delivery schedules, calloffs, etc.

A Purchase Order Response for cross-border transactions may contain additional information for customs and/or statistical purposes.

A Purchase Order Response may contain details for transport and destination as well as delivery patterns.

A buyer's Purchase Order may be responded to by one or more response messages, according to business practice.

#### **Description of the message**

For guidance, the following principles serve to remove ambiguity in the application of an EDI Purchase Order Response.

1. Under accepted commercial practice in many industries, a Purchase Order, subsequent to being received by the supplier, is acknowledged by a response document indicating the supplier's acceptance of all, or part, or none of the buyer's order, and indicating where appropriate any changes requested to be made to the Purchase Order by the supplier to fulfil that order.

Any change requested by the supplier to a Purchase Order may be acknowledged by the buyer by transmitting a new Purchase Order or a Purchase Order Change Request. Agreement on exact procedures should be reached between trading partners and this agreement may be included in the interchange agreement.

When acknowledging a Purchase Order Response, the new Purchase Order or the Purchase Order Change Request will refer to the original Purchase Order. The new Purchase Order or Purchase Order Change Request will modify the original Purchase Order data when relevant, taking into account the supplier's reply in the Purchase Order Response.

- 2. Acknowledgement, confirmation and proposed amendments may be mixed within the message by using the appropriate identifier in the BGM and LIN segments.
- 3. The only segments and data elements required in the Purchase Order Response are those:

#### 1. Introduction

- Marked in the branching diagram of the Purchase Order as mandatory, including the two repetitions of NAD identifying the buyer and the supplier.
- Changing the previous instructions, adding clarification or any other terms, in the heading section or detail section. If segments below LIN are changed then all segments below LIN must be re-transmitted. It is not an error to re-transmit unchanged data.

## 2. Message Structure Chart

				~			
	UNA		1	С	1		Service string advice
	UNB		2	М	1	-	Interchange header
	Purcha	ise C	Orde	r Res	sponse Headii	ng	Section
	UNH		3	М	1		Message header
	BGM		4	M	1		Beginning of message
	DTM		5	M	35		Date/time/period
	PAI		6	C	1		Payment instructions
	ALI		7	č	5		Additional information
	FTX		8	č	99		Free text
	_SG1		0	c	9999		RFF-DTM
	RFF		9	M			Reference
			-		1 5		
	_DTM _SG3	*	10	C	5 99		Date/time/period NAD-LOC-FII-SG4-SG6
	NAD		11		99 1		
	LOC		12		25		Name and address Place/location identification
	FII		13				
	_SG4	+	13	C	5 99		Financial institution information RFF
	_3G4 _RFF		14	-	1		Reference
	_SG6		14	C	5		CTA-COM
	CTA		15		5 1		Contact information
	_COM				5		
-			16	C	5 5		Communication contact TAX-MOA
	_SG7		17	-			
	TAX _MOA		17		1		Duty/tax/fee details
	_INIOA _SG8		10	c	1 5		Monetary amount CUX-DTM
			10				
	CUX _DTM		19 20		1 5		Currencies
	_SG9		20	c	10		Date/time/period PAT-DTM-PCD-MOA
	PAT	Х	21	-	1		Payment terms basis
	DTM	Λ	22		5		Date/time/period
	PCD		23		1		Percentage details
	_MOA		24		1		Monetary amount
	_SG10		- ·	č	10		TDT-SG11
	TDT		25		1		Details of transport
	_SG11	*		С	10		LOC-DTM
	LOC		26		1		Place/location identification
	_DTM	+	27		5		Date/time/period
	_SG12			С	5		TOD-LOC
	TOD		28	М	1	-	Terms of delivery or transport
	LOC		29	С	2		Place/location identification
	_SG13	+		С	99	-	PAC-MEA-SG14
	PAC	+	30	Μ	1	-	Package
	MEA		31	С	5	-	Measurements
	_SG14	+		С	99	-	PCI-RFF-DTM-GIN
	PCI	+	32		1		Package identification
	RFF	+	33		1		Reference
	DTM	+	34		5		Date/time/period
	_GIN	+	35		99		Goods identity number
<b></b>	_SG15	+		С	10		EQD
	_EQD	+	36		1		Equipment details
	_SG19		<u> </u>	С	99		ALC-ALI-DTM-SG20-SG21-SG22-SG23-SG24
	ALC		37		1		Allowance or charge
	ALI		38		5		Additional information
	DTM		39		5		Date/time/period
	_SG20		40	С	1		QTY-RNG
	QTY _RNG		40 41		1 1		Quantity Pange details
	_SG21		41	C	1		Range details PCD-RNG
1	-0921			U		-	

## 2. Message Structure Chart

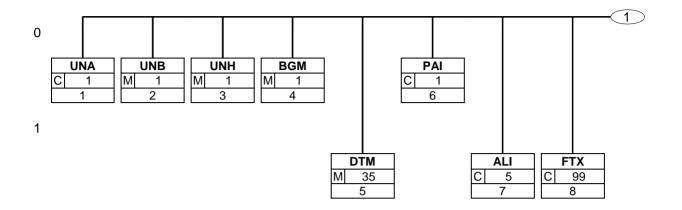
RNG 43 SG22 MOA 44 RNG 44 SG23 RTE 44 RNG 43 SG24 TAX 44	2 M 1 3 C 2 4 M 1 5 C 1 6 M 1 7 C 1 7 C 5 8 M 1 9 C 1	- - - - - - - - - - - -	Percentage details Range details MOA-RNG Monetary amount Range details RTE-RNG Rate details Range details TAX-MOA Duty/tax/fee details Monetary amount
Purchase Ord	ler Resp	onse Detail Se	ction
SG26         LIN         50           PIA         51           IMD         52           MEA         53           QTY         54           ALI         +         55           GIN         56           MOA         57           GIN         58           QVR         59           FTX         60           SG30         *           PRI         67           DTM         46           SG31         64           DTM         63           SG32         *           PAC         64           DTM         63           SG32         *           PAC         64           DTM         74           SG34         PCI           PCI         69           RFF         70           DTM         72           SG35         1000           LOC         73           SG36         74           SG37         74           SG36         74           SG40         75           SG41         84	2129999531119211159159155911599115911591559115911	200000       -         25       -         39       -         39       -         35       -         0       -         35       -         0       -         35       -         0       -         000       -         29       -         25       -         39       -         25       -         39       -         39       -         39       -         39       -         39       -         39       -         39       -         39       -         39       -         39       -         39       -         39       -         39       -         399       -         399       -         399       -         399       -         399       -         399       -         399       -         399       -         399       -         399 <td>LIN-PIA-IMD-MEA-QTY-ALI-DTM-MOA-GIN-QVR-FTX-SG30-SG31- Line item Additional product id Item description Measurements Quantity Additional information Date/time/period Monetary amount Goods identity number Quantity variances Free text PRI-CUX-DTM Price details Currencies Date/time/period RFF-DTM Reference Date/time/period PAC-MEA-QTY-SG34 Package Measurements Quantity PCI-RFF-DTM-GIN Package identification Reference Date/time/period Goods identity number LOC-QTY-DTM Place/location identification Quantity Place/location identification Quantity Place/location identification Quantity Place/location identification Quantity Date/time/period TAX-MOA Duty/tax/fee details Monetary amount NAD-SG40 Name and address CTA-COM Contact information Communication contact ALC-ALI-DTM-SG42-SG43-SG44-SG45-SG46 Allowance or charge Additional information Date/time/period QTY-RNG</td>	LIN-PIA-IMD-MEA-QTY-ALI-DTM-MOA-GIN-QVR-FTX-SG30-SG31- Line item Additional product id Item description Measurements Quantity Additional information Date/time/period Monetary amount Goods identity number Quantity variances Free text PRI-CUX-DTM Price details Currencies Date/time/period RFF-DTM Reference Date/time/period PAC-MEA-QTY-SG34 Package Measurements Quantity PCI-RFF-DTM-GIN Package identification Reference Date/time/period Goods identity number LOC-QTY-DTM Place/location identification Quantity Place/location identification Quantity Place/location identification Quantity Place/location identification Quantity Date/time/period TAX-MOA Duty/tax/fee details Monetary amount NAD-SG40 Name and address CTA-COM Contact information Communication contact ALC-ALI-DTM-SG42-SG43-SG44-SG45-SG46 Allowance or charge Additional information Date/time/period QTY-RNG
	4 M 1		Quantity

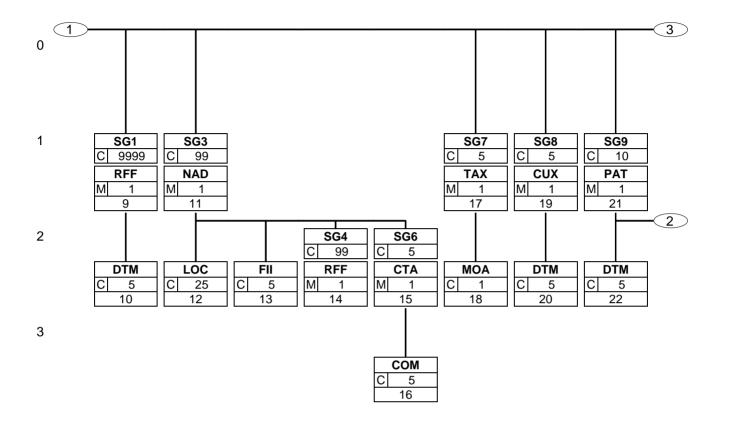
## 2. Message Structure Chart

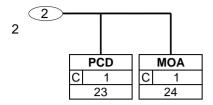
	85 C	1	<ul> <li>Range details</li> </ul>
SG43	С	1	- PCD-RNG
PCD	86 M	1	<ul> <li>Percentage details</li> </ul>
	87 C	1	- Range details
SG44	С	2	- MOA-RNG
MOA	88 M	1	<ul> <li>Monetary amount</li> </ul>
	89 C	1	- Range details
SG45	С	1	- RTE-RNG
RTE	90 M	1	- Rate details
	91 C	1	<ul> <li>Range details</li> </ul>
SG46	С	5	- TAX-MOA
TAX	92 M	1	<ul> <li>Duty/tax/fee details</li> </ul>
MOA	93 C	1	- Monetary amount
SG47	С	10	- TDT
LTDT	94 M	1	<ul> <li>Details of transport</li> </ul>
Purchase	e Order Re	sponse	e Summary Section

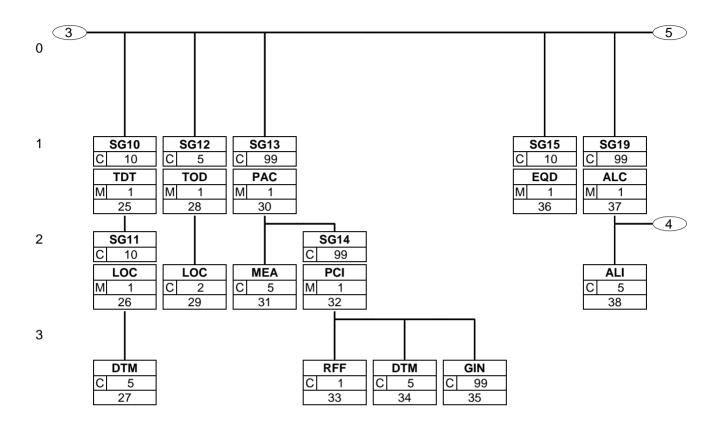
UNS	95 M	1	- Section control
MOA	96 C	12	<ul> <li>Monetary amount</li> </ul>
CNT	97 C	10	- Control total
UNT	98 M	1	<ul> <li>Message trailer</li> </ul>
UNZ	99 M	1	- Interchange trailer

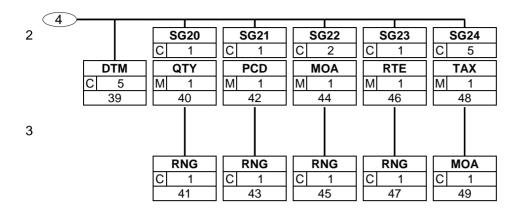
## EANCOM® 2002 S4Part IIORDRSPPurchase order response message

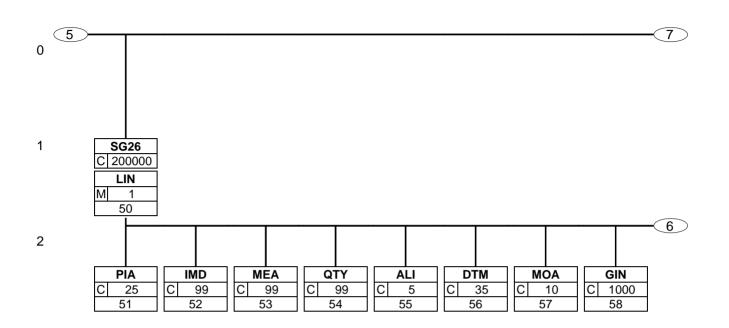


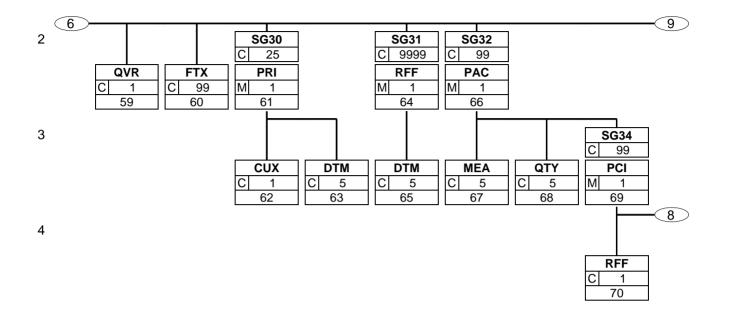


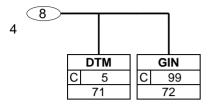


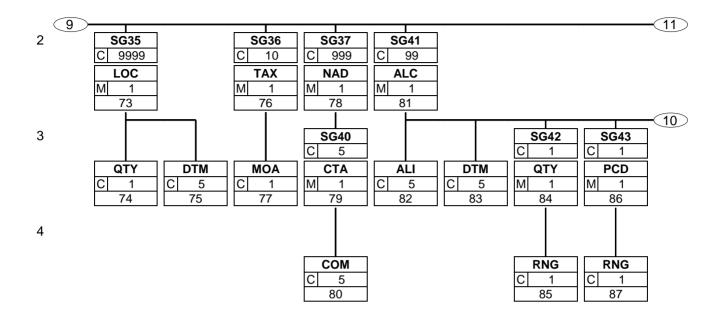


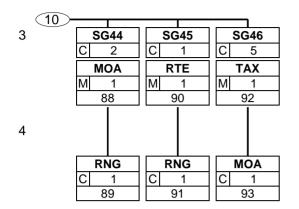


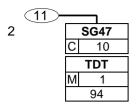


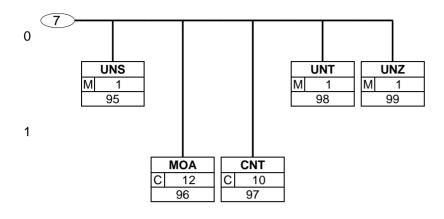












UNA - C 1	- Service string advice
	This segment is used to inform the receiver of the interchange that a set of service string characters which are different to the default characters are being used.
UNB - M 1	- Interchange header
	This segment is used to envelope the interchange, as well as to identify both, the party to whom the interchange is sent and the party who has sent the interchange. The principle of the UNB segment is the same as a physical envelope which covers one or more letters or documents, and which details, both the address where delivery is to take place and the address from where the envelope has come.

#### Purchase Order Response Heading Section

UNH	- M	1	- Message header
			This segment is used to head, identify and specify a message.
BGM	- M	1	- Beginning of message
			This segment is used to indicate the type and function of a message and to transmit the identifying number.
DTM	- M	35	- Date/time/period
			This segment is used to specify dates/times relating to the Purchase Order Response, or if required, dates relating to the delivery or collection of the goods.
PAI	- C	1	- Payment instructions
			This segment is used to indicate payment instructions, which may be used or imposed by the party issuing the order.
ALI	- C	5	- Additional information
			This segment is used to specify any additional information related to the complete purchase order response message.
FTX	- C	99	- Free text
			This segment is used to provide any free text information related to the complete purchase order response message.
SG1	- C	9999	- RFF-DTM
			A group of segments for giving references and where necessary, their dates, relating to the whole message, e.g. contract number, import/export licence number, reservation number.
RFF	- M	1	- Reference
			This segment is used to refer to the Purchase Order or Purchase Order Change Request to which the Purchase Order Response is responding.
DTM	- C	5	- Date/time/period
			This segment is used to specify dates relating to the references given in the preceding RFF segment.
SG3	- C	99	- NAD-LOC-FII-SG4-SG6
NAD	- M	1	A group of segments identifying the parties with associated information. - Name and address
			This segment is used to identify the trading partners involved in the Purchase Order Response. Identification of the buyer and supplier of goods and services is mandatory using DE's 3035 and C082. Additional parties can be identified as a clarification or correction to a previously sent Purchase Order or Purchase Order Change Request.
LOC	- C	25	- Place/location identification
			This segment is used to indicate any location related to the party specified in the NAD segment.

FII	- C	5	- Financial institution information
			The segment is used to identify financial institution information related to the party identified in the NAD segment.
SG4	- C	99	- RFF
RFF	- M	1	A group of segments giving references only relevant to the specified party rather than the whole order response. - Reference
			This segment is used to specify references related to the party specified in the previous NAD segment.
SG6	- C	5	- CTA-COM
			A group of segments giving contact details of the specific person or department within the party identified in the NAD segment.
СТА	- M	1	- Contact information
			This segment is used to identify contact details for the party specified in the NAD segment.
COM	- C	5	- Communication contact
			This segment identifies the communications number, and type of communications, for the person or department identified in the preceding CTA segment.
SG7	- C	5	- TAX-MOA
ТАХ	- M	1	A group of segments specifying tax related information. - Duty/tax/fee details
			This segment is used in the Purchase Order Response to provide a correction or clarification to previously sent tax information.
MOA	- C	1	- Monetary amount
SG8	- C	5	This segment is used to indicate tax amounts for the previous TAX segment. - <b>CUX-DTM</b>
			A group of segments specifying the currencies and related dates/periods valid for the whole order response.
CUX	- M	1	- Currencies
			This segment is used to specify currency information for the complete purchase order response.
DTM	- C	5	- Date/time/period
			This segment is used to specify dates related to the previous CUX segment.
SG9	- C	10	- PAT-DTM-PCD-MOA
			A group of segments specifying the terms of payment applicable for the whole order response.
PAT	- M	1	- Payment terms basis
			This segment is used by the issuer of the order response to indicate terms of payment which are particular to the currently referenced order only.
DTM	- C	5	- Date/time/period
			This segment is used to specify any dates associated with the payment terms.
PCD	- C	1	- Percentage details
			This segment is used to specify percentages related to the payment terms.
MOA	- C	1	- Monetary amount
			This segment is used to specify monetary values related to the payment terms.
SG10	- C	10	- TDT-SG11
			A group of segments identifying the mode and means of transport, location and relevant dates and times for transportation, relating to the whole order response.

TDT - M	1	- Details of transport
		This segment is used in the Purchase Order Response to provide a change or correction to the transportation information provided in a previous Purchase Order or Purchase Order Change Request.
<b>SG11</b> - C	10	- LOC-DTM
		A group of segments giving the location and date/time information relative to the transportation.
LOC - M	1	- Place/location identification
		This segment is used to specify any locations related to the TDT segment.
DTM - C	5	- Date/time/period
		This segment is used to provide dates related to the transport details specified in the TDT segment.
<b>SG12</b> - C	5	- TOD-LOC
		A group of segments indicating the terms of delivery for the whole order response.
TOD - M	1	- Terms of delivery or transport
		This segment is used in the Purchase Order Response to provide a change or correction to the terms of delivery information provided in a previous Purchase Order or Purchase Order Change Request.
LOC - C	2	- Place/location identification
		This segment is used to identify a location related to the terms of delivery.
<b>SG13</b> - C	99	- PAC-MEA-SG14
PAC - M	1	A group of segments identifying the packaging, and marks and numbers for goods referenced by the whole order response. - Package
		This segment is used to specify the number and type of packages for the whole message.
MEA - C	5	- Measurements
<b>SG14</b> - C	99	- PCI-RFF-DTM-GIN
PCI - M	1	A group of segments specifying the markings and labels on individual physical units. - Package identification
		This segment is used to identify markings on the packaging of the product being invoiced.
RFF - C	1	- Reference
		This segment is used to specify any references, which relate to the package identification, e.g. master label number.
DTM - C	5	- Date/time/period
		This segment is used to specify dates relating to the references given in the preceding RFF segment.
GIN - C	99	- Goods identity number
		This segment is used to provide identification numbers relevant to the packaging unit and level identified in the PAC segment.
<b>SG15</b> - C	10	- EQD
		A group of segments providing information relating to equipment identification and ownership, relating to the whole order response.
EQD - M	1	- Equipment details
		This segment is used to provide information on equipment which will be used in the despatch of the products ordered.

<b>SG19</b> - C	99	- ALC-ALI-DTM-SG20-SG21-SG22-SG23-SG24
		A group of segments specifying allowances and charges for the whole order response. Allowances and charges in the heading section of a message are independent from those in the detail section, e.g. ALC at detail level does not override ALC at heading level.
ALC - M	1	- Allowance or charge
		This segment is used to specify any allowances or charges related to the complete order response.
ALI - C	5	- Additional information
		This segment is used to indicate any special conditions related to the allowances and/or charges specified in the ALC segment.
DTM - C	5	- Date/time/period
		This segment is used to indicate any dates related to the allowances or/charges information specified in the ALC segment.
<b>SG20</b> - C	1	- QTY-RNG
		A group of segments specifying the quantity of the allowance or charge with its measure unit specifier. A range to which the allowance or charge applies may be specified, e.g. an allowance of a free quantity of 20 pieces may be specified if the goods quantity ordered is greater than 1000 pieces.
QTY - M	1	- Quantity
		This segment is used to specify quantity allowance/charge information.
RNG - C	1	- Range details
		This segment is used to specify ranges, which apply to the previous QTY segment.
<b>SG21</b> - C	1	- PCD-RNG
		A group of segments specifying the percentage for the allowance or charge, e.g. The allowance/charge amount is calculated as 5% of the goods value or a price reduction of 5% may be specified if the goods quantity ordered is within the range 5 tons to 10 tons.
PCD - M	1	- Percentage details
		This segment is used to specify percentage allowance/charge information.
RNG - C	1	- Range details
		This segment is used to specify ranges, which apply to the previous PCD segment.
<b>SG22</b> - C	2	- MOA-RNG
		A group of segments specifying a monetary amount for an allowance or charge. A range to which the allowance or charge applies can be specified, e.g. an allowance of 5000 EUR may be specified if goods value ordered is greater than 100000 EUR.
MOA - M	1	- Monetary amount
		This segment is used to specify monetary amount allowance/charge information.
RNG - C	1	- Range details
		This segment is used to specify ranges, which apply to the previous MOA segment.
<b>SG23</b> - C	1	- RTE-RNG
		A group of segments specifying the rate per unit and basis to which the allowance or charge applies, e.g. The allowance/charge amount is 3 EUR per 10 tons.
RTE - M	1	- Rate details
		This segment is used to specify rate allowance/charge information.
RNG - C	1	- Range details
		This segment is used to specify ranges, which apply to the previous RTE segment.
<b>SG24</b> - C	5	- TAX-MOA
		A group of segments specifying tax related information for the allowance or charge.

TAX - M	1	- Duty/tax/fee details
		This segment is used to specify tax information related to the allowance or charge information for the full message.
MOA - C	1	- Monetary amount
		This segment is used to specify monetary amounts related to the tax segment.
Purchase	Order Resp	onse Detail Section
<b>SG26</b> - C	200000	- LIN-PIA-IMD-MEA-QTY-ALI-DTM-MOA-GIN-QVR-FTX-SG30-SG31-SG32-SG35- SG36-SG37-SG41-SG47
		A group of segments providing details of the individual ordered items. This Segment group may be repeated to give sub-line details.
LIN - M	1	- Line item
		This segment is used to identify the product being responded to by means of an GTIN.
PIA - C	25	- Additional product id
		This segment is used to specify additional or substitutional item identification codes such as a buyers, or sellers item number.
IMD - C	99	- Item description
		This segment is used to describe the current line item.
MEA - C	99	- Measurements
		This segment is used to specify the actual physical dimensions of the product being ordered where that product is sold in variable lengths or volumes.
QTY - C	99	- Quantity
		This segment is used to specify quantity information related to the current line item.
ALI - C	5	- Additional information
		This segment is used to specify any additional information related to the current line item.
DTM - C	35	- Date/time/period
		This segment is used to specify any dates related to the current line item.
MOA - C	10	- Monetary amount
		This segment can be used for two purposes, firstly, when allowances/charges are involved, to indicate net amounts for the line, and secondly, to provide valuation amounts, e.g., customs value.
GIN - C	1000	- Goods identity number
		This segment is used to indicate individual numbers, or a range of numbers, to be printed on coupons or gift cheques.
QVR - C	1	- Quantity variances
		This segment is used to specify quantity variances and reasons for variances between what was ordered and what is available as specified in the QTY segment at line level.
FTX - C	99	- Free text
		This segment is used to specify any special requirements for the current line item.
<b>SG30</b> - C	25	- PRI-CUX-DTM
		A group of segments identifying the relevant pricing information for the goods or services ordered.
PRI - M	1	- Price details
		This segment is used to provide price information for the current line item.

CUX - C	1 -	Currencies
		This segment is used to specify currency data related to the previous PRI segment.
DTM - C	5 -	Date/time/period
		This segment is used to specify the dates (and possibly times) associated with the price of the currently identified product.
<b>SG31</b> - C	9999 -	RFF-DTM
		A group of segments giving references and where necessary, their dates, relating to the line item.
RFF - M	1 -	Reference
		This segment is used to specify any references, which are applicable to the current line item only. References stated here will override those specified in the heading section when the same qualifier is used.
DTM - C	5 -	Date/time/period
		This segment is used to specify dates and times associated with the preceding RFF segment.
<b>SG32</b> - C	99 -	PAC-MEA-QTY-SG34
PAC - M	1	A group of segments identifying the packaging, and marks and numbers for goods referenced in the line item.
PAC - IVI	-	Package
MEA - C	5 .	This segment is used to indicate the packaging details for the current line item. Measurements
	5 -	This segment is used to specify the actual physical dimensions of the product being
	_	ordered where that product is sold in variable lengths or volumes.
QTY - C	5 -	Quantity
		This segment is used to specify the total quantity per pack.
<b>SG34</b> - C	99 -	PCI-RFF-DTM-GIN
PCI - M	1 -	A group of segments specifying the markings and labels on individual physical units. Package identification
		This segment is used to detail markings and labels on the packaging for the current line item.
RFF - C	1 -	Reference
		This segment is used to provide references associated with the PCI segment.
DTM - C	5 -	Date/time/period
		This segment is used to specify dates and times associated with the preceding RFF segment.
GIN - C	99 -	Goods identity number
		This segment is used to indicate numbers, which are to be marked on the packages for the current line item.
<b>SG35</b> - C	9999 -	LOC-QTY-DTM
		A group of segments specifying destination and quantity details for consignments involving multi destination deliveries.
LOC - M	1 -	Place/location identification
		This segment is used to identify the location of delivery for a split delivery order.
QTY - C	1 -	Quantity
		This segment is used to indicate the delivery quantity for the delivery location specified in the previous LOC segment. The total of all quantities specified in segment group 35 for the line, must equal the value for the total quantity detailed in the QTY segment at line level.

DTM - C	5	- Date/time/period
		This segment is used to indicate the date, time or period on which the split delivery will take place to the location identified in the LOC segment.
<b>SG36</b> - C	10	- TAX-MOA
TAX - M	1	A group of segments specifying tax related information. - Duty/tax/fee details
		This segment is used to identify the type and rate of tax that is applicable for the current line item. This segment is only used if the tax rate at line level differs from the rate specified in the header section.
MOA - C	1	- Monetary amount
		This segment is used to indicate tax amounts related to the preceding TAX segment.
<b>SG37</b> - C	999	- NAD-SG40
NAD - M	1	A group of segments identifying the parties with associated information, relevant to the line item only. - Name and address
NAD - W	ļ	
		This segment is used to specify the ultimate (end) customer for the current line item, i.e., the party sending the order will in turn sell the goods to, or the party on whose behalf the buyer is acting as an agent.
<b>SG40</b> - C	5	- CTA-COM
CTA - M	1	A group of segments giving contact details of the specific person or department within the party identified in the NAD segment. - Contact information
CTA - M	I	
		This segment is used to provide contact and communications information for the ultimate customer identified in the NAD segment.
COM - C	5	- Communication contact
		This segment is used to identify the communications number and the type of communications used for the person or department identified in the CTA segment.
<b>SG41</b> - C	99	- ALC-ALI-DTM-SG42-SG43-SG44-SG45-SG46
		A group of segments specifying allowances and charges for the line item. Allowances and charges in the heading section of a message are independent from those in the detail section, e.g. ALC at detail level does not override ALC atheading level.
ALC - M	1	- Allowance or charge
		This segment is used to specify any allowances or charges for the current line item.
ALI - C	5	- Additional information
		This segment is used to indicate any special conditions related to the allowance and/or charge specified in the ALC segment.
DTM - C	5	- Date/time/period
		This segment is used to specify any dates which are related to the allowances and/ or charges detailed in the ALC segment.
<b>SG42</b> - C	1	- QTY-RNG
		A group of segments specifying the quantity of the allowance or charge with its measure unit specifier. A range to which the allowance or charge applies may be specified, e.g. an allowance of a free quantity of 20 pieces may be specified if the goods quantity ordered is greater than 1000 pieces.
QTY - M	1	- Quantity
		This segment is used to specify quantity allowance/charge information.
RNG - C	1	- Range details
		This segment is used to specify ranges, which apply to the previous QTY segment.

<b>SG43</b> - C	1	- PCD-RNG
		A group of segments specifying the percentage for the allowance or charge, e.g. The allowance/charge amount is calculated as 5% of the goods value or a price reduction of 5% may be specified if the goods quantity ordered is within the range 5 tons to 10 tons.
PCD - M	1	- Percentage details
		This segment is used to specify percentage allowance/charge information.
RNG - C	1	- Range details
		This segment is used to specify ranges, which apply to the previous PCD segment.
<b>SG44</b> - C	2	- MOA-RNG
		A group of segments specifying a monetary amount for an allowance or charge. A range to which the allowance or charge applies can be specified, e.g. an allowance of 5000 EUR may be specified if goods value ordered is greater than 100000 EUR.
MOA - M	1	- Monetary amount
		This segment is used to specify monetary amount allowance/charge information.
RNG - C	1	- Range details
		This segment is used to specify ranges, which apply to the previous MOA segment.
<b>SG45</b> - C	1	- RTE-RNG
RTE - M	1	A group of segments specifying the rate per unit and basis to which the allowance or charge applies, e.g. The allowance/charge amount is 3 EUR per 10 tons. - Rate details
	1	
	1	This segment is used to specify rate allowance/charge information.
RNG - C	1	- Range details
0040	-	This segment is used to specify ranges which apply to the previous RTE segment.
<b>SG46</b> - C	5	- TAX-MOA
TAX - M	1	A group of segments specifying tax related information for the allowance or charge. - Duty/tax/fee details
		This segment is used to specify any taxes or duties, which related to the allowance or charge for the current line item.
MOA - C	1	- Monetary amount
		This segment is used to specify monetary amounts related to the previous TAX segment.
<b>SG47</b> - C	10	- TDT
		A group of segments identifying the mode and means of transport, relating to the line item, where this is different to or not specified within the heading section.
TDT - M	1	- Details of transport
		This segment may be used to specify transport information for the current line item, such as requesting an express transport service. It overrides any transport details specified in the TDT segment at the heading level of the message.
<u>Purchase</u>	Order Resp	oonse Summary Section
UNS - M	1	- Section control
		This segment is used to separate the detail and summary sections of the message.
MOA - C	12	- Monetary amount
		This segment is used to indicate total amounts for the purchase order response.
CNT - C	10	- Control total

This segment is used to provide message control totals.

UNT - M 1	- Message trailer
	This segment is a mandatory UN/EDIFACT segment. It must always be the last segment in the message.
UNZ - M 1	- Interchange trailer
	This segment is used to provide the trailer of an interchange.

This section describes each segment used in the EANCOM<sup>®</sup> Purchase order response message. The original EDIFACT segment layout is listed. The appropriate comments relevant to the EANCOM<sup>®</sup> subset are indicated.

#### Notes:

- 1. The segments are presented in the sequence in which they appear in the message. The segment or segment group tag is followed by the (M)andatory / (C)onditional indicator, the maximum number of occurrences and the segment description.
- 2. Reading from left to right, in column one, the data element tags and descriptions are shown, followed by in the second column the EDIFACT status (M or C), the field format, and the picture of the data elements. These first pieces of information constitute the original EDIFACT segment layout.

Following the EDIFACT information, EANCOM<sup>®</sup> specific information is provided in the third, fourth, and fifth columns. In the third column a status indicator for the use of (C)onditional EDIFACT data elements (see 2.1 through 2.3 below), in the fourth column the restricted indicator (see point 3 on the following page), and in the fifth column notes and code values used for specific data elements in the message.

- 2.1 (M)andatory data elements in EDIFACT segments retain their status in EANCOM<sup>®</sup>.
- 2.2 Additionally, there are five types of status for data elements with a (C)onditional EDIFACT status, whether for simple, component or composite data elements. These are listed below and can be identified when relevant by the following abbreviations:

- REQUIRED	R	Indicates that the entity is required and must be sent.
- ADVISED	Α	Indicates that the entity is advised or recommended.
- DEPENDENT	D	Indicates that the entity must be sent in certain conditions, as defined by the relevant explanatory note.
- OPTIONAL	0	Indicates that the entity is optional and may be sent at the discretion of the user.
- NOT USED	Ν	Indicates that the entity is not used and should be omitted.

- 2.3 If a composite is flagged as **N**, **NOT USED**, all data elements within that composite will have blank status indicators assigned to them.
- 3. Status indicators detailed in the fourth column which directly relate to the code values detailed in the fifth **column** may have two values:

- RESTRICTED	*	A data element marked with an asterisk (*) in the fourth column indicates that the listed codes in column five are the only codes available for use with this data element, in this segment, in this message.
- OPEN		All data elements where coded representation of data is possible and a restricted set of code values is not indicated are open (no asterisk in fourth column). The available codes are listed in the EANCOM <sup>®</sup> Data Elements and Code Sets Directory. Code values

4. Different colours are used for the code values in the segment details: restricted codes are in red and open codes in blue.

or type of code to be used.

may be given as examples or there may be a note on the format

Segment number: 1

-			
UNA	- C	1 - Service string advice	

Function:

The service string advice shall begin with the upper case characters UNA immediately followed by six characters in the order shown below. The space character shall not be used in positions 010, 020, 040, 050 or 060. The same character shall not be used in more than one position of the UNA.

		EDIFACT	GS1	*	Description
UNA1	Component data element separator	M an1	М	*	Used as a separator between component data elements contained within a composite data element (default value: ":")
UNA2	Data element separator	M an1	М	*	Used to separate two simple or composite data elements (default value: "+")
UNA3	Decimal mark	M an1	М	*	Used to indicate the character used for decimal notation (default value:".")
UNA4	Release character	M an1	М	*	Used to restore any service character to its original specification (value: "?").
UNA5	Repetition separator	M an1	М	*	Used to indicate the character used for repetition separation (value: " * ").
UNA6	Segment terminator	M an1	М	*	Used to indicate the end of segment data (default value: " ' ")

Segment Notes:

This segment is used to inform the receiver of the interchange that a set of service string characters which are different to the default characters are being used.

When using the default set of service characters, the UNA segment need not be sent. If it is sent, it must immediately precede the UNB segment and contain the four service string characters (positions UNA1, UNA2, UNA4 and UNA6) selected by the interchange sender.

Regardless of whether or not all of the service string characters are being changed every data element within this segment must be filled, (i.e., if some default values are being used with user defined ones, both the default and user defined values must be specified).

When expressing the service string characters in the UNA segment, it is not necessary to include any element separators.

The use of the UNA segment is required when using a character set other than level A. UNA:+.?\*'

Segment number: 2

		<b>A 1 1 1 1 1 1 1 1 1 1</b>	
UNB	- M	1 - Interchange header	

Function:

To identify an interchange.

Notes:

1. S001/0002, shall be '4' to indicate this version of the syntax.

2. The combination of the values carried in data elements S002, S003 and 0020 shall be used to identify uniquely the interchange, for the purpose of acknowledgement.

		EDIFACT	GS1	*	Description
S001	SYNTAX IDENTIFIER	М	М		See Part I chapter 5.2.7 and segment notes.
0001	Syntax identifier	M a4	Σ	*	UNOA = UN/ECE level A UNOB = UN/ECE level B UNOC = UN/ECE level C UNOD = UN/ECE level D UNOE = UN/ECE level E UNOF = UN/ECE level F UNOG = UN/ECE level G UNOH = UN/ECE level H UNOI = UN/ECE level I UNOJ = UN/ECE level X UNOW = UN/ECE level X UNOY = UN/ECE level Y
0002	Syntax version number	M an1	М	*	4 = Version 4
0080	Service code list directory version number	C an6	Ν		
0133	Character encoding, coded	C an3	Ν		
S002	INTERCHANGE SENDER	М	М		
0004	Interchange sender identification	M an35	М		GLN (n13)
0007	Identification code qualifier	C an4	R	*	14 = <mark>GS</mark> 1
8000	Interchange sender internal identification	C an35	0		
0042	Interchange sender internal sub-identification	C an35	Ν		
S003	INTERCHANGE RECIPIENT	М	М		
0010	Interchange recipient identification	M an35	М		GLN (n13)
0007	Identification code qualifier	C an4	R	*	14 = <mark>GS</mark> 1
0014	Interchange recipient internal identification	C an35	0		
0046	Interchange recipient internal sub-identification	C an35	Ν		
S004	DATE AND TIME OF PREPARATION	М	М		
0017	Date	M n8	М		CCYYMMDD
0019	Time	M n4	М		ННММ
0020	Interchange control reference	M an14	М		Unique reference identifying the interchange. Created

#### Segment number: 2

		EDIFACT	GS1	*	Description
					by the interchange sender.
S005	RECIPIENT REFERENCE/ PASSWORD DETAILS	С	0		
0022	Recipient reference/password	M an14	М		
0025	Recipient reference/password qualifier	C an2	0		
0026	Application reference	C an14	0		Message identification if the interchange contains only one type of message.
0029	Processing priority code	C a1	0		A = Highest priority
0031	Acknowledgement request	C n1	0		1 = Requested
0032	Interchange agreement identifier	C an35	0	*	EANCOM
0035	Test indicator	C n1	0		1 = Interchange is a test

Segment Notes:

This segment is used to envelope the interchange, as well as to identify both, the party to whom the interchange is sent and the party who has sent the interchange. The principle of the UNB segment is the same as a physical envelope which covers one or more letters or documents, and which details, both the address where delivery is to take place and the address from where the envelope has come.

S001: The character encoding specified in basic code table of ISO/IEC 646 (7-bit coded character set for information interchange) shall be used for the interchange service string advice (if used) and up to and including the composite data element S001 'Syntax identifier' in the interchange header. The character repertoire used for the characters in an interchange shall be identified from the code value of data element 0001 in S001 'Syntax identifier' in the interchange not apply to objects and/or encrypted data.

The default encoding technique for a particular repertoire shall be the encoding technique defined by its associated character set specification.

DE 0001: The recommended (default) character set for use in EANCOM® for international exchanges is character set A (UNOA). Should users wish to use character sets other than A, an agreement on which set to use should be reached on a bilateral basis before communications begin.

DE 0004, 0008, 0010 and 0014: Within EANCOM® the use of the Global Location Number (GLN) is recommended for the identification of the interchange sender and recipient.

DE 0008: Identification (e.g. a division) specified by the sender of the interchange, to be included if agreed, by the recipient in response interchanges, to facilitate internal routing.

DE 0014: The address for routing, provided beforehand by the interchange recipient, is used by the interchange sender to inform the recipient of the internal address, within the latter's systems, to which the interchange should be routed. It is recommended that the GLN be used for this purpose.

DE 0007: Identification (e.g. a division) specified by the recipient of the interchange, to be included if agreed, by the sender in response interchanges, to facilitate internal routing.

DE S004: The date and time specified in this composite should be the date and time at which the interchange sender prepared the interchange. This date and time may not necessarily be the same as the date and time of contained messages.

DE 0020: The interchange control reference number is generated by the interchange sender and is used to identify uniquely each interchange. Should the interchange sender wish to re-use interchange control reference numbers, it is recommended that each number be preserved for at least a period of three months before being re-used. In order to guarantee uniqueness, the interchange control reference number should always be linked to the interchange sender's identification (DE 0004).

DE S005: The use of passwords must first be agreed bilaterally by the parties exchanging the interchange. DE 0026: This data element is used to identify the application, on the interchange recipient's system, to which the interchange is directed. This data element may only be used if the interchange contains only one type of message, (e.g. only invoices). The reference used in this data element is assigned by the interchange sender. DE 0031: This data element is used to indicate whether an acknowledgement to the interchange is required. The EANCOM® APERAK or CONTRL message should be used to provide acknowledgement of interchange receipt. In addition, the EANCOM® CONTRL message may be used to indicate when an interchange has been rejected

## Segment number: 2

due to syntax errors.

DE 0032: This data element is used to identify any underlying agreements which control the exchange of data. Within EANCOM®, the identity of such agreements must start with the letters 'EANCOM', the remaining characters within the data element being filled according to bilateral agreements.

UNB+UNOC:4+5412345678908:14+8798765432106:14+20020102:1000+12345555+++++EANCOMREF 52'

Segment number: 3

UNH	- M	1 - Message header	
	- 171	I - Message Headel	

Function:

To head, identify and specify a message.

Notes:

1. Data element S009/0057 is retained for upward compatibility. The use of S016 and/or S017 is encouraged in preference.

2. The combination of the values carried in data elements 0062 and S009 shall be used to identify uniquely the message within its group (if used) or if not used, within its interchange, for the purpose of acknowledgement.

		EDIFACT	GS1	*	Description
0062	Message reference number	M an14	М		Senders unique message reference. Sequence number of the messages in the interchange. DE 0062 in the UNT will be exactly the same. Sender generated.
S009	MESSAGE IDENTIFIER	М	М		
0065	Message type	Man6	М	*	ORDRSP = Purchase order response message
0052	Message version number	Man3	М	*	D = Draft version/UN/EDIFACT Directory
0054	Message release number	Man3	М	*	01B = Release 2001 - B
0051	Controlling agency, coded	Man3	М	*	UN = UN/CEFACT
0057	Association assigned code	C an6	R	*	EAN009 = GS1 version control number (GS1 Permanent Code) Indicates that the message is the EANCOM version 009 of the UNSM Purchase Order Response.
0110	Code list directory version number	C an6	0		This data element can be used to identify the codelist agreed by the interchange partners, e.g. EAN001 = EANCOM 2002 S4 codelist released on 01.12.2002 by GS1.
0113	Message type sub-function identification	C an6	N		
0068	Common access reference	C an35	Ν		
S010	STATUS OF THE TRANSFER	С	Ν		
0070	Sequence of transfers	M n2			
0073	First and last transfer	C a1			
S016	MESSAGE SUBSET IDENTIFICATION	С	N		
0115	Message subset identification	M an14			
0116	Message subset version number	C an3			
0118	Message subset release number	C an3			
0051	Controlling agency, coded	C an3			
S017	MESSAGE IMPLEMENTATION GUIDELINE IDENTIFICATION	С	N		
0121	Message implementation guideline identification	M an14			
0122	Message implementation guideline version number	C an3			

## EANCOM® 2002 S4Part IIORDRSPPurchase order response message

#### 5. Segments Layout

Segment number: 3

		EDIFACT	GS1	*	Description
0124	Message implementation guideline release number	C an3			
0051	Controlling agency, coded	C an3			
S018	SCENARIO IDENTIFICATION	С	Ν		
0127	Scenario identification	M an14			
0128	Scenario version number	C an3			
0130	Scenario release number	C an3			
0051	Controlling agency, coded	C an3			

Segment Notes:

This segment is used to head, identify and specify a message.

DE's 0065, 0052, 0054, and 0051: Indicate that the message is a UNSM Purchase Order Response based on the D.01B directory under the control of the United Nations.

Example: UNH+ME000001+ORDRSP:D:01B:UN:EAN008'

## EANCOM® 2002 S4Part IIORDRSPPurchase order response message

## 5. Segments Layout

Segment number: 4

BGM	- M 1 - Beginning	g of messag	je				
Function:							
To indic	cate the type and function of a m			_			
		EDIFACT	GS1	*	Description		
C002	DOCUMENT/MESSAGE NAME	С	R				
1001	Document name code	C an3	R	*	231 = Purchase order response The Purchase Order Response is transmitted by a supplier in response to a previous Purchase Order or Purchase Order Change Request. All references other than the document number DE 1004 are in the RFF segment.		
1131	Code list identification code	C an17	Ν				
3055	Code list responsible agency code	C an3	Ν				
1000	Document name	C an35	ο				
C106	DOCUMENT/MESSAGE IDENTIFICATION	С	R				
1004	Document identifier	C an35	R		Order Response Number assigned by document sender. For global unique identification of documents Global Document Type Identifier (GDTI) is available.		
1056	Version identifier	C an9	Ν				
1060	Revision identifier	C an6	0				
1225	Message function code	C an3	R	*	<ul> <li>4 = Change</li> <li>12 = Not processed</li> <li>27 = Not accepted</li> <li>29 = Accepted without amendment</li> <li>45 = Accepted with reserves</li> <li>When code 45 is used in this position, confirmation is provided at a later stage by issuing a new ORDRSP which once again replies to the original Purchase</li> <li>Order, and also refers to the provisional Purchase</li> <li>Order Response.</li> <li>The message function, coded is a critical element in this segment. The restricted codes detailed in DE</li> <li>1225 have the following definitions:</li> <li>4 = Change - The supplier accepts to supply the goods or services requested in the Purchase Order or Purchase Order Change Request, but requires changes to one or more of the items.</li> <li>12 = Not processed - The supplier informs the buyer that the referenced message has been received but has not yet been processed completely.</li> <li>27 = Not accepted - The supplier declines to supply the goods detailed in a Purchase Order or Purchase Order change Request.</li> <li>29 = Accepted without amendment - The supplier accepts to supply the goods or services requested according to the terms set out in the Purchase Order or Purchase Order Change Request.</li> </ul>		
4343	Response type code	C an3	D	*	AC = Acknowledge - with detail and change AI = Acknowledge only changes		

#### Segment number: 4

E	EDIFACT	GS1	*	Description
				NA = No acknowledgement needed This DE is used if the seller wishes to explicitly indicate whether an acknowledgement is required or not.
Sogmont Notos:				

#### Segment Notes:

This segment is used to indicate the type and function of a message and to transmit the identifying number.

Example: BGM+231+ORSP12856+29'

#### 5. Segments Layout

Seament number: 5

DTM	- M 35 - Date/time	/period			
Functio	n:				
To spec	cify date, and/or time, or period.				
		EDIFACT	GS1	*	Description
C507	DATE/TIME/PERIOD	М	м		
2005	Date or time or period function code qualifier	Man3	M	1 1 1 1 1 1 1	<ul> <li>2 = Delivery date/time, requested</li> <li>11 = Despatch date and/or time</li> <li>17 = Delivery date/time, estimated</li> <li>37 = Ship not before date/time</li> <li>38 = Ship not later than date/time</li> <li>61 = Cancel if not delivered by this date</li> <li>63 = Delivery date/time, latest</li> <li>64 = Delivery date/time, requested for</li> <li>71 = Delivery date/time, requested for (after and including)</li> <li>76 = Delivery date/time, scheduled for</li> <li>137 = Document/message date/time</li> <li>200 = Pick-up/collection date/time of cargo</li> <li>223 = Delivery date/time, deferred</li> <li>234 = Collection date/time, earliest</li> <li>255 = Availability due date</li> <li>266 = Validation date</li> <li>Code value '266' is used to indicate the date on which the order or order change being responded to was validated.</li> <li>383 = Cancel if not shipped by this date</li> <li>X14 = Requested for delivery week commencing (GS1 Temporary Code)</li> <li>By including code 234, it will enable the user to support a new concept called Primary Freight, where the buyer is responsible for the pickup of goods from the supplier. This will enable the supplier to specify th earliest time (no earlier than this particular date/time) that thebuyer is allowed to come and pick up the goods by.</li> </ul>
2380	Date or time or period value	C an35	R		
2379	Date or time or period format code	C an3	R		102 = CCYYMMDD 203 = CCYYMMDDHHMM 616 = CCYYWW 718 = CCYYMMDD-CCYYMMDD

Segment Notes:

This segment is used to specify dates/times relating to the Purchase Order Response, or if required, dates relating to the delivery or collection of the goods.

DE 2005: Identification of the 'Document/message date/time' (code value 137) is mandatory in an EANCOM message.

Example: DTM+137:20020830:102'

### 5. Segments Layout

#### Segment number: 6

PAI	- C 1 - Payment	Instructions		
Functio	n:			
To spe	cify the instructions for payment.			
		EDIFACT	GS1	* Description
C534	PAYMENT INSTRUCTION DETAILS	М	М	
4439	Payment conditions code	C an3	0	1 = Direct payment OA = Open account (GS1 Temporary Code)
4431	Payment guarantee means code	C an3	0	20 = Goods as security
4461	Payment means code	C an3	0	42 = Payment to bank account 60 = Promissory note 70 = Bill drawn by the creditor on the debtor 10E = Payment terms defined in the Commercial Account Summary (GS1 Temporary Code)
1131	Code list identification code	C an17	0	
3055	Code list responsible agency code	C an3	D	
4435	Payment channel code	C an3	Ο	1 = Ordinary post

This segment is used to indicate payment instructions, which may be used or imposed by the party issuing the order.

Example: PAI+::42'

#### 5. Segments Layout

Segment number: 7

ALI - C

Function:

5 - Additional information

To indicate that special conditions due to the origin, customs preference, fiscal or commercial factors are applicable.

	EDIFACT	GS1	*	Description			
of origin name code	C an3	0		Use ISO 3166 2 alpha code			
me type code	C an3	0					
ondition code	C an3	Ο		6 = Subject to bonus 8 = Subject to discount X8 = Provisional (GS1 Temporary Code) When the code X8, Provisional is used in this position, it means that the response provided in DE 1225 of the BGM (e.g. accepted, accepted with amendment, etc) is provisional and which is subject to later confirmation. Confirmation is provided at a later stage by issuing a new ORDRSP which once again replies to the original Purchase Order, and also refers to the provisional Purchase Order Response.			
ondition code	C an3	0					
ondition code	C an3	0					
ondition code	C an3	0					
ondition code	C an3	0					
	ondition code ondition code ondition code ondition code ondition code	ondition code C an3 ondition code C an3	of origin name codeC an3Ome type codeC an3Oondition codeC an3O	me type codeC an3Oondition codeC an3Oondition codeC an3Oondition codeC an3Oondition codeC an3Oondition codeC an3Oondition codeC an3O			

#### Segment Notes:

This segment is used to specify any additional information related to the complete purchase order response message.

Example: ALI+++8'

#### 5. Segments Layout

#### Segment number: 8

FTX	- C 99 - Free text				
Functio	n:				
To prov	ide free form or coded text infor	mation.			
		EDIFACT	GS1	*	Description
4451	Text subject code qualifier	M an3	м		PUR = Purchasing information ZZZ = Mutually defined
4453	Free text function code	C an3	0	*	<ul><li>1 = Text for subsequent use</li><li>3 = Text for immediate use</li></ul>
C107	TEXT REFERENCE	С	D		References to a standard text. This composite is only used when trading partners have agreed to use mutually defined code values.
4441	Free text value code	M an17	М		001 =standard text
1131	Code list identification code	C an17	0		
3055	Code list responsible agency code	C an3	D		<ul><li>91 = Assigned by supplier or supplier's agent</li><li>92 = Assigned by buyer or buyer's agent</li></ul>
C108	TEXT LITERAL	С	D		This composite is only used if coded text can not be used.
4440	Free text value	M an512	М		
4440	Free text value	C an512	0		
4440	Free text value	C an512	ο		
4440	Free text value	C an512	0		
4440	Free text value	C an512	0		
3453	Language name code	C an3	D		ISO 639 two alpha code This data element is only used when non-coded free text has been provided in data element C108.
4447	Free text format code	C an3	Ν		

Segment Notes:

This segment is used to provide any free text information related to the complete purchase order response message.

Use of this segment in free form is not recommended since it may inhibit automatic processing of the Order Response. Coded references to standard texts is an available functionality which enables automatic processing and reduces transmission and processing overheads. Standard texts should be mutually defined among trading partners and can be used to cover legal and other requirements.

Example: FTX+ZZZ+1+001::91'

#### 5. Segments Layout

#### Segment number: 9

SG1	- C 9999 - RFF-DTM	1			
RFF	- M 1 - Reference	е			
Functio	n:				
To spec	cify a reference.				
		EDIFACT	GS1	*	Description
C506	REFERENCE	М	М		
1153	Reference code qualifier	Man3	Μ		AE = Authorization for expense (AFE) number AKO = Action authorization number ANJ = Authorization number BO = Blanket order number CR = Customer reference number CT = Contract number IA = Internal vendor number IP = Import licence number IT = Internal customer number ON = Order number (buyer) PD = Promotion deal number POR = Purchase order response number PW = Prior purchase order number UC = Ultimate customer's reference number VN = Order number (supplier)
1154	Reference identifier	C an70	R		
1156	Document line identifier	C an6	Ν		
4000	Reference version identifier	C an35	Ν		
1060	Revision identifier	C an6	0		

#### Segment Notes:

This segment is used to refer to the Purchase Order or Purchase Order Change Request to which the Purchase Order Response is responding.

Additionally, further reference can be provided as corrections or clarifications to a previously sent Purchase Order or Purchase Order Change Request. References should normally be given at this point if they apply to all or a majority of the line items.

Example: RFF+ON:652744' RFF+PL:AUG1993'

SG1	- C 9999 - RFF-DTM						
DTM - C 5 - Date/time/period							
Functio	n:						
To spec	cify date, and/or time, or period.						
		EDIFACT	GS1	*	Description		
C507	DATE/TIME/PERIOD	М	М				
2005	Date or time or period function code qualifier	Man3	М	*	10 = Shipment date/time, requested 171 = Reference date/time 194 = Start date/time 206 = End date/time		
2380	Date or time or period value	C an35	R				
2379	Date or time or period format code	C an3	R		102 = CCYYMMDD 203 = CCYYMMDDHHMM		
Segme	nt Notes:						
-		elating to the	e refe	ere	nces given in the preceding RFF segment.		
Exampl DTM+1	e: 71:20020825:102'						

SG3	- C 99 - NAD-LOC	-FII-SG4-S	G6		
NAD	- M 1 - Name and				
Functio					
To spec	cify the name/address and their r	elated fund	ction,	eitl	her by C082 only and/or unstructured by C058 or
structur	ed by C080 thru 3207.			_	
		EDIFACT	GS1	*	Description
3035	Party function code qualifier	M an3	M		BY = Buyer CS = Consolidator DP = Delivery party IV = Invoicee SN = Store number SR = Supplier's agent/representative SU = Supplier UD = Ultimate customer WH = Warehouse keeper
C082	PARTY IDENTIFICATION DETAILS	С	Α		
3039	Party identifier	M an35	М		GLN - Format n13
1131	Code list identification code	C an17	Ν		
3055	Code list responsible agency code	C an3	R	*	9 = <mark>GS</mark> 1
C058	NAME AND ADDRESS	С	0		This composite may only be used to fulfill the requirements of directive 2003/58/EC, article 4.
3124	Name and address description	M an35	М		
3124	Name and address description	C an35	Ο		
3124	Name and address description	C an35	ο		
3124	Name and address description	C an35	Ο		
3124	Name and address description	C an35	ο		
C080	PARTY NAME	С	D		
3036	Party name	M an35	М		Party Name in clear text.
3036	Party name	C an35	Ο		
3036	Party name	C an35	ο		
3036	Party name	C an35	0		
3036	Party name	C an35	0		
3045	Party name format code	C an3	0		
C059	STREET	С	D		
3042	Street and number or post office box identifier	M an35	м		Building Name/Number and Street
3042	Street and number or post office box identifier	C an35	0		Name and/or P.O. Box.
3042	Street and number or post office box identifier	C an35	0		
3042	Street and number or post office box identifier	C an35	0		
3164	City name	C an35	D		City/Town name, clear text
C819	COUNTRY SUB-ENTITY	С	D		

#### Segment number: 11

		EDIFACT	GS1	*	Description
	DETAILS				
3229	Country sub-entity name code	C an9	0		
1131	Code list identification code	C an17	0		
3055	Code list responsible agency code	C an3	0		
3228	Country sub-entity name	C an70	0		County/State, clear text.
3251	Postal identification code	C an17	D		Postal Code
3207	Country name code	C an3	D		ISO 3166 two alpha code

#### Segment Notes:

This segment is used to identify the trading partners involved in the Purchase Order Response. Identification of the buyer and supplier of goods and services is mandatory using DE's 3035 and C082. Additional parties can be identified as a clarification or correction to a previously sent Purchase Order or Purchase Order Change Request. The delivery address given in NAD at header level is the main delivery address for all line items. It can however be overridden at line level by the use of Segment Group 35 LOC/QTY/DTM to indicate split deliveries.

Example: NAD+BY+5412345000013::9' NAD+SU+4012345500004::9' NAD+DP+5412345000013::9'

**Dependency Notes:** 

The following composites and data elements are only used when a coded name and address can not be used. The affected composites and data elements are as follows: C080 - C059 - 3164 - C819 - 3251 - 3207

#### 5. Segments Layout

SG3	- C	99 - NAD-LOC	-FII-SG4-S	G6				
LOC	- C 25 - Place/location identification							
Functio	n:							
To iden	tify a place or a	a location and/or r	elated locat	tions.				
			EDIFACT	GS1	*	Description		
3227	Location func	tion code	M an3	М	*	7 = Place of delivery		
C517	LOCATION II	DENTIFICATION	С	Α				
3225	Location nam	ie code	C an25	Α		GLN - Format n13		
1131	Code list ider	tification code	C an17	0				
3055	Code list resp code	oonsible agency	C an3	D		9 = GS1 112 = US, U.S. Census Bureau DE 3055 must be used if DE 3225 is used and does not contain an UN/LOCODE.		
3224	Location nam	e	C an256	0				
C519	RELATED LO	DCATION ONE	С	Ν				
3223	First related le code	ocation name	C an25					
1131	Code list ider	tification code	C an17					
3055	Code list resp code	oonsible agency	C an3					
3222	First related l	ocation name	C an70					
C553	RELATED LO	DCATION TWO	С	Ν				
3233	Second relate	ed location name	C an25					
1131	Code list ider	tification code	C an17					
3055	Code list resp code	oonsible agency	C an3					
3232	Second relate	ed location name	C an70					
5479	Relation code	)	C an3	Ν				

Segment Notes:

This segment is used to indicate any location related to the party specified in the NAD segment. It is recommended that Global Location Numbers GLN be used for the identification of all locations.

Example:

LOC+7+5412345678908::9'

#### 5. Segments Layout

SG3	- C 99 - NAD-LOO	-FII-SG4-S	G6						
FII	- C 5 - Financial institution information								
Functio	n:								
To iden	tify an account and a related fina	ancial institu	ution.						
		EDIFACT	GS1 '	Description					
3035	Party function code qualifier	M an3	Μ	BF = Beneficiary's bank					
C078	ACCOUNT HOLDER	С	R						
3194	Account holder identifier	C an35	R						
3192	Account holder name	C an35	0						
3192	Account holder name	C an35	0						
6345	Currency identification code	C an3	0						
C088	INSTITUTION IDENTIFICATION	С	0						
3433	Institution name code	C an11	Α						
1131	Code list identification code	C an17	0						
3055	Code list responsible agency code	C an3	D						
3434	Institution branch identifier	C an17	0						
1131	Code list identification code	C an17	0						
3055	Code list responsible agency code	C an3	D						
3432	Institution name	C an70	0						
3436	Institution branch location name	C an70	0						
3207	Country name code	C an3	0						

Segment Notes:

The segment is used to identify financial institution information related to the party identified in the NAD segment.

Example: FII+BF+22098645+KREDBEBB:25:5'

### 5. Segments Layout

SG3	- C	99 - NAD-LO	C-FII-SG4-S	-FII-SG4-SG6					
SG4	- C	99 - RFF							
RFF	- M	1 - Reference	ce						
Functio	n:								
To spec	cify a referenc	e.							
			EDIFACT	GS1	*	Description			
C506	REFERENC	E	М	М					
1153	Reference co	ode qualifier	Man3	Μ		FC = Fiscal number GN = Government reference number IA = Internal vendor number IT = Internal customer number TL = Tax exemption licence number VA = VAT registration number YC1 = Additional party identification (GS1 Temporary Code)			
1154	Reference id	entifier	C an70	R					
1156	Document lin	ne identifier	C an6	Ν					
4000	Reference ve	ersion identifier	C an35	Ν					
	Revision ider		C an6	Ν					

Segment Notes:

This segment is used to specify references related to the party specified in the previous NAD segment.

Example: RFF+VA:87765432'

SG3	number: 15 - C 99 - NAD-LO	C-FII-SG4-S	G6				
SG6	- C 5 - CTA-COM						
СТА							
Functio	n:						
To iden	tify a person or a department to	whom com	munic	cation should be directed.			
		EDIFACT	GS1	* Description			
3139	Contact function code	C an3	R	IC = Information contact OC = Order contact PD = Purchasing contact SR = Sales representative or department			
C056	DEPARTMENT OR EMPLOYEE DETAILS	С	0				
3413	Department or employee name code	C an17	0				
3412	Department or employee name	C an35	0				
Segme	nt Notes:						
This se	gment is used to identify contac			arty specified in the NAD segment. icularly suitable for this purpose.			
Exampl CTA+O	e: C+:P FORGET'						

### 5. Segments Layout

SG3	- C	99 - NAD-LOC	-FII-SG4-S	G6					
<b>SG6</b> - C 5 - CTA-COM									
COM - C 5 - Communication contact									
Function:									
To identify a communication number of a department or a person to whom communication should be directed.									
			EDIFACT	GS1	*	Description			
C076	COMMUNIC CONTACT	ATION	М	М					
3148	Communicat identifier	ion address	M an512	М					
3155	Communicat qualifier	ion address code	Man3	М		AO = Uniform Resource Location (URL) EM = Electronic mail TE = Telephone			
Segme	nt Notes:								
This se	gment identifie	es the communicat ding CTA segmen		er, an	nd t	ype of communications, for the person or department			
Evomo	Exemple:								

Example: COM+0044715632478:TE'

SG7	- C 5 - TAX-MOA	<u> </u>		
ТАХ	- M 1 - Duty/tax/f	ee details		
Functio	n:			
To spe	cify relevant duty/tax/fee informa	tion.		
		EDIFACT	GS1	* Description
5283	Duty or tax or fee function code qualifier	M an3	м	5 = Customs duty 7 = Tax
C241	DUTY/TAX/FEE TYPE	С	D	
5153	Duty or tax or fee type name code	C an3	0	GST = Goods and services tax VAT = Value added tax
1131	Code list identification code	C an17	0	
3055	Code list responsible agency code	C an3	D	
5152	Duty or tax or fee type name	C an35	Ο	
C533	DUTY/TAX/FEE ACCOUNT DETAIL	С	0	
5289	Duty or tax or fee account code	M an6	М	
1131	Code list identification code	C an17	0	
3055	Code list responsible agency code	C an3	D	
5286	Duty or tax or fee assessment basis value	C an15	0	
C243	DUTY/TAX/FEE DETAIL	С	Α	
5279	Duty or tax or fee rate code	C an7	0	
1131	Code list identification code	C an17	ο	
3055	Code list responsible agency code	C an3	D	
5278	Duty or tax or fee rate	C an17	R	
5273	Duty or tax or fee rate basis code	C an12	0	
1131	Code list identification code	C an17	0	
3055	Code list responsible agency code	C an3	D	
5305	Duty or tax or fee category code	C an3	Α	A = Mixed tax rate E = Exempt from tax S = Standard rate
3446	Party tax identifier	C an20	Ο	
1227	Calculation sequence code	C an3	Ν	

Segment Notes:

This segment is used in the Purchase Order Response to provide a correction or clarification to previously sent tax information.

Example: TAX+7+VAT+++:::21+S'

Dependency Notes:

#### Segment number: 17

DE C241 and 5305: Tax types and categories will vary from country to country. They should be defined by national guidelines.

#### Segment number: 18

<u> </u>	number: 18		_					
SG7	- C	5 - TAX-MO	A					
MOA - C 1 - Monetary amount								
Functio	n:							
To specify a monetary amount.								
			EDIFACT	GS1	*	Description		
C516	MONETARY	AMOUNT	М	М				
5025	Monetary amo qualifier	ount type code	Man3	М		124 = Tax amount 125 = Taxable amount		
5004	Monetary amo	ount	C n35	R				
6345	Currency ider	tification code	C an3	Ν				
6343	Currency type	code qualifier	C an3	Ν				
4405	Status descrip	otion code	C an3	Ν				
Seame	nt Notes:							
-		to indicate tax an	nounts for th		wic	ous TAX segment.		
1110 30								
Exampl MOA+1	e: 24:154.54'							

SG8	- C 5 - CUX-DTN	1			
CUX	- M 1 - Currencie	S			
Functio	n:				
To spe	cify currencies used in the transa	action and r	eleva	nt	details for the rate of exchange.
		EDIFACT	GS1	*	Description
C504	CURRENCY DETAILS	С	R		
6347	Currency usage code qualifier	Man3	М	*	2 = Reference currency
6345	Currency identification code	C an3	R		ISO 4217 three alpha
6343	Currency type code qualifier	C an3	R	*	4 = Invoicing currency 9 = Order currency 10 = Pricing currency 11 = Payment currency 12 = Quotation currency
6348	Currency rate value	C n4	Ν		
C504	CURRENCY DETAILS	С	D		The second occurrence of this composite is only used if a target currency is being specified.
6347	Currency usage code qualifier	Man3	М	*	3 = Target currency
6345	Currency identification code	C an3	R		ISO 4217 three alpha
6343	Currency type code qualifier	C an3	R	*	4 = Invoicing currency 9 = Order currency 10 = Pricing currency 11 = Payment currency 12 = Quotation currency
6348	Currency rate value	C n4	0		
5402	Currency exchange rate	C n12	D		The rate of exchange is only used if a target currency has been identified in the second occurrence of C504.
6341	Exchange rate currency market identifier	C an3	N		

Segment Notes:

This segment is used to specify currency information for the complete purchase order response.

The CUX segment is mandatory for international exchanges.

This segment is not usually sent in the Purchase Order Response unless it provides a corrections or clarification to the currency information provided in a previous Purchase Order or Purchase Order Change Request. When specifying Reference and Target Currencies for international trade, one occurrence of CUX is all that is required. The reference currency is identified in the first occurrence of composite C504, with the target currency specified in the second occurrence of C504. The rate of exchange between the two is detailed in DE 5402.

Example: CUX+2:EUR:9' CUX+2:EUR:9+3:USD:4+0.90243'

Seument number. 20	Segment	number:	20
--------------------	---------	---------	----

SG8	- C	5 - CUX-DTN	1			
DTM	- C	5 - Date/time/	/period			
Functio	n:					
To spec	cify date, and/or	time, or period.				
			EDIFACT	GS1	*	Description
C507	DATE/TIME/P	ERIOD	М	Μ		
2005	Date or time o code qualifier	r period function	M an3	М	*	134 = Rate of exchange date/time 194 = Start date/time 206 = End date/time
2380	Date or time o	r period value	C an35	R		
2379	Date or time o code	r period format	C an3	R		102 = CCYYMMDD 203 = CCYYMMDDHHMM 718 = CCYYMMDD-CCYYMMDD
Seame	nt Notes:					
•		o specify dates re	elated to the	e prev	/iou	us CUX segment.
Exampl				•		-

## 5. Segments Layout

SG9	- C 10 - PAT-DTM	-PCD-MOA	۹.	
PAT	- M 1 - Payment t	erms basis		
Functio	n:			
To spec	cify the payment terms basis.			
Notes:				
	segment will be removed effectiv	ve with dire	ctory D	0.02B.
		EDIFACT	GS1	* Description
4279	Payment terms type code qualifier	M an3	M	1 = Basic 2 = End of month 3 = Fixed date 4 = Deferred 5 = Discount not applicable 6 = Mixed 7 = Extended 8 = Basic discount offered 9 = Proximo 10 = Instant 11 = Elective 12 = 10 days after end of month 18 = Previously agreed upon 20 = Penalty terms 22 = Discount
C110	PAYMENT TERMS	С	ο	
4277	Payment terms description identifier	M an17	М	1 = Draft(s) drawn on issuing bank 2 = Draft(s) drawn on advising bank 3 = Draft(s) drawn on reimbursing bank 4 = Draft(s) drawn on applicant 5 = Draft(s) drawn on any other drawee 6 = No drafts
1131	Code list identification code	C an17	0	
3055	Code list responsible agency code	C an3	D	91 = Assigned by supplier or supplier's agen 92 = Assigned by buyer or buyer's agent ZZZ = Mutually defined
4276	Payment terms description	C an35	0	
4276	Payment terms description	C an35	0	
C112	TERMS/TIME INFORMATION	С	Ο	
2475	Time reference code	Man3	М	5 = Date of invoice 66 = Specified date 81 = Date of shipment as evidenced by the transport document(s)
2009	Terms time relation code	C an3	0	3 = After reference
2151	Period type code	C an3	0	D = Day M = Month Y = Year
2152	Period count quantity	C n3	0	Number of periods for payment.

Segment Notes:

This segment is used by the issuer of the order response to indicate terms of payment which are particular to the currently referenced order only.

Example:

### Segment number: 21

PAT+22++5:3:D:20' This example indicates discount payment terms with payment due 20 days after the reference date, which in this case is the invoice date.

SG9	- C 10 - PAT-DTM	-PCD-MOA	4					
DTM	- C 5 - Date/time	/period						
Functio	n:							
To spec	cify date, and/or time, or period.							
		EDIFACT	GS1	*	Description			
C507	DATE/TIME/PERIOD	М	М					
2005	Date or time or period function code qualifier	Man3	М	*	7 = Effective date/time 12 = Terms discount due date/time 13 = Terms net due date 209 = Value date 531 = Payment period			
2380	Date or time or period value	C an35	R					
2379	Date or time or period format code	C an3	R		102 = CCYYMMDD 718 = CCYYMMDD-CCYYMMDD			
Segment Notes: This segment is used to specify any dates associated with the payment terms.								
This segment is used to specify any dates associated with the payment terms. Example: DTM+13:20020331:102' Net due date for payment is the 31st of March 2002.								

Segment	number: 23							
SG9	SG9 - C 10 - PAT-DTM-PCD-MOA							
PCD - C 1 - Percentage details								
Function	n:							
To spec	cify percentage information.							
		EDIFACT	GS1	*	Description			
C501	PERCENTAGE DETAILS	Μ	М					
5245	Percentage type code qualifier	Man3	м		12 = Discount 15 = Penalty percentage 16 = Interest percentage			
5482	Percentage	C n10	R					
5249	Percentage basis identification code	C an3	0		1 = Per unit 13 = Invoice value			
1131	Code list identification code	C an17	0					
3055	Code list responsible agency code	C an3	D					
4405	Status description code	C an3	Ν					
Segmer	nt Notes:							
-	gment is used to specify percent	ages relate	ed to t	he	payment terms.			
Exampl PCD+1	e: 5:2.5:13'							

SG9 - C 10 - PAT-DTM-PCD-MOA							
MOA - C 1 - Monetary amount							
Functio	n:						
To spec	cify a monetary amount.						
		EDIFACT	GS1	* Description			
C516	MONETARY AMOUNT	М	М				
5025	Monetary amount type code qualifier	Man3	М	21 = Cash discount 23 = Charge amount			
5004	Monetary amount	C n35	R	Actual value being charged/discounted.			
6345	Currency identification code	C an3	Ν				
6343	Currency type code qualifier	C an3	Ν				
4405	Status description code	C an3	Ν				
Seame	nt Notes:	•		•			
0		arv valuee r	alatad	to the payment terms			
This se	gment is used to specify monet	ary values re	elated	to the payment terms.			
Exampl	le: 21:100'						

SG10	- C 10 - TDT-SG1	1		
TDT	- M 1 - Details of	transport		
Functio	n:			
and the	cify the transport details such as e identification of the means of tra gment may be pointed to by the	ansport.	•	t, means of transport, its conveyance reference number
		EDIFACT	GS1	* Description
8051	Transport stage code qualifier	M an3	м	20 = Main-carriage transport
8028	Means of transport journey identifier	C an17	0	Reference Number covering the transport.
C220	MODE OF TRANSPORT	С	Α	
8067	Transport mode name code	C an3	R	
8066	Transport mode name	C an17	Ν	
C228	TRANSPORT MEANS	С	0	
8179	Transport means description code	C an8	D	12 = Ship tanker 23 = Rail bulk car 31 = Truck 32 = Road tanker
8178	Transport means description	C an17	D	
C040	CARRIER	С	0	
3127	Carrier identifier	C an17	Α	GLN - Format n13
1131	Code list identification code	C an17	0	
3055	Code list responsible agency code	C an3	D	9 = GS1
3128	Carrier name	C an35	0	
8101	Transit direction indicator code	C an3	ο	BS = Buyer to supplier SB = Supplier to buyer
C401	EXCESS TRANSPORTATION INFORMATION	С	N	
8457	Excess transportation reason code	Man3		
8459	Excess transportation responsibility code	Man3		
7130	Customer shipment authorisation identifier	C an17		
C222	TRANSPORT IDENTIFICATION	С	0	
8213	Transport means identification name identifier	C an9	0	
1131	Code list identification code	C an17	0	
3055	Code list responsible agency code	C an3	D	DE 3055 must be used if DE 8213 is used.
8212	Transport means identification name	C an35	R	Vehicle license plate/Aircraft number.
8453	Transport means nationality code	C an3	0	ISO 3166 two alpha code
	Transport means ownership		Ν	

Segment number: 25

	EDIFACT	GS1	*	Description
8281 indicator code	C an3			

Segment Notes:

This segment is used in the Purchase Order Response to provide a change or correction to the transportation information provided in a previous Purchase Order or Purchase Order Change Request. The TDT segment can be used to specify transport instructions for the whole Purchase Order Response, such as requesting an express transport service.

Example: TDT+20++30+31'

Dependency Notes:

Data Elements 8179 and 8178 are only used when the type of transport must be specifically identified, that is, a generic description such as road transport is unsuitable.

SG10	- C 10 - TDT-SG11							
SG11	- C 10 - LOC-DTM							
LOC	- M 1 - Place/loca	ation identifi	cation					
Functio	n:							
To iden	tify a place or a location and/or r	elated locat	tions.					
		EDIFACT	GS1 '	Description				
3227	Location function code qualifier	M an3	М	24 = Port of entry				
C517	LOCATION IDENTIFICATION	С	Α					
3225	Location name code	C an25	Α	GLN - Format n13				
1131	Code list identification code	C an17	0					
3055	Code list responsible agency code	C an3	D	9 = GS1 112 = US, U.S. Census Bureau DE 3055 must be used if DE 3225 is used and does not contain an UN/LOCODE.				
3224	Location name	C an256	0					
C519	RELATED LOCATION ONE IDENTIFICATION	С	Ν					
3223	First related location name code	C an25						
1131	Code list identification code	C an17						
3055	Code list responsible agency code	C an3						
3222	First related location name	C an70						
C553	RELATED LOCATION TWO	С	Ν					
3233	Second related location name code	C an25						
1131	Code list identification code	C an17						
3055	Code list responsible agency code	C an3						
3232	Second related location name	C an70						
5479	Relation code	C an3	Ν					

This segment is used to specify any locations related to the TDT segment. For the identification of locations it is recommended to use Global Location Numbers GLN.

Example:

LOC+24+5412345678908::9'

SG10	10 - C 10 - TDT-SG11							
SG11	- C	10 - LOC-DTN	1					
DTM	- C	5 - Date/time	/period					
Functio	n:							
To spec	cify date, and/c	or time, or period.						
			EDIFACT	GS1	*	Description		
C507	DATE/TIME/	PERIOD	М	М				
2005	Date or time code qualifier	or period function	Man3	М	*	<ul><li>189 = Departure date/time, scheduled</li><li>232 = Arrival date/time, scheduled</li></ul>		
2380	Date or time	or period value	C an35	R				
2379	Date or time code	or period format	C an3	R		102 = CCYYMMDD 203 = CCYYMMDDHHMM 718 = CCYYMMDD-CCYYMMDD		
Segment Notes:								
This segment is used to provide dates related to the transport details specified in the TDT segment.								

#### Segment number: 28

SG12	- C 5 - TOD-LOO	C		
TOD	- M 1 - Terms of	delivery or t	ransp	ort
Functio	n:			
To spe	cify terms of delivery or transpor	t.		
		EDIFACT	GS1	* Description
4055	Delivery or transport terms function code	C an3	R	3 = Price and despatch condition 6 = Delivery condition
4215	Transport charges payment method code	C an3	0	MX = Mixed PO = Prepaid only
C100	TERMS OF DELIVERY OR TRANSPORT	С	Α	
4053	Delivery or transport terms description code	C an3	0	INCOTERMS (See EANCOM Codes Set) If INCOTERMS are applicable, then DE 3055 has to contain code value "9" and DE 1131 must be used.
1131	Code list identification code	C an17	D	
3055	Code list responsible agency code	C an3	D	Data elements 1131 and 3055 are only used if specific terms of delivery codes, which are outside those recommended by EDIFACT, are being used.
4052	Delivery or transport terms description	C an70	0	
4052	Delivery or transport terms description	C an70	0	

#### Segment Notes:

This segment is used in the Purchase Order Response to provide a change or correction to the terms of delivery information provided in a previous Purchase Order or Purchase Order Change Request.

#### Example: TOD+3++CIF:2E:9'

Segment number: 29

LOC	- C 2 - Place/loca	ation identifi	cation	
Functio	n:			
To iden	tify a place or a location and/or r	elated locat	ions.	
		EDIFACT	GS1	* Description
3227	Location function code qualifier	M an3	М	1 = Place of terms of delivery
C517	LOCATION IDENTIFICATION	С	Α	
3225	Location name code	C an25	Α	UN/LOCODES
1131	Code list identification code	C an17	0	
3055	Code list responsible agency code	C an3	D	3 = IATA (International Air Transport Association) DE 3055 must be used if DE 3225 is used and does not contain an UN/LOCODE.
3224	Location name	C an256	0	
C519	RELATED LOCATION ONE IDENTIFICATION	С	Ν	
3223	First related location name code	C an25		
1131	Code list identification code	C an17		
3055	Code list responsible agency code	C an3		
3222	First related location name	C an70		
C553	RELATED LOCATION TWO IDENTIFICATION	С	N	
3233	Second related location name code	C an25		
1131	Code list identification code	C an17		
3055	Code list responsible agency code	C an3		
3232	Second related location name	C an70		
5479	Relation code	C an3	Ν	

Example:

LOC+1+BE-BRU'

Segment number: 30

PAC	- M 1 - Package				
Functior	n:				
To desc	cribe the number and type of pac	kages/phys	sical ι	unit	ts.
		EDIFACT	GS1	*	Description
7224	Package quantity	C n8	0		
C531	PACKAGING DETAILS	С	Α		
7075	Packaging level code	C an3	Ν		
7233	Packaging related description code	C an3	0		50 = Package barcoded EAN-13 or EAN-8 51 = Package barcoded ITF-14 52 = Package barcoded UCC or EAN-128
7073	Packaging terms and conditions code	C an3	0		<ol> <li>1 = Packaging cost paid by supplier</li> <li>2 = Packaging cost paid by recipient</li> <li>3 = Packaging cost not charged (returnable)</li> </ol>
C202	PACKAGE TYPE	С	0		
7065	Package type description code	C an17	R		
1131	Code list identification code	C an17	0		
3055	Code list responsible agency code	C an3	D		9 = GS1 Code 9 in this data element is used only when GS1 codes are used in DE 7065.
7064	Type of packages	C an35	Ο		
C402	PACKAGE TYPE IDENTIFICATION	С	N		
7077	Description format code	Man3			
7064	Type of packages	M an35			
7143	Item type identification code	C an3			
7064	Type of packages	C an35			
7143	Item type identification code	C an3			
C532	RETURNABLE PACKAGE DETAILS	С	D		Composite C532 is only used where the packaging being described is returnable. This composite identifies who is responsible for payment of its return.
8395	Returnable package freight payment responsibility code	C an3	0		1 = Paid by customer 2 = Free 3 = Paid by supplier
	Returnable package load	C an3	Ν		

Example: PAC+10++CS' PAC+22++09'

SG13	- C 99 - PAC-ME	A-SG14			
MEA	- C 5 - Measure	ments			
Functio	n:				
To spec	cify physical measurements, inc	luding dime	nsion	tol	erances, weights and counts.
		EDIFACT	GS1	*	Description
6311	Measurement purpose code qualifier	M an3	М		CT = Counts
C502	MEASUREMENT DETAILS	С	С		
6313	Measured attribute code	C an3	С		NPP = Number of pallet places (GS1 Temporary Code)
6321	Measurement significance code	C an3	N		
6155	Non-discrete measurement name code	C an17	N		
6154	Non-discrete measurement name	C an70	N		
C174	VALUE/RANGE	С	С		
6411	Measurement unit code	Man3	М		
6314	Measurement value	C an18	Ο		
6162	Range minimum value	C n18	Ν		
6152	Range maximum value	C n18	Ν		
6432	Significant digits quantity	C n2	Ν		
7383	Surface or layer code	C an3	Ν		
U U		irements of	the ur	nite	s described in the PAC segment.

MEA+CT+NPP+NAR:12'

Equipment includes a total of 22 pallets, occupying 12 pallet places.

SG13	- C 99 - PAC-MEA-SG14							
SG14	- C 99 - PCI-RFF-DTM-GIN							
PCI	- M 1 - Package identification							
Functio	n:							
To spec	cify markings and labels on indiv	idual packa	ges c	or p	physical units.			
		EDIFACT	GS1	*	Description			
4233	Marking instructions code	C an3	R		<ul> <li>16 = Buyer's instructions</li> <li>39 = Marked with Serial Shipping Container Code (SSCC)</li> </ul>			
C210	MARKS & LABELS	С	0					
7102	Shipping marks description	M an35	М					
7102	Shipping marks description	C an35	0					
7102	Shipping marks description	C an35	0					
7102	Shipping marks description	C an35	0					
7102	Shipping marks description	C an35	0					
7102	Shipping marks description	C an35	0					
7102	Shipping marks description	C an35	Ο					
7102	Shipping marks description	C an35	0					
7102	Shipping marks description	C an35	0					
7102	Shipping marks description	C an35	0					
8275	Container or package contents indicator code	C an3	Ν					
C827	TYPE OF MARKING	С	Ν					
7511	Marking type code	Man3						
1131	Code list identification code	C an17						
3055	Code list responsible agency code	C an3						
-	nt Notes: gment is used to identify marking	gs on the pa	ackag	inę	g of the product being invoiced.			
Exampl PCI+39								

### 5. Segments Layout

<b>SG13</b> - C 99 - PAC-MEA-SG14						
SG14	- C	99 - PCI-RFF	-DTM-GIN			
RFF	- C	1 - Referenc	e			
Functio	n:					
To spec	cify a reference.					
			EDIFACT	GS1	*	Description
C506	REFERENCE		М	М		
1153 Reference code qualifier		Man3	М		AAT = Master label number PK = Packing list number	
1154	Reference ider	ntifier	C an70	R		
1156	Document line	identifier	C an6	Ν		
4000	Reference vers	sion identifier	C an35	Ν		
1060	Revision identi	fier	C an6	Ν		
Seame	nt Notes:					
-	gment is used to	o specify any rel	erences, wh	nich re	ela	te to the package identification, e.g. master label
Exampl	e:					

RFF+AAT:9677'

SG13 - C 99 - PAC-MEA-SG14														
SG14	- C	99 - PCI-RFF-	DTM-GIN											
DTM	- C	5 - Date/time/	/period											
Functio	n:													
To specify date, and/or time, or period.														
			EDIFACT	GS1	*	Description								
C507	DATE/TIME/F	PERIOD	М	Μ										
2005	Date or time of code qualifier	or period function	Man3	М	*	171 = Reference date/time								
2380	Date or time of	or period value	C an35	R										
2379	Date or time of code	or period format	C an3	R		102 = CCYYMMDD								
Seame	nt Notes:													
Segment Notes: This segment is used to specify dates relating to the references given in the preceding RFF segment.														
		102'				Example: DTM+171:20011101:102'								

#### 5. Segments Layout

SG13	- C 99 - PAC-MEA-SG14								
SG14	- C 99 - PCI-RFF-DTM-GIN								
GIN	- C 99 - Goods identity number								
Function:									
To give	specific ident	ification numbers,	either as si	ngle n	numbers or ranges.				
			EDIFACT	GS1	* Description				
7405	Object identi qualifier	fication code	M an3	Μ	AW = Serial shipping container code BJ = Serial shipping container code BX = Batch number SRV = GS1 Global Trade Item Number (GS1 Temporary Code)				
C208	IDENTITY N	UMBER RANGE	М	М					
7402	Object identi	fier	M an35	М					
7402	Object identi	fier	C an35	ο					
C208	IDENTITY N	UMBER RANGE	С	ο					
7402	Object identi	fier	M an35	м					
7402	Object identi	fier	C an35	ο					
C208	IDENTITY N	UMBER RANGE	С	ο					
7402	Object identi	fier	M an35	м					
7402	Object identi	fier	C an35	ο					
C208	IDENTITY N	UMBER RANGE	С	ο					
7402	Object identi	fier	M an35	М					
7402	Object identi	fier	C an35	0					
C208	IDENTITY N	UMBER RANGE	С	0					
7402	Object identi	fier	M an35	М					
7402	Object identi	fier	C an35	0					

Segment Notes:

This segment is used to provide identification numbers relevant to the packaging unit and level identified in the PAC segment.

In EANCOM it is recommended to use the Serial Shipping Container Code (SSCC) for unique identification of individual transport packages.

Example:

GIN+AW+35412345000000014:35412345000000106'

#### Segment number: 36

SG15	6G15 - C 10 - EQD							
EQD	EQD     - M     1 - Equipment details							
Function:								
To identify a unit of equipment.								
		EDIFACT	GS1	*	Description			
8053	Equipment type code qualifier	M an3	М		CN = Container			
C237	EQUIPMENT IDENTIFICATION	С	N					
8260	Equipment identifier	C an17						
1131	Code list identification code	C an17						
3055	Code list responsible agency code	C an3						
3207	Country name code	C an3						
C224	EQUIPMENT SIZE AND TYPE	С	ο					
8155	Equipment size and type description code	C an10	0					
1131	Code list identification code	C an17	0					
3055	Code list responsible agency code	C an3	D					
8154	Equipment size and type description	C an35	0					
8077	Equipment supplier code	C an3	Ν					
8249	Equipment status code	C an3	Ν					
8169	Full or empty indicator code	C an3	Ν					
Segme	nt Notes:							
	This segment is used to provide information on equipment which will be used in the despatch of the products ordered.							

Example: EQD+CN'

SG19	- C 99 - ALC-ALI-	DTM-SG20	-SG2	1-S	SG22-SG23-SG24
ALC	- M 1 - Allowanc	e or charge			
Functio	n:				
To iden	tify allowance or charge details.	_			
		EDIFACT	GS1	*	Description
5463	Allowance or charge code qualifier	M an3	Μ		A = Allowance C = Charge N = No allowance or charge
C552	ALLOWANCE/CHARGE	С	0		
1230	Allowance or charge identifier	C an35	D		If code '69' is used in DE 5189, the agreement number must be specified in DE 1230.
5189	Allowance or charge identification code	C an3	0		<ol> <li>1 = Handling commission</li> <li>32 = Courier fee</li> <li>69 = Charge for a customer specific finish</li> </ol>
4471	Settlement means code	C an3	0		<ul> <li>3 = Vendor check/cheque to customer</li> <li>5 = Charge to be paid by vendor</li> <li>6 = Charge to be paid by customer</li> </ul>
1227	Calculation sequence code	C an3	D		<ul> <li>1 = First step of calculation</li> <li>2 = Second step of calculation</li> <li>etc, etc, etc</li> <li>9 = Ninth step of calculation</li> <li>The calculation sequence indicator is used when multiple allowances and/or charges are applicable. If various allowances and/or charges percentages, quantities, monetary amounts or rates are applicable to the same base price, then the calculation sequence indicator will always equal one.</li> </ul>
C214	SPECIAL SERVICES	С	D		This composite is only used if the buyer knows the type of allowance or charge.
7161	Special service description code	C an3	R		DDA = Dealer discount/allowance (GS1 Temporary Code) DDA - A discount is a reduction in price of an item offered on a one off basis. An important distinction to make between a discount and an allowance is that ar allowance is a reduction which is offered on a regular basis. TD = Trade discount X40 = Allowance/charge regulated by law (GS1 Temporary Code)
1131	Code list identification code	C an17	0		
3055	Code list responsible agency code	C an3	D	*	9 = GS1 This data element is only used if an GS1 code is use in data element 7161.
7160	Special service description	C an35	0		
7160	Special service description	C an35	ο		

This segment is used to specify any allowances or charges related to the complete order response. As the calculation price type (data element 5125 PRI segment) used in the purchase order is always a net price, allowances and/or charges specified in the ALC segment are for information purposes only. If the various allowances and/or charges are applied against a fluctuating price (constantly because of the

#### Segment number: 37

application of other allowances and/or charges) then the sequence of calculation is indicated using this data element.

Example:

ALC+A+++1'

### 5. Segments Layout

#### Segment number: 38

SG19	- C 99 - ALC-AL	I-DTM-SG20-	-SG2	1-8	SG22-SG23-SG24			
ALI - C 5 - Additional information								
Functio	on:							
To indi applica	•	e to the origin	, cust	om	ns preference, fiscal or commercial factors are			
		EDIFACT	GS1	*	Description			
3239	Country of origin name code	C an3	0		Use ISO 3166 two alpha			
9213	Duty regime type code	C an3	0		<ol> <li>1 = Origin subject to EC/EFTA preference</li> <li>2 = Origin subject to other preference agreement</li> </ol>			
4183	Special condition code	C an3	0		6 = Subject to bonus 8 = Subject to discount			
4183	Special condition code	C an3	0					
4183	Special condition code	C an3	0					
4183	Special condition code	C an3	0					
	Special condition code	C an3	Ο					

This segment is used to indicate any special conditions related to the allowances and/or charges specified in the ALC segment.

Example: ALI+++8'

© Copyright GS1

	Segment	number:	39
--	---------	---------	----

SG19	- C 99 - ALC-ALI-I	DTM-SG20	-SG2	1-5	6G22-SG23-SG24					
DTM - C 5 - Date/time/period										
Functio	n:									
To spec	To specify date, and/or time, or period.									
		EDIFACT	GS1	*	Description					
C507 DATE/TIME/PERIOD M M										
2005     Date or time or period function code qualifier     M an3     M *     194 = Start date/time 206 = End date/time										
2380 Date or time or period value C an35 R										
2379 Date or time or period format C an3 R 102 = CCYYMMDD code 203 = CCYYMMDDHHMM										
This seg segmer Exampl DTM+1 DTM+2 This exa	nt. e: 94:20021101:102' 06:20021115:102'				llowances or/charges information specified in the ALC are start on the 1st of November 2002 and finish on					

Segment	number: 40							
SG19	- C	99 - ALC-ALI-[	DTM-SG20	-SG2	1-5	SG22-SG23-SG24		
SG20	- C	1 - QTY-RNG	6					
QTY	Y - M 1 - Quantity							
Functio	n:							
To spec	cify a pertinent q	uantity.						
EDIFACT GS1 * Description								
C186	QUANTITY DE	TAILS	M <b>M</b>					
6063	Quantity type c	ode qualifier	Man3 M * 1 = Discrete quantity					
6060	Quantity		M an35	М				
6411	Measurement u	unit code	C an3	D		This data element is only used if the current product is of variable quantity.		
Seame	nt Notes:							
Ū		o specify quantity	allowance	/char	ge	information.		
Exampl QTY+1								

Segment	t number: 41								
SG19	- C 99 - ALC-ALI-I	DTM-SG20	-SG2	1-8	SG22-SG23-SG24				
SG20	0 - C 1 - QTY-RNG								
RNG	- C 1 - Range de	tails							
Functio	n:								
To iden	tify a range.								
EDIFACT GS1 * Description									
6167	6167 Range type code qualifierM an3M1 = Allowance range 2 = Charge range								
C280	RANGE C R								
6411	Measurement unit code	Man3	М						
6162	Range minimum value	C n18	0						
6152	Range maximum value	C n18	0						
This se Exampl	nt Notes: gment is used to specify ranges, le: +KGM:15'	which app	ly to t	he	previous QTY segment.				

Segment	number: 42								
SG19	<b>SG19</b> - C 99 - ALC-ALI-DTM-SG20-SG21-SG22-SG23-SG24								
SG21 - C 1 - PCD-RNG									
PCD - M 1 - Percentage details									
Functio	n:								
To specify percentage information.									
EDIFACT GS1 * Description									
C501	PERCENTAGE DETAILS	М	М						
5245 Percentage type code qualifier Man3					3 = Allowance or charge				
5482	5482 Percentage C n10 R								
5249	Percentage basis identification code	C an3	0						
1131	Code list identification code	C an17	0						
3055	Code list responsible agency code	C an3	D						
4405	Status description code	C an3	Ν						
Segme	nt Notes:								
-	gment is used to specify percent	age allowa	nce/c	hai	rge information.				
Exampl PCD+3	e:		-	-	5				

Segment	t number: 43								
SG19	- C	99 - ALC-ALI-I	DTM-SG20	-SG2	1-5	G22-SG23-SG24			
SG21	6G21 - C 1 - PCD-RNG								
RNG	- C	1 - Range de	tails						
Functio	n:								
To iden	tify a range.								
EDIFACT GS1 * Description									
6167	6167Range type code qualifierM an3M1 = Allowance range 2 = Charge range								
C280	RANGE C R								
6411	Measurement u	nit code	Man3	М					
6162	Range minimum	n value	C n18	0					
6152	Range maximur	m value	C n18	0					
This se Examp	-	specify ranges,	which app	ly to t	he	previous PCD segment.			

## 5. Segments Layout

Segment n	umber: 44	
SG19	- C	99 - ALC-ALI-DTM-

SG19	- C	- C 99 - ALC-ALI-DTM-SG20-SG21-SG22-SG23-SG24								
SG22	- C	2 - MOA-RN	-RNG							
MOA - M 1 - Monetary amount										
Functio	n:									
To spee	cify a monetary	amount.								
EDIFACT GS1 * Description										
C516	MONETARY	AMOUNT	М	М						
5025	Monetary amo qualifier	ount type code	Man3	М		23 = Charge amount 178 = Exact amount 204 = Allowance amount				
5004	Monetary amo	ount	C n35	R						
6345	Currency ider	tification code	C an3	0		Use ISO 4217 three alpha				
6343	Currency type	e code qualifier	C an3	0						
4405	Status descrip	otion code	C an3	0						
0	nt Notes:									

This segment is used to specify monetary amount allowance/charge information.

Example:

MOA+23:500'

Segment	number: 45						
SG19	- C	99 - ALC-ALI-	DTM-SG20	-SG2	1-5	SG22-SG23-SG24	
SG22	- C	2 - MOA-RN	G				
RNG	- C	1 - Range de	tails				
Functio	n:						
To iden	tify a range.						
			EDIFACT	GS1	*	Description	
6167 Range type code qualifier M an3 M 3 = Monetary range							
C280 RANGE C R							
6411	Measurement	unit code	Man3	М			
6162	Range minimu	ım value	C n18	0			
6152	Range maxim	um value	C n18	0			
Seame	nt Notes:		•	•			
•		o specify ranges	, which app	ly to t	he	previous MOA segment.	
Exampl RNG+3	e: +KGM:800:120	0'					

## 5. Segments Layout

#### Segment number: 46

Seymen	i number. 40						
SG19 - C 99 - ALC-ALI-DTM-SG20-SG21-SG22-SG23-SG24							
<b>SG23</b> - C 1 - RTE-RNG							
RTE	- M	1 - Rate d	etails				
Functio	on:						
To spe	cify rate inform	ation.					
			EDIFACT	GS1	*	Description	
C128	RATE DETAI	LS	М	Μ			
5419 Rate type code qualifier M an3				М		1 = Allowance rate 2 = Charge rate	
5420	Unit price bas	sis rate	M n15	Μ			
5284	Unit price bas	sis value	C n9	Α			
6411	Measuremen	t unit code	C an3	0			
4405	Status descri	ption code	C an3	Ν			
Seame	nt Notes:						
-		to specify rate	allowance/cha	irge ir	nfo	rmation.	
Examp RTE+2				-			

Segment	t number: 47						
SG19	SG19 - C 99 - ALC-ALI-DTM-SG20-SG21-SG22-SG23-SG24						
SG23	- C	1 - RTE-RNG	ì				
RNG	- C	1 - Range de	tails				
Functio	n:						
To iden	itify a range.						
			EDIFACT	GS1	*	Description	
6167	Range type code	e qualifier	M an3	м		1 = Allowance range 2 = Charge range	
C280	RANGE		С	R			
6411	Measurement ur	nit code	Man3	М			
6162	Range minimum	n value	C n18	0			
6152	Range maximum	n value	C n18	0			
This se Examp	-	specify ranges,	which app	ly to t	he	previous RTE segment.	

SG19	- C 99 - ALC-ALI-I	DTM-SG20	-SG21-	SG22-SG23-SG24
SG24	- C 5 - TAX-MOA	N N		
ТАХ	- M 1 - Duty/tax/f	ee details		
Functio	n:			
To spe	cify relevant duty/tax/fee informa	tion.		
		EDIFACT	GS1 *	Description
5283	Duty or tax or fee function code qualifier	M an3	М	5 = Customs duty 7 = Tax
C241	DUTY/TAX/FEE TYPE	С	D	
5153	Duty or tax or fee type name code	C an3	0	GST = Goods and services tax VAT = Value added tax
1131	Code list identification code	C an17	0	
3055	Code list responsible agency code	C an3	D	
5152	Duty or tax or fee type name	C an35	Ο	
C533	DUTY/TAX/FEE ACCOUNT DETAIL	С	0	
5289	Duty or tax or fee account code	M an6	м	
1131	Code list identification code	C an17	0	
3055	Code list responsible agency code	C an3	D	
5286	Duty or tax or fee assessment basis value	C an15	0	
C243	DUTY/TAX/FEE DETAIL	С	Α	
5279	Duty or tax or fee rate code	C an7	0	
1131	Code list identification code	C an17	0	
3055	Code list responsible agency code	C an3	D	
5278	Duty or tax or fee rate	C an17	ο	
5273	Duty or tax or fee rate basis code	C an12	0	
1131	Code list identification code	C an17	0	
3055	Code list responsible agency code	C an3	D	
5305	Duty or tax or fee category code	C an3	D	A = Mixed tax rate E = Exempt from tax S = Standard rate
3446	Party tax identifier	C an20	Ν	
1227	Calculation sequence code	C an3	Ν	

Segment Notes:

This segment is used to specify tax information related to the allowance or charge information for the full message.

Example: TAX+7+VAT+++:::17.5+S'

### 5. Segments Layout

Segment number: 48

Dependency Notes: DE C241 and 5305: Tax types and categories will differ from country to country. They are to be defined by national guidelines.

SG19 - C 99 - ALC-ALI-DTM-SG20-SG21-SG22-SG23-SG24							
SG24	- C	5 - TAX-MO	A				
MOA	- C	1 - Monetary	/ amount				
Functio	n:						
To spec	cify a monetar	y amount.					
			EDIFACT	GS1	*	Description	
C516	MONETARY	AMOUNT	М	М			
5025	Monetary an qualifier	ount type code	Man3	м		124 = Tax amount 125 = Taxable amount	
5004	Monetary am	nount	C n35	R			
6345	Currency ide	ntification code	C an3	Ν			
6343	Currency typ	e code qualifier	C an3	Ν			
4405	Status descr	iption code	C an3	Ν			
Seame	nt Notes:						
-		to specify monet	arv amounts	relat	ed	to the tax segment.	
	9						
Exampl	e: 24:48.90'						

## Segment number: 50

SG26		MD-MEA-Q 37-SG41-S		LI-I	DTM-MOA-GIN-QVR-FTX-SG30-SG31-SG32-SG35-
LIN	- M 1 - Line item				
Functio	n:				
To iden	tify a line item and configuration				
		EDIFACT	GS1	*	Description
1082	Line item identifier	C an6	R		Application generated number of the count of the order response lines.
1229	Action request/notification description code	C an3	R		<ul> <li>1 = Added</li> <li>3 = Changed</li> <li>4 = No action</li> <li>5 = Accepted without amendment</li> <li>7 = Not accepted</li> </ul> DE 1229: Action Request, coded, is the critical DE in this segment. The following code value definitions apply: <ol> <li>1 = Addition : The supplier wishes to add a line to the buyer's purchase order. This may happen if the supplier can not accommodate the complete buyer's purchase order for a line in one delivery, and, suggests splitting the order line into two separate deliveries. When this is done each order response line must refer to the same order number and line number.</li> <li>3 = Changed : The supplier accepts to supply the line item in a purchase order or purchase order change request, but requires one or more changes to the terms set out in the referenced message, as indicated by the data in, and following, the LIN segment. The buyer must acknowledge these requirements by sending a new purchase order or purchase order change request.</li> <li>5 = Accepted : The supplier accepts to supply the line item in a purchase order or purchase order change request.</li> <li>5 = Accepted : The supplier accepts to supply the line item in a purchase order or purchase order change request.</li> <li>7 = Not Accepted : The supplier declines to supply the line item in a purchase order or purchase order change request.</li> </ol>
C212	ITEM NUMBER IDENTIFICATION	С	D		This composite will only be used for the identification of GS1 codes. If another coding structure is being used, e.g. HIBC, this composite will not be used and the code will be detailed in the PIA segment.
7140	Item identifier	C an35	R		Format n14 GTIN - this is the number of the article being ordered.
7143	Item type identification code	C an3	R	*	SRV = GS1 Global Trade Item Number
1131	Code list identification code	C an17	Ν		
3055	Code list responsible agency code	C an3	Ν		
C829	SUB-LINE INFORMATION	С	D		

### 5. Segments Layout

Segment number: 50

		EDIFACT	GS1	*	Description			
5495	Sub-line indicator code	C an3	R	*	1 = Sub-line information			
1082	Line item identifier	C an6	R					
1222	Configuration level number	C n2	Ν					
7083	Configuration operation code	C an3	Ν					
Segmer	nt Notes:							
If Globa The det with the	This segment is used to identify the product being responded to by means of an GTIN. If Global Trade Item Numbers are available it is mandatory to use GTIN within the LIN segment. The detail section of the Purchase Order Response is formed by a repeating group of segments, always starting with the LIN segment.							
Number the line	Note on DE 1082: Numbering rule: In Part I, section 4.10 there is the recommendation "Within EANCOM® it is recommended that the line numbers used in the first occurrence of data element 1082 in the LIN segment be sequential, starting at 1 for each new message."							
Only the - 8 digits - 12 dig - 13 dig	Note on DE 7140: Only the following significant digits are possible: - 8 digits for GTIN 8 codes - 12 digits for GTIN 12 codes - 13 digits for GTIN 13 codes - 14 digits for GTIN 14 codes							
C829 is	Dependency Note: C829 is only used when sub-lines are required. FOR A COMPLETE DESCRIPTION ON THE USAGE OF SUB-LINES PLEASE REFER TO PART I, SECTION 4.10.							
Exampl LIN+1+3	e: 3+5412345111115:SRV'							

## 5. Segments Layout

## Segment number: 51

SG26		MD-MEA-Q 37-SG41-S		LI-	DTM-MOA-GIN-QVR-FTX-SG30-SG31-SG32-SG35-
PIA	- C 25 - Additional	product id			
Functio	n:				
To spe	cify additional or substitutional ite	em identifica	ation o	coc	des.
		EDIFACT	GS1	*	Description
4347 C212	Product identifier code qualifier	M an3	Μ	*	<ul> <li>1 = Additional identification</li> <li>3 = Substituted by</li> <li>4 = Substituted for</li> <li>5 = Product identification</li> <li>DE 4347: Product Id function coded has the following restricted coded functions:</li> <li>1 - Additional Identification - To provide an additional identification for the product previously identified in the LIN segment. The additional identification can consist of :</li> <li>A supplemental identification which provides more information complementary to the GTIN provided in the LIN segment, e.g., a batch number, promotional variant number, product group number, etc.</li> <li>An alternative identification which may be used where no GTIN has been provided in the LIN segment, e.g., a batch number, an HIBC code, etc.</li> <li>3 - Substituted by - To provide the GTIN of a product which has substituted the product identified by the GTIN provided in the LIN segment.</li> <li>In the Purchase Order Response this function code may be used to inform trading partners of the GTIN of the product which is replacing the product originally ordered, identified in the LIN segment. In this case, segment LIN will refer to the original ordered product and the PIA segment will provide the GTIN of a product which has been substituted for the product identified by the GTIN provided in the LIN segment.</li> <li>In the Purchase Order Response this function code may be used to inform trading partners of an GTIN of the product replacing or substituting the original ordered product.</li> <li>4 - Substituted for - To provide the GTIN of a product which has been substituted for the product identified by the GTIN provided in the LIN segment.</li> <li>In the Purchase Order Response this function code may be used to inform trading partners of an GTIN change relevant to a product. In this case, the LIN segment will contain the new GTIN and the 'Substituted for' PIA segment will identify the old GTIN which has been substituted.</li> <li>5 - Product Identification - To provide the primary product identification</li></ul>
<u><u></u></u>	IDENTIFICATION				
7140	Item identifier	C an35	R		
7143	Item type identification code	C an3	R		<ul> <li>AC = HIBC (Health Industry Bar Code)</li> <li>CG = Commodity grouping</li> <li>IB = ISBN (International Standard Book Number)</li> <li>IN = Buyer's item number</li> <li>IT = Buyer's style number</li> <li>SA = Supplier's article number</li> </ul>

#### Segment number: 51

Ŭ		EDIFACT	GS1	*	Description
					ST = Style number
					SRV = GS1 Global Trade Item Number
1131	Code list identification code	C an17	0		
3055	Code list responsible agency code	C an3	D		<ul> <li>9 = GS1</li> <li>91 = Assigned by supplier or supplier's agent</li> <li>92 = Assigned by buyer or buyer's agent</li> </ul>
C212	ITEM NUMBER IDENTIFICATION	С	0		
7140	Item identifier	C an35	R		
7143	Item type identification code	C an3	R		
1131	Code list identification code	C an17	0		
3055	Code list responsible agency code	C an3	D		
C212	ITEM NUMBER IDENTIFICATION	С	0		
7140	Item identifier	C an35	R		
7143	Item type identification code	C an3	R		
1131	Code list identification code	C an17	ο		
3055	Code list responsible agency code	C an3	D		
C212	ITEM NUMBER IDENTIFICATION	С	0		
7140	Item identifier	C an35	R		
7143	Item type identification code	C an3	R		
1131	Code list identification code	C an17	0		
3055	Code list responsible agency code	C an3	D		
C212	ITEM NUMBER IDENTIFICATION	С	0		
7140	Item identifier	C an35	R		
7143	Item type identification code	C an3	R		
1131	Code list identification code	C an17	0		
3055	Code list responsible agency code	C an3	D		

#### Segment Notes:

This segment is used to specify additional or substitutional item identification codes such as a buyers, or sellers item number.

Example:

PIA+1+ABC1234:IN'

In this example the PIA segment is used to provide an additional identification to the GTIN provided in the LIN segment. The GTIN 5412345111115 provided in the LIN segment refers to the internal buyer's item number ABC1234.

PIA+3+5412345111184:SRV'

In this example the PIA segment is used to provide an GTIN of the product which is replacing the original ordered product, identified in the LIN segment by the GTIN 5412345111115.

## Segment number: 51

### PIA+5+2209953C001L:AC'

This example details the HIBC code 2209953C001L which is provided as the primary product code because no GTIN was provided in the LIN segment.

#### Segment number: 52

SG26		MD-MEA-Q 37-SG41-S		LI-	DTM-MOA-GIN-QVR-FTX-SG30-SG31-SG32-SG35-
IMD	- C 99 - Item desc	ription			
Functio	n:				
To dese	cribe an item in either an industry	or free for	mat.		
		EDIFACT	GS1	*	Description
7077	Description format code	C an3	0	*	<ul> <li>A = Free-form long description</li> <li>B = Code and text</li> <li>C = Code (from industry code list)</li> <li>E = Free-form short description</li> <li>F = Free-form</li> <li>S = Structured (from industry code list)</li> </ul>
C272	ITEM CHARACTERISTIC	С	0		
7081	Item characteristic code	C an3	R		98 = Size
1131	Code list identification code	C an17	0		
3055	Code list responsible agency code	C an3	D	*	9 = <mark>GS1</mark> Must be used if DE7081 contains an GS1 code.
C273	ITEM DESCRIPTION	С	Α		
7009	Item description code	C an17	0		CU = Consumer unit (GS1 Permanent Code) DU = Despatch unit (GS1 Permanent Code) TU = Traded unit (GS1 Permanent Code) VQ = Variable quantity product (GS1 Permanent Code)
1131	Code list identification code	C an17	ο		
3055	Code list responsible agency code	C an3	D		9 = GS1 83 = US, National Retail Federation
7008	Item description	C an256	0		
7008	Item description	C an256	0		
3453	Language name code	C an3	0		
7383	Surface or layer code	C an3	Ν		

Segment Notes:

This segment is used to describe the current line item.

It is recommended that this segment only be used for coded descriptions. Data element 7008 in clear text should only be used when no product code is available or when free-form descriptions are required by trading partners. If you wish to indicate that promotional details are marked on the package, then this should be indicated in DE 7233 in the PAC segment.

Example: IMD+C++TU::9' IMD+F++:::CORN CRISPIES:CASE'

### 5. Segments Layout

#### Segment number: 53

SG26		MD-MEA-Q 337-SG41-S		_1-	DTM-MOA-GIN-QVR-FTX-SG30-SG31-SG32-SG35-
MEA	- C 99 - Measure	ments			
Functio	n:				
To spec	cify physical measurements, inc	luding dime	nsion	tol	erances, weights and counts.
		EDIFACT	GS1	*	Description
6311	Measurement purpose code qualifier	M an3	М		PD = Physical dimensions (product ordered)
C502	MEASUREMENT DETAILS	С	Α		
6313	Measured attribute code	C an3	A		DI = Diameter DP = Depth HT = Height dimension ID = Inside diameter LN = Length dimension OD = Outside diameter TH = Thickness
6321	Measurement significance code	C an3	0		3 = Approximately 4 = Equal to
6155	Non-discrete measurement name code	C an17	0		
6154	Non-discrete measurement name	C an70	N		
C174	VALUE/RANGE	С	R		
6411	Measurement unit code	M an3	М		
6314	Measurement value	C an18	0		
6162	Range minimum value	C n18	0	ĺ	
6152	Range maximum value	C n18	ο		
6432	Significant digits quantity	C n2	ο		
7383	Surface or layer code	C an3	Ν		

Segment Notes:

This segment is used to specify the actual physical dimensions of the product being ordered where that product is sold in variable lengths or volumes.

This segment must be used in conjunction with the LIN segment for the precise identification of the ordered product.

Example: MEA+PD+LN:4+MTR:4.6' The precise length of the product identified by the GTIN 5412345111115 is 4.6 metres.

### 5. Segments Layout

#### Segment number: 54

SG26		MD-MEA-Q 37-SG41-S		LI-	DTM-MOA-GIN-QVR-FTX-SG30-SG31-SG32-SG35-
QTY	- C 99 - Quantity		0.11		
Functio	n:				
To spec	cify a pertinent quantity.				
		EDIFACT	GS1	*	Description
C186	QUANTITY DETAILS	М	М		
6063	Quantity type code qualifier	Man3	Μ	*	<ul> <li>1 = Discrete quantity</li> <li>12 = Despatch quantity</li> <li>17 = Quantity on hand</li> <li>21 = Ordered quantity</li> <li>47 = Invoiced quantity</li> <li>52 = Quantity per pack</li> <li>53 = Minimum order quantity</li> <li>54 = Maximum order quantity</li> <li>59 = Number of consumer units in the trader unit</li> <li>83 = Backorder quantity</li> <li>113 = Quantity to be delivered</li> <li>170 = Allocated quantity</li> <li>192 = Free goods quantity</li> <li>246 = Returns replacement quantity</li> <li>Code value '59' is only to be used in the Purchase</li> <li>Order Response for confirmation purposes and not to change any information previously agreed and contained in a price or product catalogue.</li> </ul>
6060	Quantity	M an35	М		
6411	Measurement unit code	C an3	D		This DE is only used if the product being responded to is a variable quantity product.

#### Segment Notes:

This segment is used to specify quantity information related to the current line item. If split deliveries are being used, the quantities for the split delivery are specified in segment group 35. The totals for all quantities expressed in the QTY's at segment group level must equal the value in this QTY segment.

Example: QTY+21:48:KGM'

#### Segment number: 55

SG26 - C 200000 - LIN-PIA-IMD-MEA-QTY-ALI-DTM-MOA-GIN-QVR-FTX-SG30-SG31-SG32-SG35- SG36-SG37-SG41-SG47												
ALI - C 5 - Additional information												
Functio	on:											
To indicate that special conditions due to the origin, customs preference, fiscal or commercial factors are applicable.												
		EDIFACT	GS1	*	Description							
3239	Country of origin name code	C an3	0									
9213	Duty regime type code	C an3	0									
4183	Special condition code	C an3	0		151 = Items from the same dye lot							
4183	Special condition code	C an3	0									
4183	Special condition code	C an3	0									
4183	Special condition code	C an3	0									
4183	Special condition code	C an3	0									
Segme	ent Notes:		-									
This se	egment is used to specify any add	ditional infor	matic	on I	This segment is used to specify any additional information related to the current line item.							

Example: ALI+++151'

## 5. Segments Layout

#### Segment number: 56

SG26		MD-MEA-Q 37-SG41-S		LI-	DTM-MOA-GIN-QVR-FTX-SG30-SG31-SG32-SG35-
DTM	- C 35 - Date/time	/period			
Functio	n:				
To spec	cify date, and/or time, or period.				
		EDIFACT	GS1	*	Description
C507	DATE/TIME/PERIOD	М	м		
2005	Date or time or period function code qualifier	Man3	M	*	2 = Delivery date/time, requested 8 = Order received date/time 11 = Despatch date and/or time 15 = Promotion start date/time 17 = Delivery date/time, estimated 44 = Availability 61 = Cancel if not delivered by this date 63 = Delivery date/time, latest 64 = Delivery date/time, earliest 69 = Delivery date/time, promised for 76 = Delivery date/time, scheduled for 200 = Pick-up/collection date/time of cargo 364 = Minimum shelf life remaining at time of despatch period 382 = Earliest sale date 506 = Back order delivery date/time/period X14 = Requested for delivery week commencing (GS1 Temporary Code) Code value '44' is used to indicate the date on which a product, which is currently not available, will again be available.
2380	Date or time or period value	C an35	R		
2379	Date or time or period format code	C an3	R		102 = CCYYMMDD 203 = CCYYMMDDHHMM 718 = CCYYMMDD-CCYYMMDD

This segment is used to specify any dates related to the current line item.

Example:

DTM+2:20020910:102'

This example requests delivery to be made on the 10th of September 2002.

Segment number: 57

SG26 - C 200000 - LIN-PIA-IMD-MEA-QTY-ALI-DTM-MOA-GIN-QVR-FTX-SG30-SG31-SG32-SG35- SG36-SG37-SG41-SG47							
MOA - C 10 - Monetary amount							
Functio	n:						
To spec	cify a monetary amount.						
EDIFACT GS1 * Description							
C516	MONETARY AMOUNT	М	М				
5025	Monetary amount type code qualifier	Man3	М		40 = Customs value 203 = Line item amount 388 = Total amount including Value Added Tax (VAT)		
5004	Monetary amount	C n35	R				
6345	Currency identification code	C an3	Ν				
6343	Currency type code qualifier	C an3	Ν				
4405	Status description code	C an3	Ν				
Segment Notes: This segment can be used for two purposes, firstly, when allowances/charges are involved, to indicate net amounts for the line, and secondly, to provide valuation amounts, e.g., customs value.							

Example:

MOA+203:1253.42'

#### Segment number: 58

SG26		- C 200000 - LIN-PIA-IMD-MEA-QTY-ALI-DTM-MOA-GIN-QVR-FTX-SG30-SG31-SG32-SG35- SG36-SG37-SG41-SG47					
GIN	- C 1000 - Goods identity number						
Functio	n:						
To give	e specific identification numbers,	either as si	ngle r	un	nbers or ranges.		
		EDIFACT	GS1	*	Description		
7405	Object identification code qualifier	M an3	М		CPE = Coupon number (GS1 Temporary Code) CQE = Cheque number (GS1 Temporary Code)		
C208	IDENTITY NUMBER RANGE	М	Μ				
7402	Object identifier	M an35	Μ				
7402	Object identifier	C an35	0				
C208	IDENTITY NUMBER RANGE	С	0				
7402	Object identifier	M an35	М				
7402	Object identifier	C an35	0				
C208	IDENTITY NUMBER RANGE	С	0				
7402	Object identifier	M an35	М				
7402	Object identifier	C an35	0				
C208	IDENTITY NUMBER RANGE	С	0				
7402	Object identifier	M an35	М				
7402	Object identifier	C an35	0				
C208	IDENTITY NUMBER RANGE	С	0				
7402	Object identifier	M an35	М				
7402	Object identifier	C an35	Ο				

Segment Notes:

This segment is used to indicate individual numbers, or a range of numbers, to be printed on coupons or gift cheques.

Example:

GIN+CPE+AS-1299:AS-1350'

#### Segment number: 59

SG26	- C 200000 - LIN-PIA-IMD-MEA-QTY-ALI-DTM-MOA-GIN-QVR-FTX-SG30-SG31-SG32-SG35- SG36-SG37-SG41-SG47							
QVR	- C 1 - Quantity variances							
Functio	n:							
To spe	cify item details relating to quant	ity variance	s.					
		EDIFACT	GS1	*	Description			
C279	QUANTITY DIFFERENCE INFORMATION	С	Α					
6064	Quantity variance value	M n15	м		Specify the actual variance amount here.			
6063	Quantity type code qualifier	C an3	R		21 = Ordered quantity			
4221 Discrepancy nature identification code		C an3	0		BP = Shipment partial - back order to follow CP = Shipment partial - considered complete, no backorder			
C960	REASON FOR CHANGE	С	0					
4295	Change reason description code	C an3	0		BJ = Item identification code unknown PC = Pack difference			
1131	Code list identification code	C an17	0					
3055	Code list responsible agency code	C an3	D					
4294	Change reason description	C an35	0					
		•						

Segment Notes:

This segment is used to specify quantity variances and reasons for variances between what was ordered and what is available as specified in the QTY segment at line level.

For negative values (e.g. partial shipments) the variance must be expressed as negative.

Example:

QVR+-20:21++BJ'

20 units of the original ordered quantity are not available because the item identification code is unknown.

#### Segment number: 60

SG26		MD-MEA-Q 37-SG41-S		LI-	DTM-MOA-GIN-QVR-FTX-SG30-SG31-SG32-SG35-
FTX	- C 99 - Free text				
Functio	n:				
To prov	vide free form or coded text infor	mation.			
		EDIFACT	GS1	*	Description
4451	Text subject code qualifier	M an3	м		PUR = Purchasing information QQD = Quality demands/requirements ZZZ = Mutually defined
4453	Free text function code	C an3	0		This data element is only used when non-coded free text has been provided in data element C108.
C107	TEXT REFERENCE	С	D		Reference to a standard text. This composite is only used when trading partners have agreed to use mutually defined code values.
4441	Free text value code	M an17	М		001 =standard text
1131	Code list identification code	C an17	0		
3055	Code list responsible agency code	C an3	D		<ul><li>91 = Assigned by supplier or supplier's agen</li><li>92 = Assigned by buyer or buyer's agent</li></ul>
C108	TEXT LITERAL	С	D		This composite is only used if coded text can not be used.
4440	Free text value	M an512	М		
4440	Free text value	C an512	0		
4440	Free text value	C an512	0		
4440	Free text value	C an512	0		
4440	Free text value	C an512	0		
3453	Language name code	C an3	D		ISO 639 two alpha code
4447	Free text format code	C an3	Ν	L	

Segment Notes:

This segment is used to specify any special requirements for the current line item.

Use of this segment in free form is not recommended since it may inhibit automatic processing of the Order Response. Coded references to standard texts is an available functionality which enables automatic processing and reduces transmission and processing overheads. Standard texts should be mutually defined among trading partners and can be used to cover legal and other requirements.

Example: FTX+ZZZ+1+001::91'

### 5. Segments Layout

SG26		-IMD-MEA-Q G37-SG41-S		I-DTM-MOA-GIN-QVR-FTX-SG30-SG31-SG32-SG35-				
SG30	- C 25 - PRI-CUX-DTM							
PRI	- M 1 - Price details							
Functio	n:							
To spe	cify price information.							
		EDIFACT	GS1	* Description				
C509	PRICE INFORMATION	С	R					
5125	Price code qualifier	Man3	M	<ul> <li>AAA = Calculation net</li> <li>AAE = Information price, excluding allowances or charges, including taxes</li> <li>AAF = Information price, excluding allowances or charges and taxes</li> <li>AAA - The price stated is the net price including all allowances and charges and excluding taxes.</li> <li>Allowances and charges may be stated for information purposes only.</li> <li>AAH = Subject to escalation and price adjustment</li> <li>AAQ = Firm price</li> <li>ABL = Base price</li> <li>ABM = Base price difference</li> <li>Use the codes AAH, AAQ, ABL, ABM when dealing with CSA (customer specific articles).</li> </ul>				
5118	Price amount	C n15	R					
5375	Price type code	C an3	0	CT = Contract CA = Catalogue				
5387	Price specification code	C an3	0	AAE = Not subject to fluctuation ALT = Alternate price DPR = Discount price EUP = Expected unit price LBL = Labelling price PRP = Promotional price RTP = Retail price SRP = Suggested retail price				
5284	Unit price basis value	C n9	D					
6411	Measurement unit code	C an3	D	KGM = kilogram				
5213	Sub-line item price change operation code	C an3	N					

Segment Notes:

This segment is used to provide price information for the current line item. The calculation price detailed in the Order Response will always be the Net Unit Price, i.e., Gross Price + Charges - Allowances.

Example: PRI+AAA:14.58:CT:AAE'

Dependency Notes:

Data elements 5284 and 6411 are used when a product is a variable quantity product, e.g. price per 200 kilos, or when the unit of measure for purchasing, delivery, and invoicing are different for a product, e.g. sugar is not a variable quantity product but ordered and delivered in packs, and invoiced in kilos or tonnes.

SG26 - C 200000 - LIN-PIA-IMD-MEA-QTY-ALI-DTM-MOA-GIN-QVR-FTX-SG30-SG31-SG32-SG35- SG36-SG37-SG41-SG47						
SG30	- C 25 - PRI-CUX-	DTM				
CUX	- C 1 - Currencie	s				
Functio	n:					
To spec	cify currencies used in the transa	ction and r	eleva	nt	details for the rate of exchange.	
		EDIFACT	GS1	*	Description	
C504	CURRENCY DETAILS	С	R			
6347	Currency usage code qualifier	Man3	М	*	2 = Reference currency	
6345	Currency identification code	C an3	R		ISO 4217 three alpha	
6343	Currency type code qualifier	C an3	R	*	4 = Invoicing currency 9 = Order currency 10 = Pricing currency 12 = Quotation currency	
6348	Currency rate value	C n4	Ν			
C504	CURRENCY DETAILS	С	D		The second occurrence of this composite is only used if a target currency is being specified.	
6347	Currency usage code qualifier	Man3	М	*	3 = Target currency	
6345	Currency identification code	C an3	R		ISO 4217 three alpha	
6343	Currency type code qualifier	C an3	R	*	4 = Invoicing currency 9 = Order currency 10 = Pricing currency 12 = Quotation currency	
6348	Currency rate value	C n4	0			
5402	Currency exchange rate	C n12	D		The rate of exchange is only used if a target currency has been identified in the second occurrence of C504	
6341	Exchange rate currency market identifier	C an3	N			

This segment is used to specify currency data related to the previous PRI segment.

The CUX segment is mandatory for international exchanges.

This segment is used to indicate the currency, which applies to the price for the current line item.

When specifying Reference and Target Currencies for international trade, one occurrence of CUX is all that is required. The reference currency is identified in the first occurrence of composite C504, with the target currency specified in the second occurrence of C504. The rate of exchange between the two is detailed in DE 5402.

Example: CUX+2:EUR:9' CUX+2:EUR:9+3:USD:4+0.90243'

SG26 - C 200000 - LIN-PIA-IMD-MEA-QTY-ALI-DTM-MOA-GIN-QVR-FTX-SG30-SG31-SG32-SG35- SG36-SG37-SG41-SG47							
SG30	- C 25 - PRI-CUX-DTM						
DTM	- C	5 - Date/time	/period				
Functio	n:						
To spec	cify date, a	nd/or time, or period.					
			EDIFACT	GS1	*	Description	
C507	DATE/TI	ME/PERIOD	М	М			
2005	Date or ti code qua	me or period function lifier	Man3	М		799 = Validity end date	
2380	Date or ti	me or period value	C an35	R			
2379	Date or ti code	me or period format	C an3	R		102 = CCYYMMDD 203 = CCYYMMDDHHMM 718 = CCYYMMDD-CCYYMMDD	

This segment is used to specify the dates (and possibly times) associated with the price of the currently identified product.

#### Example:

DTM+799:19991231:102'

### 5. Segments Layout

Segment n	umber:		
SG26	- C	200000 - LIN-PIA-IMD-MEA-QTY-ALI-DTM-MOA-GIN-QVR-FTX-SG30-SG31-SG32-SG SG36-SG37-SG41-SG47	35-
SG31	- C	9999 - RFF-DTM	
RFF	- M	1 - Reference	
Function:			
To specif	y a refere	ce.	
		EDIFACT GS1 * Description	

		EDIFACT	GS1	*	Description
C506	REFERENCE	М	М		
1153	Reference code qualifier	Man3	M		ACD = Additional reference number AE = Authorization for expense (AFE) number AKO = Action authorization number ANJ = Authorization number BO = Blanket order number CR = Customer reference number CT = Contract number GC = Government contract number IP = Import licence number ON = Order number (buyer) PL = Price list number POR = Purchase order response number PW = Prior purchase order number VN = Order number (supplier)
1154	Reference identifier	C an70	R		
1156	Document line identifier	C an6	D		Line number from original order. This data element is only used to reference line numbers from previous orders, purchase order changes, or purchase order responses.
4000	Reference version identifier	C an35	Ν		
1060	Revision identifier	C an6	Ν		

Segment Notes:

This segment is used to specify any references, which are applicable to the current line item only. References stated here will override those specified in the heading section when the same qualifier is used.

Example:

RFF+PL:4502'

This example refers to a price list reference number 4502.

RFF+ON:62114:6' This example references line number 6 of the buyers order number 62114.

Segment	number.	65	

SG26	26 - C 200000 - LIN-PIA-IMD-MEA-QTY-ALI-DTM-MOA-GIN-QVR-FTX-SG30-SG31-SG32-SG35- SG36-SG37-SG41-SG47						
SG31							
DTM	- C 5 - Date/time	/period					
Function:							
To spec	cify date, and/or time, or period.						
		EDIFACT	GS1	*	Description		
C507	DATE/TIME/PERIOD	М	М				
2005	Date or time or period function code qualifier	Man3	М	*	171 = Reference date/time 194 = Start date/time 206 = End date/time		
2380	Date or time or period value	C an35	R				
2379	Date or time or period format code	C an3	R		102 = CCYYMMDD 203 = CCYYMMDDHHMM		
Segme	nt Notes:						
-		nd times as	socia	ate	d with the preceding RFF segment.		
Exampl							

SG26		иD-МЕА-Q 37-SG41-S		I-DTM-MOA-GIN-QVR-FTX-SG30-SG31-SG32-SG35-			
SG32	- C 99 - PAC-MEA-QTY-SG34						
PAC	- M 1 - Package						
Functio	n:						
To desc	cribe the number and type of pac	kages/phys	sical ur	its.			
		EDIFACT	GS1 *	Description			
7224	Package quantity	C n8	ο				
C531	PACKAGING DETAILS	С	ο				
7075	Packaging level code	C an3	0	1 = Inner 3 = Outer			
7233	Packaging related description code	C an3	0	50 = Package barcoded EAN-13 or EAN-8 51 = Package barcoded ITF-14 52 = Package barcoded UCC or EAN-128			
7073	Packaging terms and conditions code	C an3	0	<ol> <li>Packaging cost paid by supplier</li> <li>Packaging cost paid by recipient</li> <li>Packaging cost not charged (returnable)</li> </ol>			
C202	PACKAGE TYPE	С	ο				
7065	Package type description code	C an17	Α				
1131	Code list identification code	C an17	0				
3055	Code list responsible agency code	C an3	D				
7064	Type of packages	C an35	0				
C402	PACKAGE TYPE IDENTIFICATION	С	Ν				
7077	Description format code	Man3					
7064	Type of packages	M an35					
7143	Item type identification code	C an3					
7064	Type of packages	C an35					
7143	Item type identification code	C an3					
C532	RETURNABLE PACKAGE DETAILS	С	D	Composite C532 is only used where the packaging being described is returnable. This composite identifies who is responsible for the payment of its return.			
8395	Returnable package freight payment responsibility code	C an3	0	1 = Paid by customer 3 = Paid by supplier			
8393	Returnable package load contents code	C an3	Ν				
Segmer	nt Notes:						
-	gment is used to indicate the page	ckaging det	ails for	the current line item.			
Exampl		5 3 20					

SG26	<ul> <li>C 200000 - LIN-PIA-IMD-MEA-QTY-ALI-DTM-MOA-GIN-QVR-FTX-SG30-SG31-SG32-SG35-SG36-SG37-SG41-SG47</li> <li>C 99 - PAC-MEA-QTY-SG34</li> <li>C 5 - Measurements</li> </ul>				
SG32					
MEA					
Functio	n:				
To spe	cify physical measurements, inc	luding dime	nsion	tol	lerances, weights and counts.
		EDIFACT	GS1	*	Description
6311	Measurement purpose code qualifier	M an3	М		PD = Physical dimensions (product ordered)
C502	MEASUREMENT DETAILS	С	Α		
6313	Measured attribute code	C an3	A		DI = Diameter DP = Depth HT = Height dimension ID = Inside diameter LN = Length dimension OD = Outside diameter TH = Thickness
6321	Measurement significance code	C an3	0		3 = Approximately 4 = Equal to
6155	Non-discrete measurement name code	C an17	0		
6154	Non-discrete measurement name	C an70	N		
C174	VALUE/RANGE	С	R		
6411	Measurement unit code	Man3	М		CMT = centimetre FOT = foot MMT = millimetre MTR = metre YRD = yard
6314	Measurement value	C an18	0		
6162	Range minimum value	C n18	0		
6152	Range maximum value	C n18	0		
6432	Significant digits quantity	C n2	0		
7383	Surface or layer code	C an3	Ν		

This segment is used to specify the actual physical dimensions of the product being ordered where that product is sold in variable lengths or volumes.

Example:

MEA+PD+LN:4+MTR:4.6'

The precise length of the product identified by the GTIN 5412345111115 is 4.6 metres.

### 5. Segments Layout

## Segment number: 68

SG26	SG26 - C 200000 - LIN-PIA-IMD-MEA-QTY-ALI-DTM-MOA-GIN-QVR-FTX-SG30-SG31-SG32-SG35- SG36-SG37-SG41-SG47						
SG32	- C	99 - PAC-ME	A-QTY-SG3	4			
QTY	- C	5 - Quantity					
Functio	n:						
To spec	cify a pertin	ent quantity.					
			EDIFACT	GS1	*	Description	
C186	QUANTIT	Y DETAILS	М	М			
6063	Quantity t	ype code qualifier	M an3	М	*	52 = Quantity per pack	
6060	Quantity		M an35	М			
6411	Measuren	nent unit code	C an3	D		This DE is only used if the product ordered is a variable quantity product. KGM = kilogram	
Seame	nt Notes:						
U U		sed to specify the tota	al quantity p	er pa	ck.		
Exampl	-		,				

Segment number: 69

- 3		
SG26	- C	200000 - LIN-PIA-IMD-MEA-QTY-ALI-DTM-MOA-GIN-QVR-FTX-SG30-SG31-SG32-SG35- SG36-SG37-SG41-SG47
SG32	- C	99 - PAC-MEA-QTY-SG34
SG34	- C	99 - PCI-RFF-DTM-GIN
PCI	- M	1 - Package identification

Function:

To specify markings and labels on individual packages or physical units.

		EDIFACT	GS1	*	Description
4233	Marking instructions code	C an3	A		<ul> <li>6 = Mark packages dimensions</li> <li>7 = Mark net weight</li> <li>8 = Mark gross weight</li> <li>10 = Mark batch number</li> <li>14 = Mark expiry date</li> <li>16 = Buyer's instructions</li> <li>17 = Supplier's instructions</li> </ul>
C210	MARKS & LABELS	С	D		Composite C210 identifies specific marks or labels which the buyer wishes to have attached to the packaging.
7102	Shipping marks description	M an35	М		
7102	Shipping marks description	C an35	0		
7102	Shipping marks description	C an35	0		
7102	Shipping marks description	C an35	0		
7102	Shipping marks description	C an35	0		
7102	Shipping marks description	C an35	0		
7102	Shipping marks description	C an35	0		
7102	Shipping marks description	C an35	0		
7102	Shipping marks description	C an35	0		
7102	Shipping marks description	C an35	0		
8275	Container or package contents indicator code	C an3	N		
C827	TYPE OF MARKING	С	Ν		
7511	Marking type code	M an3			
1131	Code list identification code	C an17			
3055	Code list responsible agency code	C an3			

Example: PCI+14'

Segment	t number:	70				
SG26 - C 200000 - LIN-PIA-IMD-MEA-QTY-ALI-DTM-MOA-GIN-QVR-FTX-SG30-SG31-SG32-SG35- SG36-SG37-SG41-SG47						
SG32	- C	99 - PAC-ME	A-QTY-SG3	4		
SG34	- C	99 - PCI-RFF	-DTM-GIN			
RFF	- C	1 - Referenc	е			
Functio	n:					
To spec	cify a refere	ence.				
			EDIFACT	GS1	*	Description
C506	REFERE	NCE	М	М		
1153	Reference	e code qualifier	Man3	м		CT = Contract number IP = Import licence number ON = Order number (buyer) VN = Order number (supplier)
1154	Reference	e identifier	C an70	R		
1156	Documen	t line identifier	C an6	Ν		
4000	Reference	e version identifier	C an35	Ν		
1060	Revision	identifier	C an6	Ν		
Segme	nt Notes:					
Exampl	le:	sed to provide refere	nces associa	ated v	with	n the PCI segment.
RFF+C	T:32455'					

Segment	number: 71					
SG26 - C 200000 - LIN-PIA-IMD-MEA-QTY-ALI-DTM-MOA-GIN-QVR-FTX-SG30-SG31-SG32-SG35- SG36-SG37-SG41-SG47						
SG32	- C 99 - PAC-MEA	A-QTY-SG3	4			
SG34	- C 99 - PCI-RFF-	DTM-GIN				
DTM	- C 5 - Date/time	/period				
Functio	ו:					
To spec	ify date, and/or time, or period.					
		EDIFACT	GS1	*	Description	
C507	DATE/TIME/PERIOD	М	М			
2005	Date or time or period function code qualifier	Man3	М	*	171 = Reference date/time	
2380	Date or time or period value	C an35	R			
2379	Date or time or period format code	C an3	R		102 = CCYYMMDD 203 = CCYYMMDDHHMM	
Segmer	nt Notes:					
-		nd times as	ssocia	ate	d with the preceding RFF segment.	
Exampl DTM+1	e: 71:20020801:102'					

Segment n	umber:	72
SG26	- C	200000 - LIN-PIA-IMD-MEA-QTY-ALI-DTM-MOA-GIN-QVR-FTX-SG30-SG31-SG32-SG35- SG36-SG37-SG41-SG47
SG32	- C	99 - PAC-MEA-QTY-SG34
SG34	- C	99 - PCI-RFF-DTM-GIN
GIN	- C	99 - Goods identity number

Function:

To give specific identification numbers, either as single numbers or ranges.

		EDIFACT	GS1	*	Description
7405	Object identification code qualifier	M an3	Μ	*	AW = Serial shipping container code BJ = Serial shipping container code BN = Serial number BX = Batch number SRV = GS1 Global Trade Item Number (GS1 Temporary Code)
C208	IDENTITY NUMBER RANGE	М	М		
7402	Object identifier	M an35	М		
7402	Object identifier	C an35	0		
C208	IDENTITY NUMBER RANGE	С	0		
7402	Object identifier	M an35	Μ		
7402	Object identifier	C an35	0		
C208	IDENTITY NUMBER RANGE	С	0		
7402	Object identifier	M an35	М		
7402	Object identifier	C an35	0		
C208	IDENTITY NUMBER RANGE	С	0		
7402	Object identifier	M an35	М		
7402	Object identifier	C an35	0		
C208	IDENTITY NUMBER RANGE	С	0		
7402	Object identifier	M an35	М		
7402	Object identifier	C an35	0		

Segment Notes:

This segment is used to indicate numbers, which are to be marked on the packages for the current line item.

Example: GIN+AW+35412345000000014:35412345000000106'

SG26	- C 200000 - LIN-PIA-IMD-MEA-QTY-ALI-DTM-MOA-GIN-QVR-FTX-SG30-SG31-SG32-SG35- SG36-SG37-SG41-SG47							
SG35	- C 9999 - LOC-QTY-DTM							
LOC	- M 1 - Place/loca	tion identifi	cation					
Functio	n:							
To iden	tify a place or a location and/or r	elated locat	tions.					
		EDIFACT	GS1 *	Description				
3227	Location function code qualifier	M an3	M *	7 = Place of delivery				
C517	LOCATION IDENTIFICATION	С	Α					
3225	Location name code	C an25	Α	GLN - Format n13				
1131	Code list identification code	C an17	0					
3055	Code list responsible agency code	C an3	D	9 = GS1 DE 3055 must be used if DE 3225 is used and does not contain an UN/LOCODE.				
3224	Location name	C an256	0					
C519	RELATED LOCATION ONE IDENTIFICATION	С	0					
3223	First related location name code	C an25	R	Specify ultimate delivery location, e.g. a specific point on a works site. GLN - Global Location number - Format n13				
1131	Code list identification code	C an17	0					
3055	Code list responsible agency code	C an3	D	DE 3055 must be used if DE 3223 is used and does not contain an UN/LOCODE. 9 = GS1				
3222	First related location name	C an70	0					
C553	RELATED LOCATION TWO IDENTIFICATION	С	0					
3233	Second related location name code	C an25	R	Used to further detail the delivery location. GLN - Global Location number - Format n13				
1131	Code list identification code	C an17	0					
3055	Code list responsible agency code	C an3	D	DE 3055 must be used if DE 3233 is used and does not contain an UN/LOCODE. 9 = GS1				
3232	Second related location name	C an70	0					
5479	Relation code	C an3	Ν					
0	nt Notes: gment is used to identify the loca							

LOC+7+4012345500004::9'

#### Segment number: 74

SG26	- C	200000 - LIN-PIA-IMD-MEA-QTY-ALI-DTM-MOA-GIN-QVR-FTX-SG30-SG31-SG32-SG35- SG36-SG37-SG41-SG47							
SG35	- C	9999 - LOC-QT	Y-DTM						
QTY	- C	1 - Quantity	1 - Quantity						
Functio	n:								
To spec	cify a pertir	nent quantity.							
			EDIFACT	GS1	*	Description			
C186	QUANTIT	Y DETAILS	М	М					
6063	Quantity t	ype code qualifier	M an3	М	*	11 = Split quantity 83 = Backorder quantity			
6060	Quantity		M an35	М					
6411	Measurer	nent unit code	C an3	D		This DE is only used if the product being responded to is a variable quantity product.			

This segment is used to indicate the delivery quantity for the delivery location specified in the previous LOC segment. The total of all quantities specified in segment group 35 for the line, must equal the value for the total quantity detailed in the QTY segment at line level.

Example:

QTY+11:14'

<b>SG26</b> - C 200000 - LIN-PIA-IMD-MEA-QTY-ALI-DTM-MOA-GIN-QVR-FTX-SG30-SG31-SG32-SG35- SG36-SG37-SG41-SG47						
SG35	- C 9999 - LOC-QTY	-DTM				
DTM	- C 5 - Date/time	/period				
Functio	n:					
To spec	cify date, and/or time, or period.					
		EDIFACT	GS1	*	Description	
C507	DATE/TIME/PERIOD	М	Μ			
2005	Date or time or period function code qualifier	Man3	Μ	*	2 = Delivery date/time, requested 11 = Despatch date and/or time 61 = Cancel if not delivered by this date 63 = Delivery date/time, latest 64 = Delivery date/time, earliest 69 = Delivery date/time, promised for 76 = Delivery date/time, scheduled for 200 = Pick-up/collection date/time of cargo X14 = Requested for delivery week commencing (GS1 Temporary Code)	
2380	Date or time or period value	C an35	R			
2379	Date or time or period format code	C an3	R		102 = CCYYMMDD 203 = CCYYMMDDHHMM 718 = CCYYMMDD-CCYYMMDD	

Segment Notes:

This segment is used to indicate the date, time or period on which the split delivery will take place to the location identified in the LOC segment.

Example: DTM+2:20020915:102'

SG26	- C 200000 - LIN-PIA-IMD-MEA-QTY-ALI-DTM-MOA-GIN-QVR-FTX-SG30-SG31-SG32-SG35- SG36-SG37-SG41-SG47							
SG36	- C 10 - TAX-MOA							
ТАХ	- M 1 - Duty/tax/fe	ee details						
Functio	n:							
To spec	cify relevant duty/tax/fee informat	tion.						
		EDIFACT	GS1	* Description				
5283	Duty or tax or fee function code qualifier	M an3	М	5 = Customs duty 7 = Tax				
C241	DUTY/TAX/FEE TYPE	С	D					
5153	Duty or tax or fee type name code	C an3	0	GST = Goods and services tax IMP = Import tax VAT = Value added tax				
1131	Code list identification code	C an17	0					
3055	Code list responsible agency code	C an3	D					
5152	Duty or tax or fee type name	C an35	0					
C533	DUTY/TAX/FEE ACCOUNT DETAIL	С	0					
5289	Duty or tax or fee account code	Man6	М					
1131	Code list identification code	C an17	Ο					
3055	Code list responsible agency code	C an3	D					
5286	Duty or tax or fee assessment basis value	C an15	0					
C243	DUTY/TAX/FEE DETAIL	С	Α					
5279	Duty or tax or fee rate code	C an7	ο					
1131	Code list identification code	C an17	0					
3055	Code list responsible agency code	C an3	D					
5278	Duty or tax or fee rate	C an17	R					
5273	Duty or tax or fee rate basis code	C an12	0					
1131	Code list identification code	C an17	Ο					
3055	Code list responsible agency code	C an3	D					
5305	Duty or tax or fee category code	C an3	D	A = Mixed tax rate E = Exempt from tax S = Standard rate				
3446	Party tax identifier	C an20	Ο					
1227	Calculation sequence code	C an3	Ν					

Segment Notes:

This segment is used to identify the type and rate of tax that is applicable for the current line item. This segment is only used if the tax rate at line level differs from the rate specified in the header section.

Segment number: 76

Example: TAX+7+VAT+++:::17.5+S'

Dependency Notes: DE C241 and 5305: Tax types and categories will differ from country to country. They are to be defined by national guidelines.

SG26 - C 200000 - LIN-PIA-IMD-MEA-QTY-ALI-DTM-MOA-GIN-QVR-FTX-SG30-SG31-SG32-SG35- SG36-SG37-SG41-SG47						
SG36	- C 10 - TAX-MO	4				
MOA	- C 1 - Monetary	amount				
Functio	n:					
To spe	cify a monetary amount.					
		EDIFACT	GS1	*	Description	
C516	MONETARY AMOUNT	М	М			
5025	Monetary amount type code qualifier	M an3	М		124 = Tax amount 125 = Taxable amount	
5004	Monetary amount	C n35	R			
6345	Currency identification code	C an3	Ν	ĺ		
6343	Currency type code qualifier	C an3	Ν			
4405	Status description code	C an3	Ν			
Seame	nt Notes:		•			
-	gment is used to indicate tax an	nounts relate	ed to	the	e preceding TAX segment.	
Examp MOA+1	le:  24:324.55'					

SG26	t number: 78 - C 200000 - LIN-PIA-IN	MD-MFA-O	ΤΥ-ΑΙ	-	DTM-MOA-GIN-QVR-FTX-SG30-SG31-SG32-SG35-	
0020	SG36-SG37-SG41-SG47					
SG37	- C 999 - NAD-SG4	0				
NAD	- M 1 - Name and	laddress				
Functio	n:					
	cify the name/address and their r ed by C080 thru 3207.	elated func	tion, e	eith	ner by C082 only and/or unstructured by C058 or	
		EDIFACT	GS1	*	Description	
3035	Party function code qualifier	M an3	м		UD = Ultimate customer	
C082	PARTY IDENTIFICATION DETAILS	С	Α			
3039	Party identifier	M an35	М		For identification of parties it is recommended to use GLN - Format n13.	
1131	Code list identification code	C an17	Ο			
3055	Code list responsible agency code	C an3	R	*	9 = <mark>GS1</mark>	
C058	NAME AND ADDRESS	С	0		This composite may only be used to fulfill the requirements of directive 2003/58/EC, article 4.	
3124	Name and address description	M an35	М			
3124	Name and address description	C an35	ο			
3124	Name and address description	C an35	ο			
3124	Name and address description	C an35	ο			
3124	Name and address description	C an35	ο			
C080	PARTY NAME	С	D			
3036	Party name	M an35	М			
3036	Party name	C an35	ο			
3036	Party name	C an35	0			
3036	Party name	C an35	0			
3036	Party name	C an35	ο			
3045	Party name format code	C an3	0			
C059	STREET	С	D			
3042	Street and number or post office box identifier	M an35	М			
3042	Street and number or post office box identifier	C an35	0			
3042	Street and number or post office box identifier	C an35	0			
3042	Street and number or post office box identifier	C an35	0			
3164	City name	C an35	D			
C819	COUNTRY SUB-ENTITY DETAILS	С	D			
3229	Country sub-entity name code	C an9	0			
1131	Code list identification code	C an17	0			
	Code list responsible agency					

#### 5. Segments Layout

#### Segment number: 78

		EDIFACT	GS1	*	Description
3055	code	C an3	0		
3228	Country sub-entity name	C an70	0		County/State, clear text.
3251	Postal identification code	C an17	D		
3207	Country name code	C an3	D		ISO 3166 two alpha code

Segment Notes:

This segment is used to specify the ultimate (end) customer for the current line item, i.e., the party sending the order will in turn sell the goods to, or the party on whose behalf the buyer is acting as an agent.

Example: NAD+UD+5467895056010::9'

Dependency Notes:

The following composites and data elements are only used when a coded name and address can not be used. The affected composites and data elements are as follows: C080 - C059 - 3164 - C819 - 3251 - 3207

Segment	number.	79	

SG26		A-IMD-MEA-Q SG37-SG41-S		I-DTM-MOA-GIN-QVR-FTX-SG30-SG31-SG32-SG35-		
SG37	- C 999 - NAD-SG40					
SG40	- C 5 - CTA-COM					
СТА	- M 1 - Contact information					
Functio	in:					
To identify a person or a department to whom communication should be directed.						
		EDIFACT	GS1	* Description		
3139	Contact function code	C an3	R	IC = Information contact		
C056	DEPARTMENT OR EMPLOYEE DETAILS	С	0			
	Department or employee	C an17	0			
3413	name code					

This segment is used to provide contact and communications information for the ultimate customer identified in the NAD segment.

Example: CTA+IC+:MARK CARTER'

#### Segment number: 80

segmen	t number: 8	50						
SG26	- C		MD-MEA-Q 37-SG41-S		LI-	DTM-MOA-GIN-QVR-FTX-SG30-SG31-SG32-SG35-		
SG37	- C	999 - NAD-SG4	9 - NAD-SG40					
SG40	- C	5 - CTA-CON	TA-COM					
СОМ	- C	5 - Communi	cation conta	act				
Functio	n:							
To iden	tify a comn	nunication number of	a departme	ent or	аp	person to whom communication should be directed.		
			EDIFACT	GS1	*	Description		
C076	COMMUN	NICATION T	М	М				
3148	Communi identifier	cation address	M an512	М				
3155	Communi qualifier	cation address code	M an3	М		AO = Uniform Resource Location (URL) EM = Electronic mail TE = Telephone		
Segme	nt Notes:		•					
	-	sed to identify the con ntified in the CTA seg		ns nur	nb	er and the type of communications used for the person		

Example: COM+00448132445322:TE'

Segment	t number: 81						
SG26		MD-MEA-Q 37-SG41-S		LI-	DTM-MOA-GIN-QVR-FTX-SG30-SG31-SG32-SG35-		
SG41	I - C 99 - ALC-ALI-DTM-SG42-SG43-SG44-SG45-SG46						
ALC	- M 1 - Allowance	e or charge					
Functio	n:						
To iden	tify allowance or charge details.		_				
		EDIFACT	GS1	*	Description		
5463	Allowance or charge code qualifier	M an3	м		A = Allowance C = Charge N = No allowance or charge		
C552	ALLOWANCE/CHARGE	С	0				
1230	Allowance or charge identifier	C an35	D		If code '69' is used in DE 5189, the agreement number must be specified in DE 1230.		
5189	Allowance or charge identification code	C an3	0		69 = Charge for a customer specific finish		
4471	Settlement means code	C an3	0		<ul> <li>3 = Vendor check/cheque to customer</li> <li>5 = Charge to be paid by vendor</li> <li>6 = Charge to be paid by customer</li> </ul>		
1227	Calculation sequence code	C an3	D		<ul> <li>1 = First step of calculation</li> <li>2 = Second step of calculation</li> <li>etc, etc, etc</li> <li>9 = Ninth step of calculation</li> <li>The calculation sequence indicator is used when multiple allowances and/or charges are applicable. If various allowances and/or charges percentages, quantities, monetary amount or rates are applicable to the same base price, then the calculation sequence indicator will always equal one. If the various allowances and/or charges are applied against a fluctuating price (constantly changing because of the application of other allowances and/or charges) then the sequence of calculation is indicated using this data element.</li> <li>If the allowance or charge is not to be applied against a fixed price then the calculation sequence indicator must be included.</li> </ul>		
C214	SPECIAL SERVICES	С	D		This composite is only included if the supplier knows the type of allowance or charge.		
7161	Special service description code	C an3	R		DDA = Dealer discount/allowance (GS1 Temporary Code) TD = Trade discount DDA - A discount is a reduction in price of an item offered on a one off basis. An important distinction to make between a discount and an allowance is that an allowance is a reduction which is offered on a regular basis. X40 = Allowance/charge regulated by law (GS1 Temporary Code)		
1131	Code list identification code	C an17	0	İ			
3055	Code list responsible agency code	C an3	D	*	9 = GS1 91 = Assigned by supplier or supplier's agent 92 = Assigned by buyer or buyer's agent		

#### Segment number: 81

	EDIFACT	GS1	*	Description
				This data element is only used if GS1 Codes are used in data element 7161.
7160 Special service description	C an35	0		
7160 Special service description	C an35	0		

#### Segment Notes:

This segment is used to specify any allowances or charges for the current line item. As the calculation price type (data element 5152 PRI segment) used in the purchase order response is always as net price, allowances and/or charges specified in the ALC segment group are only for information purposes.

Example: ALC+A+++1'

#### Segment number: 82

SG26	- C 200000 - LIN-PIA-IMD-MEA-QTY-ALI-DTM-MOA-GIN-QVR-FTX-SG30-SG31-SG32-SG35- SG36-SG37-SG41-SG47							
SG41	- C 99 - ALC-ALI-	ALC-ALI-DTM-SG42-SG43-SG44-SG45-SG46						
ALI	- C 5 - Additiona	C 5 - Additional information						
Functio	on:							
To indi applica	•	to the origin	, cust	on	ns preference, fiscal or commercial factors are			
		EDIFACT	GS1	*	Description			
3239	Country of origin name code	C an3	0		Use ISO 3166 two alpha code.			
9213	Duty regime type code	C an3	0					
4183	Special condition code	C an3	0		6 = Subject to bonus 8 = Subject to discount			
4183	Special condition code	C an3	0					
4183	Special condition code	C an3	0					
4183	Special condition code	C an3	0					
4183	Special condition code	C an3	0					
Segme	ent Notes:							
This se		pecial condit	ions r	rela	ated to the allowance and/or charge specified in the			
Examp								

ALI+++8'

SG26	- C		MD-MEA-Q 37-SG41-S		LI-	DTM-MOA-GIN-QVR-FTX-SG30-SG31-SG32-SG35
SG41	- C	99 - ALC-ALI-I	DTM-SG42	-SG4	3-8	GG44-SG45-SG46
DTM	- C	5 - Date/time	/period			
Functio	n:					
To spec	cify date, a	nd/or time, or period.				
			EDIFACT	GS1	*	Description
C507	DATE/TI	ME/PERIOD	М	М		
2005	Date or ti code qua	me or period function lifier	Man3	М	*	194 = Start date/time 206 = End date/time
2380	Date or ti	me or period value	C an35	R		
2379	Date or ti code	me or period format	C an3	R		102 = CCYYMMDD 203 = CCYYMMDDHHMM 718 = CCYYMMDD-CCYYMMDD

This segment is used to specify any dates which are related to the allowances and/or charges detailed in the ALC segment.

Example: DTM+194:20021201:102' DTM+206:20021224:102'

This example indicates that the allowances and/or charges are valid from the 1st of December 2002 to the 24th of December 2002.

### 5. Segments Layout

#### Segment number: 84

•••g•		•
SG26	- C	200000 - LIN-PIA-IMD-MEA-QTY-ALI-DTM-MOA-GIN-QVR-FTX-SG30-SG31-SG32-SG35- SG36-SG37-SG41-SG47
SG41	- C	99 - ALC-ALI-DTM-SG42-SG43-SG44-SG45-SG46
SG42	- C	1 - QTY-RNG
QTY	- M	1 - Quantity
Function:		

#### To specify a pertinent quantity.

		EDIFACT	GS1	*	Description
C186	QUANTITY DETAILS	Μ	М		
6063	Quantity type code qualifier	Man3	Μ		1 = Discrete quantity
6060	Quantity	M an35	М		
6411	Measurement unit code	C an3	D		KGM = kilogram This data element is only used if the current product is of variable quantity.

#### Segment Notes:

This segment is used to specify quantity allowance/charge information.

### Example:

QTY+1:35'

### 5. Segments Layout

SG32-SG35-

#### Segment number: 86

ooginon		50						
SG26	- C	- C 200000 - LIN-PIA-IMD-MEA-QTY-ALI-DTM-MOA-GIN-QVR-FTX-SG30-SG31-SG32-SG35- SG36-SG37-SG41-SG47						
SG41	- C	- C 99 - ALC-ALI-DTM-SG42-SG43-SG44-SG45-SG46						
SG43	- C	- C 1 - PCD-RNG						
PCD	- M	- M 1 - Percentage details						
Functio	Function:							
To spee	cify percent	tage information.						
			EDIFACT	GS1	*	Description		
C501	PERCEN	TAGE DETAILS	М	М				
5245	5245 Percentage type code qualifier			М		3 = Allowance or charge		
5482 Percentage C n10			C n10	R				
5249	Percentag code	ge basis identifica	ation C an3	0				

0

 3055
 Code list responsible agency code
 C an..3
 D

 4405
 Status description code
 C an..3
 N

 Segment Notes:
 This segment is used to specify percentage allowance/charge information.

1131 Code list identification code

C an..17

Example:

PCD+3:2.75'

SG26	- C	- C 200000 - LIN-PIA-IMD-MEA-QTY-ALI-DTM-MOA-GIN-QVR-FTX-SG30-SG31-SG32-SG35- SG36-SG37-SG41-SG47							
SG41	- C 99 - ALC-ALI-DTM-SG42-SG43-SG44-SG45-SG46								
SG43	- C	1 - PCD-RI	NG						
RNG	- C	1 - Range	details						
Function:									
To ider	ntify a range	).							
EDIFACT GS1 * Description									
6167	Range typ	be code qualifier	M an3	М		1 = Allowance range 2 = Charge range			
C280	RANGE		С	R					
6411	Measuren	nent unit code	M an3	М		KGM = kilogram			
6162	Range mi	nimum value	C n18	0					
6152	Range ma	aximum value	C n18	Ο					
Seame	nt Notes:								
Segment Notes: This segment is used to specify ranges, which apply to the previous PCD segment.									
		Example: RNG+1+KGM:15000:25000'							

Segment SG26	t number: 88 - C 200000 - LIN-PIA		τν-Δ	-	DTM-MOA-GIN-QVR-FTX-SG30-SG31-SG32-SG35-			
3620	SG36-SG37-SG41-SG47							
SG41	- C 99 - ALC-AL	I-DTM-SG42	-SG4	3-8	SG44-SG45-SG46			
SG44	- C 2 - MOA-RI	NG						
MOA	- M 1 - Monetar	y amount						
Function:								
To spe	cify a monetary amount.							
EDIFACT GS1 * Description								
C516	MONETARY AMOUNT	М	М					
5025	Monetary amount type code qualifier	Man3	М		23 = Charge amount 178 = Exact amount 204 = Allowance amount			
5004	Monetary amount	C n35	R					
6345	Currency identification code	C an3	ο					
6343	Currency type code qualifier	C an3	0					
4405	Status description code	C an3	0					
Seame	nt Notes:	•			•			
Segment Notes: This segment is used to specify monetary amount allowance/charge information.								
Examp MOA+2								

Segment	egment number: 89								
SG26	- C 200000 - LIN-PIA-IMD-MEA-QTY-ALI-DTM-MOA-GIN-QVR-FTX-SG30-SG31-SG32-SG35- SG36-SG37-SG41-SG47								
SG41	- C	99 - ALC-ALI-	DTM-SG42	-SG4	3-8	6G44-SG45-SG46			
SG44	- C	2 - MOA-RN	G						
RNG	- C	1 - Range de	etails						
Function:									
To identify a range.									
EDIFACT GS1 * Description									
6167 Range type code qualifier M an3 M 3 = Monetary range				3 = Monetary range					
C280	RANGE		С	R					
6411	Measurer	nent unit code	Man3	Μ		KGM = kilogram			
6162	Range mi	nimum value	C n18	Ο					
6152	Range ma	aximum value	C n18	Ο					
Seame	ent Notes:		1						
-		sed to specify ranges	which ann	lv to ti	he	previous MOA segment			
This segment is used to specify ranges, which apply to the previous MOA segment.									
Examp RNG+3	le: 3+KGM:15'								

Segment SG26	26 - C 200000 - LIN-PIA-IMD-MEA-QTY-ALI-DTM-MOA-GIN-QVR-FTX-SG30-SG31-SG32-SG35- SG36-SG37-SG41-SG47							
SG41								
SG45	- C	1 - RTE-RI	NG					
RTE	- M	1 - Rate de	etails					
Functio	on:							
To spe	cify rate info	ormation.						
EDIFACT GS1 * Description								
C128	RATE DE	TAILS	М	М				
5419	Rate type	code qualifier	M an3	М		1 = Allowance rate 2 = Charge rate		
5420	Unit price	basis rate	M n15	М				
5284	Unit price	basis value	C n9	Α				
6411	Measurer	nent unit code	C an3	0				
4405	Status de	scription code	C an3	Ν				
Segme	nt Notes:							
This segment is used to specify rate allowance/charge information.								
•	Example: RTE+1:14.75'							

SG26	- C								
	SG36-SG37-SG41-SG47 - C 99 - ALC-ALI-DTM-SG42-SG43-SG44-SG45-SG46								
SG41	- C			-864	3-8	6644-8645-8646			
SG45	- C	1 - RTE-RN	١G						
RNG	- C	1 - Range o	details						
Function:									
To identify a range.									
EDIFACT GS1 * Description									
6167	Range typ	be code qualifier	M an3	м		1 = Allowance range 2 = Charge range			
C280	RANGE		С	R					
6411	Measurer	nent unit code	M an3	М		KGM = kilogram			
6162	Range mi	nimum value	C n18	0					
6152	Range ma	aximum value	C n18	0					
Seame	nt Notes:		·	•					
Segment Notes: This segment is used to specify ranges which apply to the previous RTE segment.									
Example: RNG+1+KGM:400:1200'									

SG26		MD-MEA-Q 37-SG41-S		-DTM-MOA-GIN-QVR-FTX-SG30-SG31-SG32-SG35-					
SG41	- C 99 - ALC-ALI-I	DTM-SG42	-SG43-	SG44-SG45-SG46					
SG46	- C 5 - TAX-MOA								
ТАХ	- M 1 - Duty/tax/fee details								
Functio	n:								
To spe	cify relevant duty/tax/fee information	tion.							
		EDIFACT	GS1 *	Description					
5283	Duty or tax or fee function code qualifier	M an3	м	5 = Customs duty 7 = Tax					
C241	DUTY/TAX/FEE TYPE	С	D						
5153	Duty or tax or fee type name code	C an3	0	GST = Goods and services tax VAT = Value added tax					
1131	Code list identification code	C an17	0						
3055	Code list responsible agency code	C an3	D						
5152	Duty or tax or fee type name	C an35	0						
C533	DUTY/TAX/FEE ACCOUNT DETAIL	С	0						
5289	Duty or tax or fee account code	Man6	м						
1131	Code list identification code	C an17	0						
3055	Code list responsible agency code	C an3	D						
5286	Duty or tax or fee assessment basis value	C an15	0						
C243	DUTY/TAX/FEE DETAIL	С	Α						
5279	Duty or tax or fee rate code	C an7	0						
1131	Code list identification code	C an17	ο						
3055	Code list responsible agency code	C an3	D						
5278	Duty or tax or fee rate	C an17	R						
5273	Duty or tax or fee rate basis code	C an12	0						
1131	Code list identification code	C an17	0						
3055	Code list responsible agency code	C an3	D						
5305	Duty or tax or fee category code	C an3	D	A = Mixed tax rate E = Exempt from tax S = Standard rate					
3446	Party tax identifier	C an20	0						
1227	Calculation sequence code	C an3	Ν						

Segment Notes:

This segment is used to specify any taxes or duties, which related to the allowance or charge for the current line item.

Segment number: 92

Example: TAX+7+VAT+++:::17.5+S'

Dependency Notes: DE C241 and 5305: Tax types and categories will differ from country to country. They are to be defined by national guidelines.

SG26	- C 200000 - LIN-PIA-IMD-MEA-QTY-ALI-DTM-MOA-GIN-QVR-FTX-SG30-SG31-SG32-SG35- SG36-SG37-SG41-SG47						
SG41	G41 - C 99 - ALC-ALI-DTM-SG42-SG43-SG44-SG45-SG46						
SG46	G46 - C 5 - TAX-MOA						
MOA	- C	1 - Monetary	amount				
Functio	n:						
To spe	cify a mone	etary amount.					
EDIFACT GS1 * Description							
C516	MONETA	RY AMOUNT	М	М			
5025	Monetary qualifier	amount type code	Man3	М		124 = Tax amount 125 = Taxable amount	
5004	Monetary	amount	C n35	R			
6345	Currency	identification code	C an3	Ν			
6343	Currency	type code qualifier	C an3	Ν			
4405	Status de	scription code	C an3	Ν			
Segment Notes:							
This segment is used to specify monetary amounts related to the previous TAX segment.							
	•			relat	cu		
Examp MOA+1	le: 24:877.22						

SG26		MD-MEA-Q 37-SG41-S		I-DTM-MOA-GIN-QVR-FTX-SG30-SG31-SG32-SG35-					
SG47	- C 10 - TDT								
TDT	- M 1 - Details of transport								
Functio	n:								
and the	cify the transport details such as identification of the means of tragment may be pointed to by the T	ansport.		t, means of transport, its conveyance reference number					
	<u>, , , , , , , , , , , , , , , , , , , </u>	EDIFACT		* Description					
8051	Transport stage code qualifier	M an3	м	12 = At departure 13 = At destination 20 = Main-carriage transport					
8028	Means of transport journey identifier	C an17	0	Reference number covering the transport.					
C220	MODE OF TRANSPORT	С	Α						
8067	Transport mode name code	C an3	R						
8066	Transport mode name	C an17	Ν						
C228	TRANSPORT MEANS	С	0						
8179	Transport means description code	C an8	D	23 = Rail bulk car 31 = Truck					
8178	Transport means description	C an17	D						
C040	CARRIER	С	ο						
3127	Carrier identifier	C an17	Α	GLN - Global Location number - Format n13					
1131	Code list identification code	C an17	ο						
3055	Code list responsible agency code	C an3	D	9 = GS1					
3128	Carrier name	C an35	0						
8101	Transit direction indicator code	C an3	0	BS = Buyer to supplier SB = Supplier to buyer					
C401	EXCESS TRANSPORTATION INFORMATION	С	N						
8457	Excess transportation reason code	Man3							
8459	Excess transportation responsibility code	Man3							
7130	Customer shipment authorisation identifier	C an17							
C222	TRANSPORT IDENTIFICATION	С	0						
8213	Transport means identification name identifier	C an9	0						
1131	Code list identification code	C an17	ο						
3055	Code list responsible agency code	C an3	D	DE 3055 must be used if DE 8213 is used.					
8212	Transport means identification name	C an35	R	Vehicle license plate/Aircraft number.					
	Transport means nationality								

Segment number: 94

		EDIFACT	GS1	*	Description
8453	code	C an3	0		ISO 3166 two alpha code
8281	Transport means ownership indicator code	C an3	Ν		

#### Segment Notes:

This segment may be used to specify transport information for the current line item, such as requesting an express transport service. It overrides any transport details specified in the TDT segment at the heading level of the message.

Example: TDT+20++30+31'

Dependency Notes:

Data Elements 8179 and 8178 are only used when the type of transport must be specifically identified, that is, a generic description such as road transport is unsuitable.

#### 5. Segments Layout

UNS	UNS - M 1 - Section control							
Functio	Function:							
To sepa	arate header, detail	and summary section	s of a n	nes	ssage.			
Notes:	Notes:							
To be used by message designers only when required to avoid ambiguities.								
	EDIFACT GS1 * Description							
0081	Section identificati	ion Ma1	М	*	S = Detail/summary section separation			
Segme	nt Notes:							
This se	This segment is used to separate the detail and summary sections of the message.							
	Example: UNS+S'							

#### 5. Segments Layout

MOA	- C 12 - Monetary	amount				
Functio	n:					
To spe	cify a monetary amount.					
		EDIFACT	GS1	*	Description	
C516	MONETARY AMOUNT	М	Μ			
5025	Monetary amount type code qualifier	M an3	М		79 = Total line items amount 86 = Message total monetary amount 176 = Message total duty/tax/fee amount 259 = Total charges 260 = Total allowances	
5004	Monetary amount	C n35	R			
6345	Currency identification code	C an3	Ν			
6343	Currency type code qualifier	C an3	Ν			
4405	Status description code	C an3	Ν			
4405       Status description code       C an3       N         Segment Notes:       This segment is used to indicate total amounts for the purchase order response.         Example:       MOA+79:15000'         MOA+259:400'       MOA+260:1800'         Assuming that the currency of the order response is EURO sterling, the total value of the line items identified in the message is 15000 EURO with the total value of charges and allowances equalling 400 and 1800 EURO respectively.						

### 5. Segments Layout

CNT - C 10 - Control total					
Function:					
To provide control total					
		EDIFACT	GS1	*	Description
C270 CONTROL		М	М		
6069 Control total ty qualifier	rpe code	Man3	M	*	<ul> <li>1 = Total value of the quantity segments at line level in a message</li> <li>2 = Number of line items in message</li> <li>7 = Total gross weight</li> <li>29 = Total net weight of consignment</li> <li>When using code value '7= Total gross weight' in this data element the total specified in data element 6066 is arrived at by adding the values in data element</li> <li>6314 of the MEA segment at LIN level when code value AAB is used in the same MEA segment.</li> <li>When using code value '29 = Total net weight of consignment' in this data element the total specified in data element.</li> <li>When using code value '29 = Total net weight of consignment' in this data element the total specified in data element 6066 is arrived at by adding the values sin data element 6314 of the MEA segment at LIN leve when code value AAA is used in the same MEA segment.</li> </ul>
6066 Control total va	alue	M n18	М		
6411 Measurement	unit code	C an3	0		
Segment Notes: This segment is used to	o provide messag	ge control te	otals.		
Example: CNT+2:157'					

Segment number: 98

UNT	- M 1 - Me	ssage trailer			
Functio	on:				
To end	and check the completen	ess of a message			
Notes:		cal to the value in	0062	in	the corresponding UNH segment.
1.000		EDIFACT			
0074	Number of segments in message	a M n10	м		The total number of segments in the message is detailed here.
0062	Message reference num	ber Man14	М		The message reference numbered detailed here should equal the one specified in the UNH segment.
0	ent Notes: egment is a mandatory UN	/EDIFACT segme	nt. It	mι	ist always be the last segment in the message.
Examo	ble:				

UNT+107+ME000001'

Segment number: 99

UNZ	- M	1 - Interchange trailer	

Function:

To end and check the completeness of an interchange.

Notes:

1. 0020, the value shall be identical to the value in 0020 in the corresponding UNB segment.

		EDIFACT	GS1	*	Description
0036	Interchange control count	M n6	М		Number of messages or functional groups within an interchange.
0020	Interchange control reference	M an14	М		Identical to DE 0020 in UNB segment.

Segment Notes:

This segment is used to provide the trailer of an interchange.

DE 0036: If functional groups are used, this is the number of functional groups within the interchange. If functional groups are not used, this is the number of messages within the interchange.

UNZ+5+12345555'

#### 6. Examples

The following is an example of a simple Purchase Order Response, reference number ORSP12856, sent the 30th March 2002, responding to a Purchase Order of three line items placed the 25th March 2002. The Purchase Order has a reference number 652744. The buyer is identified by GLN 5412345000013 and the supplier is identified by GLN 4012345500004.

The Purchase Order Response is accepting without amendment the first line item and re-sends the line item for confirmation, is amending the second line item with a change in the PAC segment so all segments below LIN in the original order are re-transmitted, and is rejecting the third line item.

#### Purchase Order Response message:

UNH+ME000001+ORDRSP:D:01B:UN:EAN009'	Message header
BGM+231+ORSP12856+4'	Order response number ORSP12856, accepted with proposals for change
DTM+137:20020330:102'	Message date is 30th of March 2002
RFF+ON:652744'	Message is responding to order number 652744
DTM+171:20020325:102'	Order date is 25th of March 2002
NAD+BY+5412345000013::9'	Buyer is identified using GLN 5412345000013
RFF+VA:452282'	Buyer's VAT number is 452282
NAD+SU+4012345500004::9'	Supplier is identified using GLN 4012345500004
RFF+VA:87765432'	Supplier's VAT number is 87765432
LIN+1+5+3312345501102:SRV'	First product identified by GTIN 3312345501102 is accepted
LIN+2+3+3312345501003:SRV'	Second product identified by GTIN 3312345501003 is amended
PIA+1+ABC1234:SA'	Supplier's article number ABC1234 is provided as an additional identification
IMD+C++TU::9'	Product is a traded unit
QTY+21:48'	Ordered quantity is 48
DTM+2:20020910:102'	Date of order is 10th of September 2002
MOA+203:26400'	Value of ordered line is 26400
PRI+AAA:550:CT:AAA'	Net calculation price is 550
PAC+4+1+CS'	Product is packaged in a case
TAX+7+VAT+++:::17.5+S'	Product is subject to standard VAT rate of 17.5 %
MOA+124:4620'	Tax amount for product is 4620
TDT+20++30++31'	Main carriage transport for the product is a truck
LIN+3+7+3312345501096:SRV'	Third product identified by GTIN 3312345501096 is not accepted
UNS+S'	Message detail/summary separator

#### 6. Examples

CNT+2:3'

Count of the number of LIN segments in the message

UNT+25+ME000001'

Total number of segments in the message equals 25

Note:

The EDI interchange will include the UNB..UNZ segments and, if applicable, the UNG..UNE segments. (see Part I, section 5.7)