

The Global Language of Business

Panel I – Big Data, Master Data, Data Quality, Regulation and GDSN

GS1 Healthcare Conference Bangkok, Thailand

31 October 2018

Thank you to our exhibitors





uZhen

鎮醫材有限公司











Ĩt. ZEBRA

REA VERIFIER



Thank you to our sponsors







Moderator and Panelists







Catherine Koetz Industry Manager, Healthcare GS1 Australia

Sarah Lankshear Operations Manager Master Data & Analysis, Stryker South Pacific, Australia





Dr. Duangpun Kritchanchai, Associate Professor, Mahidol University, Thailand



stryker

Using the suite of GS1 Standards

for medical device identification, barcoding and data sharing

Sarah Lankshear Operations Manager Master Data and Analysis

strvker

We help caregivers perform their jobs more efficiently and enhance patient care

Our Company

Stryker is one of the world's leading medical technology companies and, together our customers, is driven to make healthcare better. We offer innovative products ϵ services in Orthopaedics, Medical and Surgical, and Neurotechnology and Spine tl help improve patient and hospital outcomes.

stryker

Depth and Specialisation

75+ years of innovation have led to a portfolio of more than 75,000 products.

Orthopaedics	_	Medical and surged	gical	Neurotechnolog	y and spine
					P
Hips	Knees	Power Tools & Surgical Equipment	Computer Assisted Surgery	Craniomaxillofacia l	Interventional Spine
	N.				660
Robotic-Arm Assisted	Trauma & Extremities	Minimally Invasive Surgical Solutions	Infrastructure & Integration	Neurosurgical, Spine & ENT	Neurovascular
technology	Nr.	Patient Care, Patient Handling & EMS	Reprocessing &	Spinal Implants	
Foot & Ankle	Sports Medicine	Equipment	Remanufacturing	and Biologics	

Note: Not all products and services are available in all global

stryker

Our Mission

Together with our customers, we are driven to make healthcare better. **Our Values**

Integrity We do what's right **Accountability** We do what we say **People** We grow talent



Global Recognition



World's Best Workplaces 2017

First time on the list. ranked #10 our of 25 companies

glassdoor

HIGHEST RATED **Employees' Choice**

Glassdoor Highest Rated CEOs **Employees' Choice** Award Recipient for the third year in a row



For Women

2018 Best Workplaces Women

Recipient for the first time, ranked #30 out of 100 companies



Admired Companies World's Most Admired Companies in Medical Products & Equipment Recipient for the 17th consecutive vear, #5 in Medical Products and Equipment Industry in 2018

FORTUNE World's Most



Linked

- - 2017 + -

FORTUNE 100 Best

100 Best Companies to Work For in U.S. Recipient for the eighth consecutive year, ranked #16 in 2018

TOP COMPANIES LinkedIn **Top Companies 2017** Ranked #23 in 2017

FORTUNE 2017

FORTUNE 500 Largest U.S.-Based Companies Joined the list in 2003 as #493, moved to #252 in 2017



PEOPLE **Companies that** Care

First-of-its-kind list. ranked #45 in 2017

Great Best Workplaces" Place for Giving Back To Work. 2018 USA

2018 Best Workplaces **Giving Back**

Second time on the list, ranked #22 out of 50 companies



Local Recognition

stryker

Proud to be one of Australia's Best Places to Work

again in 2018





- **Certified to CSIA standards**
- Finalist in 4 categories for the 2017 Australian Service Excellent Awards

★ 2014 ★ 2015 ★ 2016 ★ 2017 ★

*s*tryker

Connectivity in Hospitals requires accurate, meaningful data



stryker

- Tenders are the impetus for change
- Using data personally key to success
- Data needs rules

.

•

- Data Dictionary has those rules
- Exceptions cause pain Operationally Financially Ability to report & analyse

Success Factors

- Set up efficient data loading to focus on value add
- Ensure data can easily be pulled out again
 Integrity checking
 Reporting
- Data Teams know where all the information is - don't waste that IP

• K.P.Is difficult for a Master Data Team, find where else they add value and measure that!



Master Data Rewards

• EDI

 $\rightarrow \rightarrow$

- NPC Data Quality Scores
- ERP Implementation
- Healthcare Providers benefit




Standards as the base for improved Quality of Care

Eric H Eddes, MD PhD Director DICA GastroIntestinal Surgeon Deventer Ziekenhuis GS1 Clinical Advisory Committee

 $\supset |\bigcirc \land$ make care count

GS1 Safer, more efficient care starts with a simple scan



Challenges in Healthcare

Dutch Institute for Clinical Auditing

- Aging population
- Multi (co-)morbidity
- New technologies

- Accessible
- Affordable
- Sustainable






Challenges in Healthcare

Dutch Institute for Clinical Auditing

- Valid Information
- Management Information
 - Quality
 - Safety
 - Finance
 - Patient (customer) satisfaction





QUALITY, IT'S ABOUT YOU

$| \bigcirc \land$ make care count

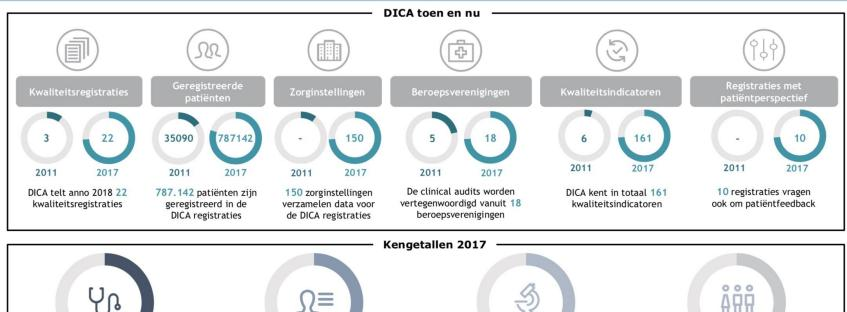
Setting Standards

Dutch Institute for Clinical Auditing

- Robust methodology
 - Correction
 - Site checks
- Nationwide ICT platform
 - Agreements
 - Exchange, eg EMR
 - Quality data, PROM's, financial data
- Professional Boards
- Nationwide coverage



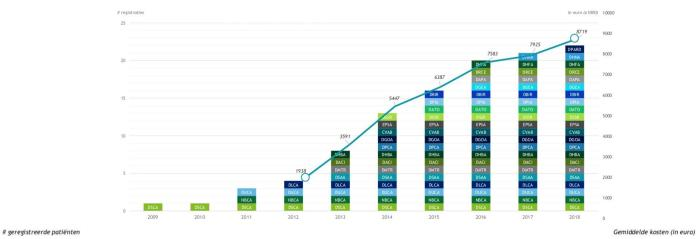
development



 12 arts-onderzoekers promoveren op de DICA registraties, dit draagt bij aan wetenschappelijke draagvlak
 10 registraties vragen een PROM uit, 6 registraties vragen ook een PREM vragenlijst uit, dit levert meer inzichten vanuit patiëntperspectief op
 Aantal aanvragen voor onderzoek met DICAgegevens steeg met 48% ten opzichte van 2016, dit toont de waarde van DICA-data voor onderzoek aan
 2.643 2yrgprofessionals hebben een signore account, en benutten datainzichten in hun werk

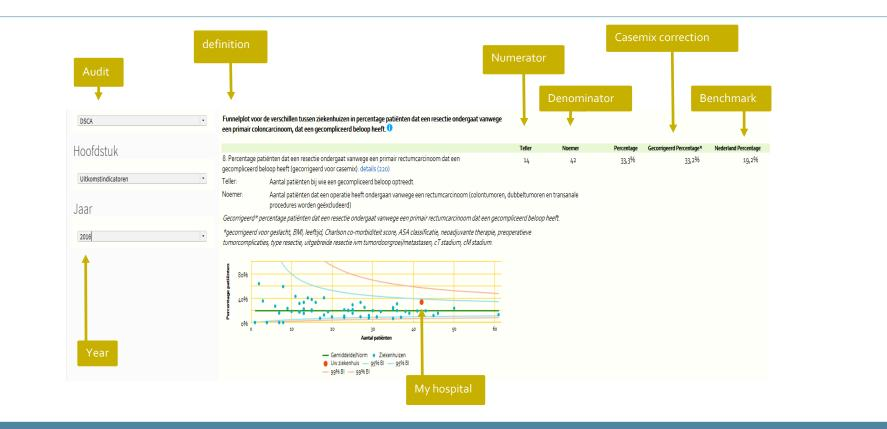
QUALITY, IT'S ABOUT YOU

$| \bigcirc \land$ make care count



- 72%

my DICA Internal use through dashboard

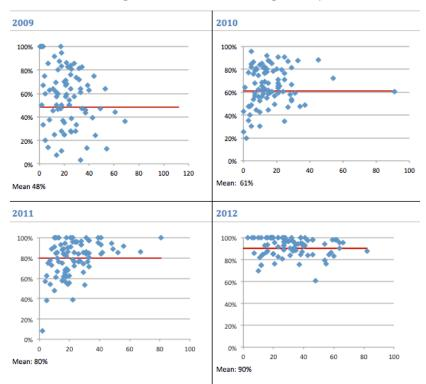


QUALITY, IT'S ABOUT YOU

\bigcirc MAKE CARE COUNT

Improved Outcome

Colorectal Cancer Surgery



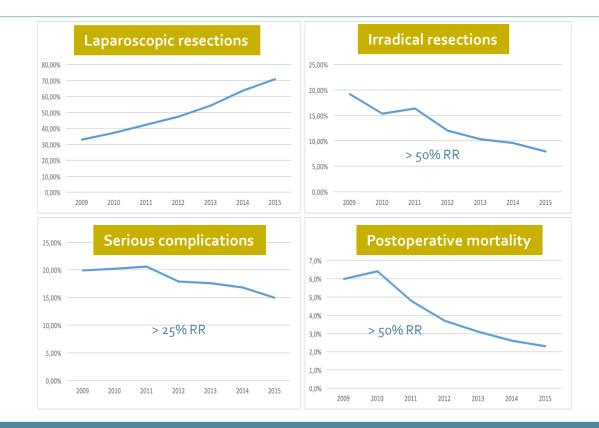
Percentage bekende CRM rectumcarcinoom gedurende jaren

QUALITY, IT'S ABOUT YOU

$|\bigcirc \land$ make care count

Improved Outcome

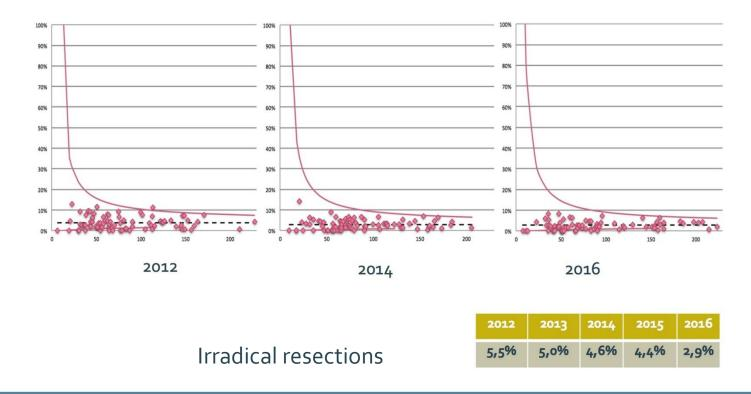
significant improvements



QUALITY, IT'S ABOUT YOU

$\supset |\bigcirc \land$ make care count

NBCA National Breast Cancer Audity

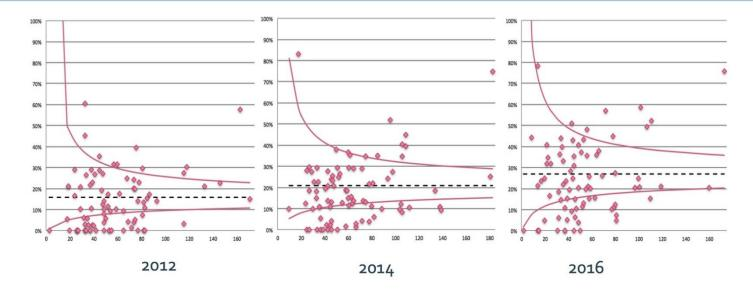


QUALITY, IT'S ABOUT YOU

$|\bigcirc \land$ make care count

NBCA National Breast Cancer Audit

QUALITY, IT'S ABOUT YOU



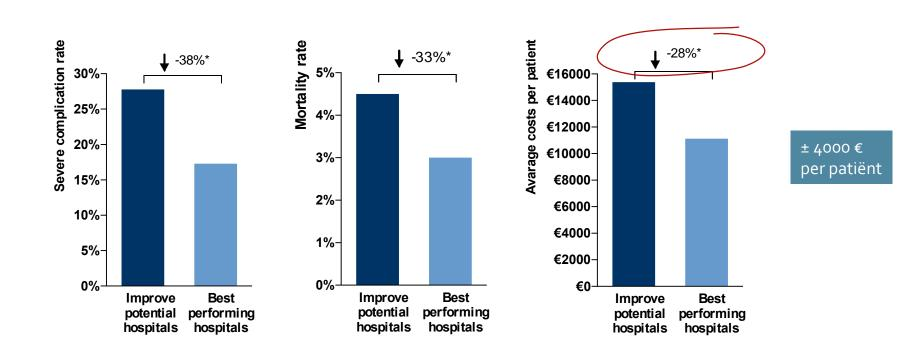
* NB. Sinds 2016 berekend voor <u>alle</u> tumorexcisies Immediate reconstructive surgery

2012	2013	2014	2015	2016
13%	16%	18%	23%	27%

 $| \bigcirc \land$ make care count

Dutch Value Based Healthcare Study

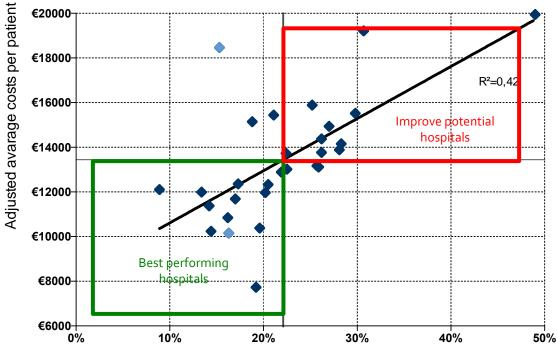
dutch colorectal audit, 29 hospitals



MAKE CARE COUNT

Dutch Colorectal Audit

improving potential



Adjusted severe complication rate

QUALITY, IT'S ABOUT YOU

 \bigcirc MAKE CARE COUNT

(inter)national cost savings

- 20 million euro colorectal cancer
- Equivalent potential in other patient groups
- National potential in savings 10 20 %



 $\square \square \land$ make care count

"next step"

- Shared decision making
- Decision Support
- Real Life Data
- Targeted therapy
- International comparisons
- Reducing registration load



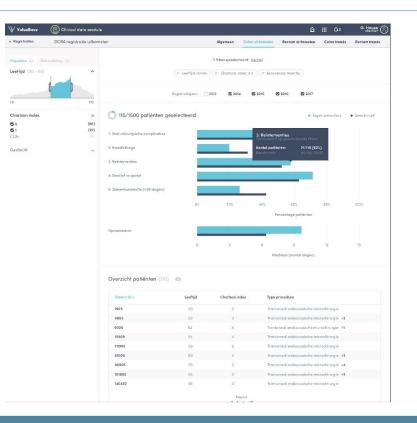
 $| \bigcirc \land$ make care count

shared decision making

•	Clinical date	module					۵	₩ ¢²	G. House doctor
Registraties DC	RA registratie	e uitkomste	in .		Algemeen	Colon uitkomsten	Rectum uitkomsten	Colon trends	Rectum trends
Populatie (2) Behandelin	g (1)			-	filters geselectee	rd <u>herstel</u>			
Afstand tot de anus		^	(× 1e	eftijd: 50-65	× Charlson inde	x 0-1 × lleaco	ecaal resectie		
() 0 - 5 cm									
🗍 6 - 10 cm									
□ 11 - 20 cm			Registro	tiejaar: D 201	3 🛛 2014	2015	2016 2017		
Anders			Registre		5 0 2014	0 2015	3 2016 G 2017		
Type procedure		^	115/1500 patiënten geselect	erd			• Fic	en ziekenhuis	Benchmark
Ileocoecaal resectie		(115)	Selection and a selection of the selecti						-
(Uitgebreide) Hemicolecto	mie rechts	(4)							
Transversectomie			1. Niet-chirurgische complicaties						
() (Uitgebreide) Hemicolecto	mie links								
 (Laag) anterior-resectie/ sigmoidresectie 		(8)	2. Naadlekkage						
 Subtotale colectomie (coer rectum) 	cum tot		3. Reinterventies						
🗇 Abdomino-perineale resec	tie (APR)								
 Proctocolectomie (coecum rectum) 	tot en met		4. Electief vs spoed						
 Lokale excisie 					1				
🗋 Lokale excisie colon			6. Ziekenhuissterfte (<90 dagen)						
Lokale excisie + TME									
Lokale excisie + APR				0%	20%	40%	60%	80%	100%
 Resectie gelijk aan proced tumor 	ure eerste					P	ercentage patiënten		
🗋 Wigresectie									
Sigmoïd resectie	- #107.020		Opnameduur						
Partiele Mesorectale Excis			a france and a second						
🗍 Totale Mesorectale Excisie	(TME)						-		
 Transanale lokale excisie Overig 				0	3	6	9	12	15
Benadering		~				Me	diaan (aantal dagen)		
🗇 Transabdominaal open									
O Transabdominaal scopisch			0						
 Transanaal endoscopische microchirurgie (TEM) 		(6)	Overzicht patiënten (115) 🔌						
🗋 Transanaal open lokale ex	cisie								
 Transanaal minimaal invas excisie (lokale excisie volge Transanaal en transabdon endoscopisch TME (TaTME) 	ens TAMIS) ningal								Exporteer 🛓
TME)									

 $\square \square \square \land$ make care count

sharing experience to improve



 $\square \square \square \land$ make care count

Dutch Breast Implant Registry

clinical audit & tracebility







 $\square \square \square \square \square$ make care count

Dutch Melanoma Treatment Registry

clinical audit & new drugs

- Introduction new drugs
- Accelerated availability
- Professionals- Pharma Health Authorities
- Expansion

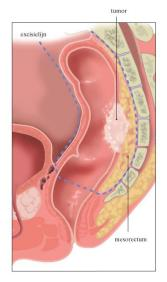
	-	Rapportage	*	Jaar	~	Ziekenhuis		
OMTR	~	Prospectieve Patiënt-Episode 1	~	2014	~			
Basisrapportag	e							
≣~ 1/	/1	< < >>						
D١	/ 7	FR				\square		\sum
DUTCH MEL	ANOMA					DUTCH	UTE	/
TREATMENT	REGIS	TRY				AUDITI	LINICAL NG	
Ziekenhuis: Periode:		2014						
Rapport datum:		11-5-2015						
Registratie:								
	tratie - Pa	DMTR			Pros	pectieve Patiënt-Ep	bisode 1	_
Uitgebreide regist	tratie - Pa				Pros	Uw	ziekenhuis	Nederland
Ultgebreide regist Geslacht	tratie - Pa				Pros	Uw N	ziekenhuis %	%
Jitgebreide regist Geslacht Man	tratie - Pa				Pros		ziekenhuis % 66.7%	% 54.7%
Uitgebreide regist Geslacht Man Vrouw	tratle - Pa				Pros	Uw N	ziekenhuis %	%
Jitgebreide regist Geslacht Man Vrouw	tratio - Pa				Pros	Uw N 4 2 0	ziekenhuis % 66.7% 33.3%	% 54.7% 43.2%
Ultgebreide regist Geslacht Man Vrouw Niet ingevuld Leeftijd					Pros	Uw N 4 2 0	ziekenhuis % 66.7% 33.3% 0.0% ziekenhuis	% 54.7% 43.2% 2.2% Nederland
Ultgebreide regist Geslacht Man Vrouw Niet ingevuld Leeftijd					Pros	Uw N 4 2 0	ziekenhuis % 66.7% 33.3% 0.0%	% 54.7% 43.2% 2.2%
Jtigebrolde regist Geslacht Man Vrouw Vrouw Vrouw Vrouw Leeftijd Gemiddelde leeft					Pros	Uw N 4 0 Uw Uw	ziekenhuis % 66.7% 33.3% 0.0% ziekenhuis 57 ziekenhuis	% 54.7% 43.2% 2.2% Nederland 62 Nederland
Jitgebrolde regist Geslacht Vrauw Vrouw Niet ingevuld Leeftijd Gemiddelde leeft	ijd*	tiëntgegevons			Pros	Uw N 4 2 0 Uw Uw N	zlekenhuis % 66.7% 33.3% 0.0% zlekenhuis 57 ziekenhuis %	% 54,7% 43,2% 2,2% Nederland 62 Nederland %
Jitgebrolde regist Geslacht Vrauw Vrouw Niet ingevuld Leeftijd Gemiddelde leeft	ijd*	tiëntgegevons			Pros	Uw N 4 0 Uw Uw	ziekenhuis % 66.7% 33.3% 0.0% ziekenhuis 57 ziekenhuis	% 54.7% 43.2% 2.2% Nederland 62 Nederland
Jitgebreide regist Geslacht Man Wan ngevuld Niet ingevuld Gemiddelde leeft Leeftijd Niet ingevuld / for	ijd⁺ utieve wa	tiëntgegevons			Pros	Uw N 4 2 0 0 Uw Uw 0 0 Uw 0 0 0 0 0 0 0 0	ziekenhuis % 66,7% 33,3% 0,0% ziekenhuis 57 ziekenhuis % 0,0% ziekenhuis	% 54.7% 43.2% 2.2% Nederland 62 Nederland % 0.0%
Jilgebreide regist Geslacht Man Man Vieu Ingevuld Leeftijd Gemiddelde leeft Leeftijd Niet Ingevuld / for WHO performanc	ijd⁺ utieve wa	tiëntgegevons			Pros	Uw N 4 2 0 Uw Uw N 0 Uw N 0 0 Uw N	ziekenhuis % 66,7% 33,3% 0.0% ziekenhuis 57 ziekenhuis % 0.0% ziekenhuis %	% 54.7% 43.2% 2.2% Nederland 62 Nederland % 0.0%
Ultgobreide regist Geslacht Man Vrouw Niet ingevuld Leeftijd Gemiddelde leeft Leeftijd Niet ingevuld / for Niet operformanco o	ijd⁺ utieve wa	tiëntgegevons			Pros	Uw N 4 2 0 UW Uw 0 Uw 0 0 UW N 0 0 0 0 0 0 0 0 0 0 0 0 0 0 0 0 0 0	ziekenhuis % 66,7% 33.3% ziekenhuis 57 ziekenhuis % 0.0% ziekenhuis % 33.3%	% 54.7% 43.2% 2.2% Nederland 62 Nederland % 0.0% Nederland % 51.1%
Jitgobeide regist Geslacht Man Vrouw Niet ingevuld Leeftijd Gemiddeide leeft Leeftijd Niet ingevuld / fo Niet orgevuld / fo WHO performanc 0 2 3	ijd⁺ utieve wa	tiëntgegevons			Pros	Uw N 4 2 0 Uw Uw N 0 Uw N 0 0 Uw N	ziekenhuis % 66,7% 33,3% 0.0% ziekenhuis 57 ziekenhuis % 0.0% ziekenhuis %	% 54.7% 43.2% 2.2% Nederland 62 Nederland % 0.0%

 $\Box = C \land MAKE CARE COUNT$

International comparisons; radiotherapy in rectal carcinoma







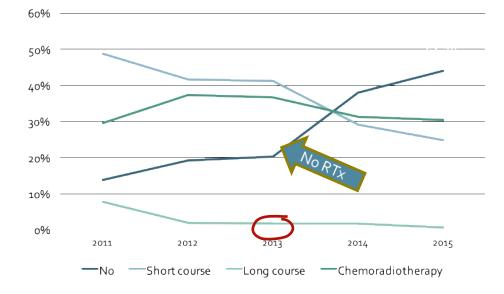
 $\square \square \square \land$ make care count

International comparisons radiotherapy

Eur J Surg Oncol. (013 Sp);39(9):1000-6. doi: 10.1016/j.ejso.2013.06.010. Epub 2013 Jun 28.

Evaluating national practice of preoperative radiotherapy for rectal cancer based on clinical auditing.

van Leersum NJ¹, Snijders HS, Wouters MW, Henneman D, Marijnen CA, Rutten HR, Tollenaar RA, Tanis PJ; Dutch Surgical Colorectal Cancer Audit Group.





 $\square \square \square \square \square$ make care count

reduction of registration load



- Data interoperability
- Connection EMR
- Alignment datasets
- Interchangeable
- Systems, procedures; scalable

OOM MAKE CARE COUNT

reduction of registration load



- Data interoperability
- Connection EMR
- Alignment datasets
- Interchangeable
- Systems, procedures;
 scalable

MAKE CARE COUNT

STANDARDS

World Economic Forum

MHWS & ZIN need to actively orchestrate a peoplecentered informatics system



Simplify capture of outcomes data



Continue development of personal health environments



Implement distributed data access models where possible



Support development of informatics capabilities across all healthcare stakeholders



Influence policy to access multiple data sets and identify unique patients

O(C) make care count

GS1 Standardisation, necessary base for improved quality and safety



 $\supset |\bigcirc \land$ make care count

Developing Thailand Healthcare Supply Chain: The Big Data Project

Assoc.Prof.Dr.Duangpun Kritchanchai Centre of Logistics Management and Healthcare Supply Chain (LogHealth) Mahidol University



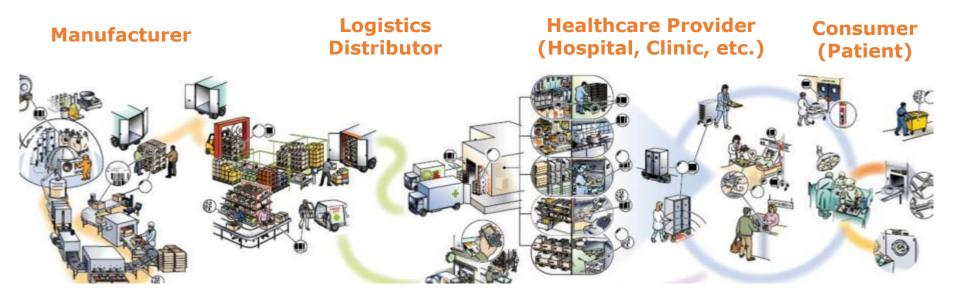
Copyright © 2018 Centre of Logistics Management and Healthcare Supply Chain (LogHealth) Mahidol University, 2018 All rights reserved.

LOGHEALTH, MAHIDOL UNIVERSITY





Our Inspiration: Material & Information Flows

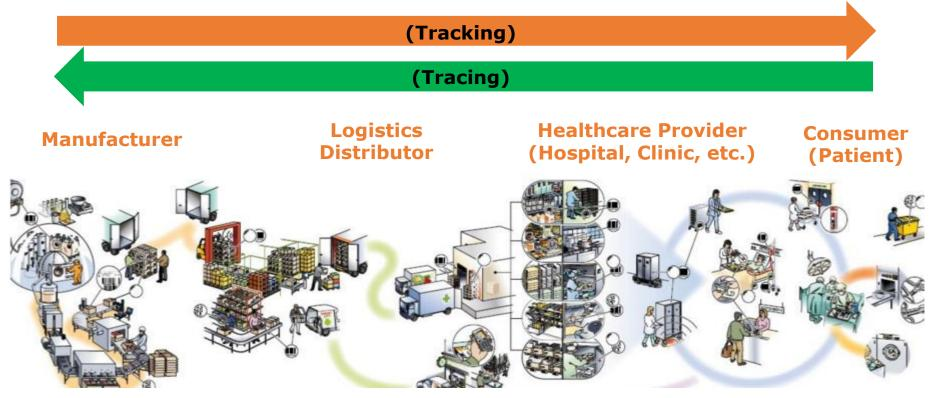


Material Flows



Information Flows

Traceability





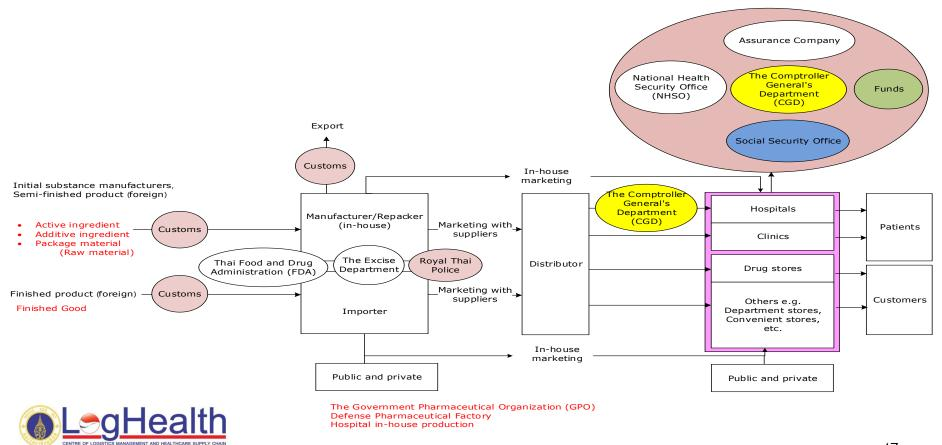
Instead of waiting for the policy ...



We start the journey by RESEARCH (FOR CHANGE)

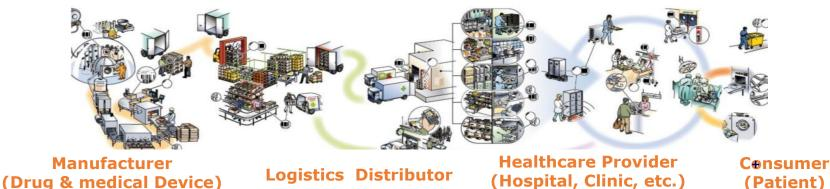


Healthcare Supply Chain Stakeholder



From Our Research , To Achieve Supply Chain ...

1. identify the uniqueness of drugs and medical materials to communicate through the supply chain



2. Develop a product catalogue to provide standard data which is useable to all players in the supply chain





Current Situation

Торіс	AS-IS	Problem	Impact
Standardized Code	• Too many Standard Code • Too many Standard Code • Too many Standard Code • Internal Code • Seimbursement • Agent Code • Seimbursement • Seimbursement • Seimbursement • Distributor Code • Internal Code • X Digits	• No mean to communicate	 Unable to refer to the same entity No traceability
Standardized Data Exchange	• Fragmented Database • fragmented Database	 No synchronized integrated data High Operating Cost 	 No quick response No traceability
	Communicate		




WE NEED A ROADMAP



What we are working on ...

1) Product Catalogue



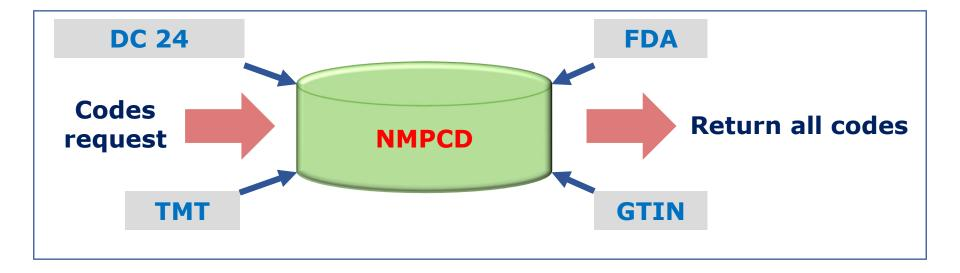
- Drug 25,000 items
- Codes mapping

No one wants to give up their own codes.

FDA code	GTIN	
DC 24 (MOPH)	ТМТ	

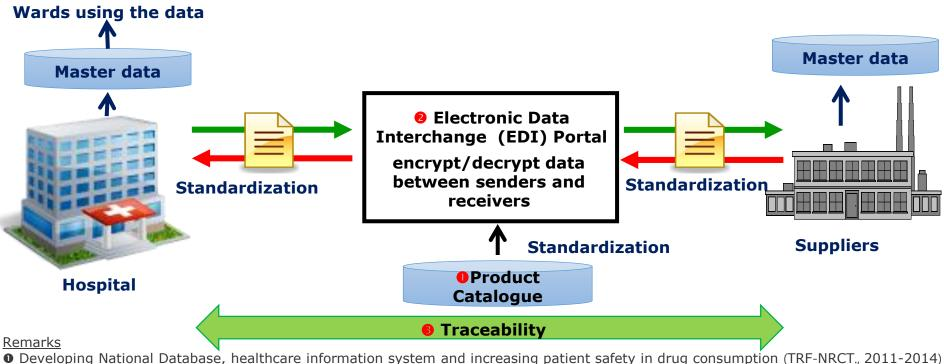


NMPCD (National Medicinal Product Catalogue Database)





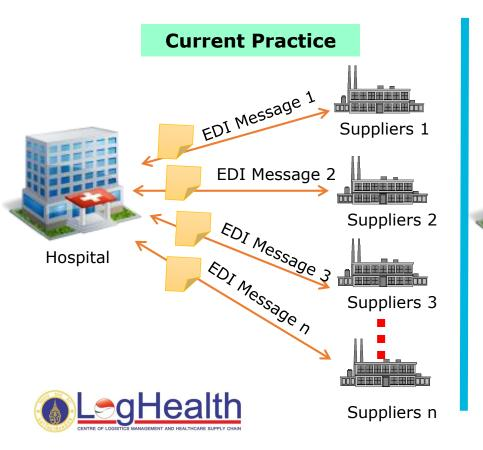
2) - MMIS (Material Management Information System)- EDI

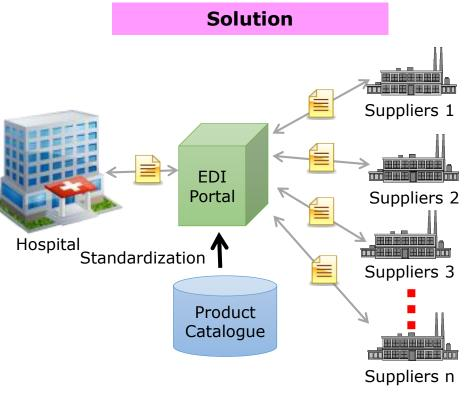


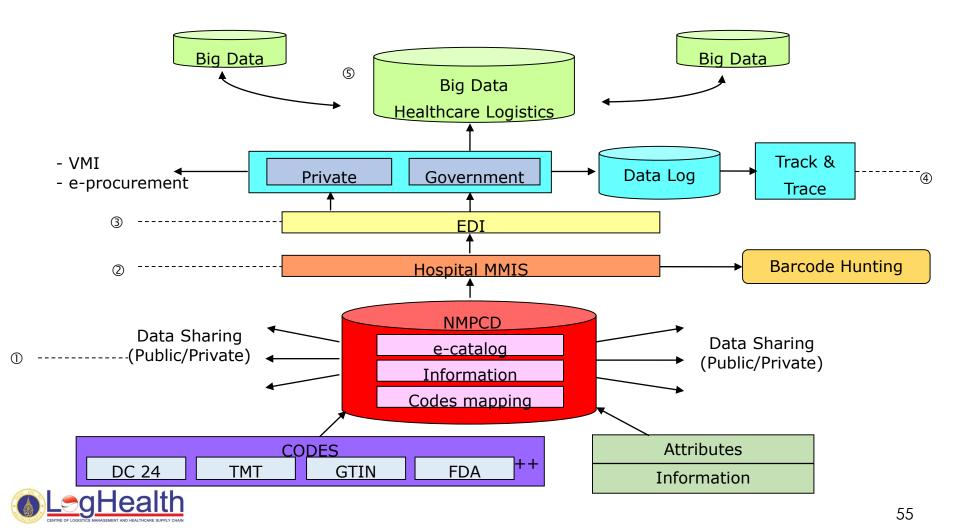
Developing National Database, healthcare information system and increasing patient safety in drug consumption (TRF-NRCT., 2
 Implementation of Electronic Data Interchange In Healthcare Supply Chain (TRF, 2013)

•A Drug Traceability for Enhancing Healthcare Logistics and Supply Chain Management in Thailand (TRF-NRCT., 2013)

EDI Solution Using Product Catalogue







GET PEOPLE INVOLVED

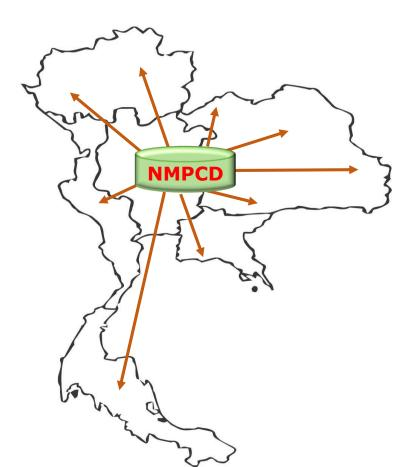
MOU (MOPH, Mahidol University, FDA, Pilot hospitals, NRCT)





28 November 2016

Action Plan 2018 - 2019



EDI


Track and Traceability

Big Data

Digital Healthcare Logistics



VDO: Supply Chain and Logistics management



Lesson Learned

- 8 years effort
- Think Big ... Start Small.
- Proof of concept
- Top down policy
- Be Patient and Brave





Thank you

duangpun.skr@mahidol.ac.th

Centre of Logistics Management and Healthcare Supply Chain (LogHealth), Mahidol University 25/25 Phuttamonthon Sai 4 Rd., Salaya, Phuttamonthon, Nakhon Prathom, 73170, Thailand Tel. (662) 441-4148 Fax. (662) 441-4149 Email: loghealthmahidol@gmail.com, <u>oploghealth@mahidol.ac.th</u> Website: www.loghealth.mahidol.ac.th

Discussion







Catherine Koetz Industry Manager, Healthcare GS1 Australia

Sarah Lankshear Operations Manager Master Data & Analysis, Stryker South Pacific, Australia





Dr. Duangpun Kritchanchai, Associate Professor, Mahidol University, Thailand



Contact details





